

EDCON-COMPONENTS



DISCRIPTION

FEATURES

Low Profile, Low RDC, High current Magnetically shielded structure that ensures the high density mounting configurations

Flat bottem structure ensures, reliable mounting

Provided in embossed carrier tape packaging for use with automatic mounting machines

OPTIONS

Tape & Reel is Standard (2000PCS) Bulk Packing Available for smaller quantites Tolerance: N=30% / M=20% / K=10% Standard Tol.= 30%

APPLICATIONS

DC-DC Converter DSC PDA Mobile Hand-Phone Step-down Converters Flash Memory

PHYSICAL CHARACTERISTICS

- Inductance tested at 100 KHz, 1,0 Vrms, 0 Adc at 4284A (HP) LCR meter or equivalent.
- Isat : DC current at which the inductance drops 10% (typ) from its value without current.
- Irms : Average current for 15°C temperature rise from 25°C ambient.
- Operating temperature range -55°C ~ +125°C.
- Ambient temperature range: -40°c ~ +75°C
- Storage temperature: (on tape &reel) -20°C to +40°C; 75% RH max.
- Electrical specifications at 25°C.

ELECTRICAL SPECIFICATIONS

Properties	Test conditions		Value	Unit	Tol.
Inductance		L	1,5	μH	look Order
Marking on item			1R5		
DC-resistance		DCR typ.	0,058	Ω	typ.
Test-Freq.			100KHZ, 1V	KHz	
Rated Current		Isat	2100	mA	typ.
Rated Current		Isat	1890	mA	max.
Saturation Current		Irms	1600	mA	typ.
Saturation Current		Irms	1440	mA	max.

Components must be informed before the stage of design-in. Evaluation checks for safety have to be performed on each electronic components used in electrical circuits that require high safety and reliability functions. Part No.: S67004-1R5 DRW: Chang CHKD Young MATL: Chu Chi DATE 18.03.2016 APPD: Pong FINISH Vienna Sheet 1 from 2	 This electronic component is meant to be used in general electronic equipment. Before the incorporation of this component into any equipment with higher and more reliable requirements such as aviation, aerospace, submarine, nuclear control, transportation, transportation signal, disaster prevention, medical, public information network, etc. or if there is a possibility of injuries or damages to the human body, Edcon 						SMT Shielded Power Inductor		
functions. Customer: DRW: CHKD Young MATL: Chu Chi DATE 18.03.2016						Part No.:	S67	7004-1R5	
							Customer:		
APPD: Pong FINISH Vienna Sheet 1 from 2	DRW:	Chang	CHKD	Young	MATL:	Chu Chi	DATE		18.03.2016
	APPD:	Pong			FINISH	Vienna	Sheet		1 from 2

www.edcon-components.com

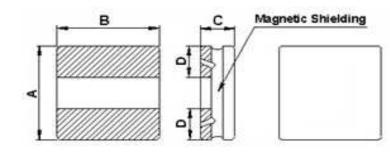
Copyright by S.Tiede

email: info@edcon-components.com



TECHNICAL INFORMATIONS

Dimensions (mm)



Α	4,0 ±0,2mm
В	4,0 ±0,2mm
С	1,2 max. mm
D	1,5 typ. mm

S

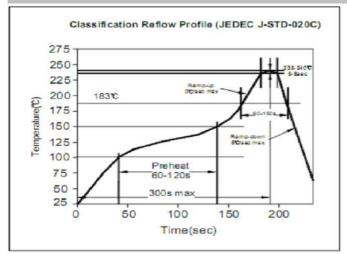
Ordering Information

Serie and Range

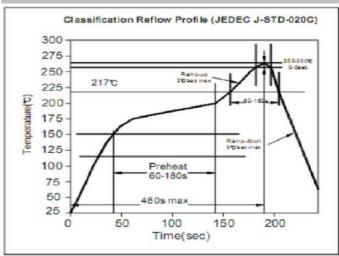
S67004-1R5

Tolerance	ROHS	Packing		
Ν	R	TR		
N = 30%	R = ROHS	BU = Bulk Ware		
M = 20%	N = Non ROHS	TR = Tape Reel		
K = 10%				

Soldering Profile for Lead Free Soldering 235-240°C



Soldering Profile for Lead Free Soldering 255-260°C



 This electronic component is meant to be used in general electronic equipment. Before the incorporation of this component into any equipment with higher and more reliable requirements such as aviation, aerospace, submarine, nuclear control, transportation, transportation signal, disaster prevention, medical, public information network, etc. or if there is a possibility of injuries or damages to the human body, Edcor 							ed Power Inductor
	-Components must be informed before the stage of design-in. Evaluation checks for safety have to be performed on each electronic components used in electrical circuits that require high safety and reliability					Part No.:	S67004-1R5
functions.					Customer:		
DRW:	Chang	CHKD	Young	MATL:	Chu Chi	DATE	18.03.2016
APPD:	Pong			FINISH	Vienna	Sheet	2 from 2

www.edcon-components.com

Copyright by S.Tiede

email: info@edcon-components.com