







#### **Features**

These Chokes are fitting with high-permeability toroid core (ferrite).

They are mainly used in devices equipped witrh switched-mode power supplies, and in filters designed to prevent both the spread of parasitic noise within the device, and the effects of line noise on the device itself.

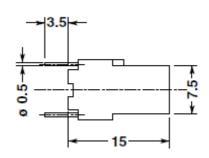
### **Technical Specification**

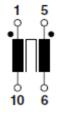
Technical Data:				
Rated Current:	referred to 250VAC 50/60Hz and 60°C ambient temperature			
Rated Inductance:	at +20°C and 10kHz, 0,1mA.			
Inductance tolerance:	.+ 50 -30%			
Inductance loss:	<10% at DC initial loading with IR			
Testing Voltage:	1500V -50Hz, 2 sec, winding to winding			
Climatic category:	DIN GKC ( -40°C to +125°C; humidity cat.C).			
DC resistance:	at +20°C			
Derating operating current:	at +120°C ambient temperature I=0			
Overtemperature of windings:	< 55°C			
Max. permissible temperature of windings:	115°C%			
Weight:	3gr.			

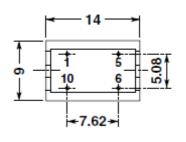
The case are of flame-retardent plastic material in accordance with UL 94V-0

The choke are tested in accordance with EN 138100; EN60938-1

## **Dimensions (vertical mounting)**







O Pins

Start of winding

Reverse Version

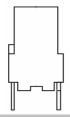
Rated current per winding	(A)	Rated inductance per winding ( mH)	DC resistance per winding ( typical) $m\Omega$
0,3	Ü	1,0	180

Potted Current			
<b>Compensated Chokes</b>			

Part No.: **F12054** 

Customer:

		0		—:			
DRW:	Jason	CHKD	Jules	MATL:	Wu	DATE	04.07.2009
APPD:	Join			FINISH	Shieh	Sheet	1 from 2



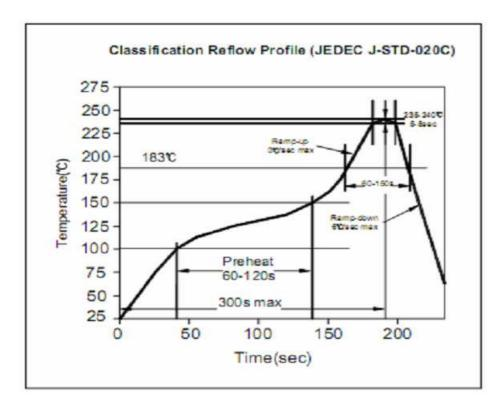






### **Soldering Profile**

### **Soldering Profile for Lead Soldering**



#### **Ordering Information**

Serie		Tolerance	ROHS	Packing		
	="					
F1205/		0	P	TV		

<b>O</b> = Tolerance	R= ROHS conform	TY= Tray Packing	
	N=NON ROHS	•	
	conform		

# Potted Current Compensated Chokes

Part No.: **F12054** 

Customer:

DRW:	Jason	CHKD	Jules	MATL:	Wu	DATE	04.07.2009
APPD:	Join			FINISH	Shieh	Sheet	2 from 2