



Features

These Chokes are fitting with high-permeability toroid core (ferrite).

They are mainly used in devices equipped witrh switched-mode power supplies, and in filters designed to prevent both the spread of parasitic noise within the device, and the effects of line noise on the device itself.

Technical Specification

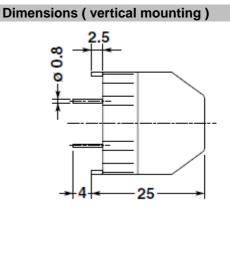
2

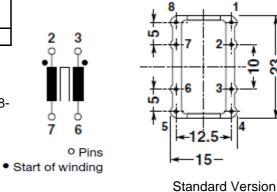
7

3

6

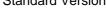
| Technical Data: | | | | | | |
|--|---|--|--|--|--|--|
| Rated Current: | referred to 250VAC 50/60Hz and 60°C ambient temperature | | | | | |
| Rated Inductance: | at +20°C and 10kHz, 0,1mA. | | | | | |
| Inductance tolerance: | .+ 50 -30% | | | | | |
| Inductance loss: | <10% at DC initial loading with IR | | | | | |
| Testing Voltage: | 1500V -50Hz, 2 sec, winding to winding | | | | | |
| Climatic category: | DIN GKC (-40°C to +125°C; humidity cat.C). | | | | | |
| DC resistance: | at +20°C | | | | | |
| Derating operating current: | at +120°C ambient temperature I=0 | | | | | |
| Overtemperature of windings: | < 55°C | | | | | |
| Max. permissible temperature of windings: | 115°C% | | | | | |
| Weight: | 10gr. | | | | | |





The case are of flame-retardent plastic material in accordance with UL 94V-0

The choke are tested in accordance with EN 138100; EN60938-1

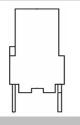


| Rated current per winding | (A) | Rated inductance per winding (mH) | DC resistance per winding (typical) mΩ |
|---------------------------|-----|---------------------------------------|--|
| 0,5 | | 27,0 | 900 |

| | | | | | | Potted Current Compensated Chokes | |
|---|-------|------|-------|--------|-------|--------------------------------------|------------|
| | | | | | | Part No.: | F12023 |
| | | | | | | Customer: | |
| DRW: | Jason | CHKD | Jules | MATL: | Wu | DATE | 04.07.2009 |
| APPD: | Join | | | FINISH | Shieh | Sheet | 1 from 2 |
| Copyright by EDCON-COMPONENTS H.Schmitt 20.6.2008 | | | | | | | |

www.edcon-components.com

email: info@edcon-components.com





Soldering Profile

Soldering Profile for Lead Soldering

