







#### **Features**

These Chokes are fitting with high-permeability toroid core (ferrite).

They are mainly used in devices equipped witrh switched-mode power supplies, and in filters designed to prevent both the spread of parasitic noise within the device, and the effects of line noise on the device itself.

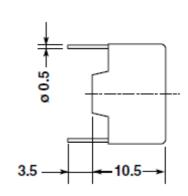
### **Technical Specification**

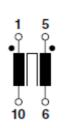
Technical Data:					
Rated Current:	referred to 250VAC 50/60Hz and 60°C ambient temperature				
Rated Inductance:	at +20°C and 10kHz, 0,1mA.				
Inductance tolerance:	.+ 50 -30%				
Inductance loss:	<10% at DC initial loading with IR				
Testing Voltage:	1500V -50Hz, 2 sec, winding to winding				
Climatic category:	DIN GKC ( -40°C to +125°C; humidity cat.C).				
DC resistance:	at +20°C				
Derating operating current:	at +120°C ambient temperature I=0				
Overtemperature of windings:	< 55°C				
Max. permissible temperature of windings:	115°C%				
Weight:	3gr.				

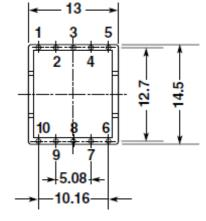
The case are of flame-retardent plastic material in accordance with UL 94V-0

The choke are tested in accordance with EN 138100; EN60938-1

## **Dimensions (horizontal mounting)**







	0	Pir	าร
<ul> <li>Start of v</li> </ul>	vin	dir	ıa

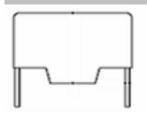
Rated current per winding	(A)	Rated inductance per winding ( mH)	DC resistance per winding ( typical) mΩ
0,5		1,0	100

Potted Current				
<b>Compensated Chokes</b>				
Part No :	E11005			

Fait No.. F11003

Customer:

		0		—:			
DRW:	Jason	CHKD	Jules	MATL:	Wu	DATE	04.07.2009
APPD:	Join			FINISH	Shieh	Sheet	1 from 2



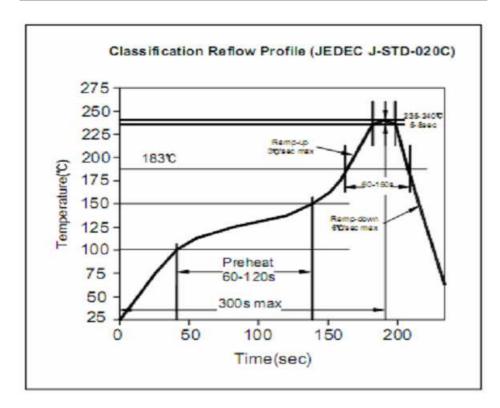






## **Soldering Profile**

## **Soldering Profile for Lead Soldering**



#### **Ordering Information**

Serie		Tolerance	ROHS	Packing		
	<u>.</u>					
F11005		0	R	TY		

<b>O</b> = Tolerance +50% ~ -30%	R= ROHS conform	TY= Tray Packing	
	N=NON ROHS	ū	
.0070 0070	conform		

# Potted Current Compensated Chokes

Part No.: **F11005** 

Customer:

DRW:	Jason	CHKD	Jules	MATL:	Wu	DATE	04.07.2009
APPD:	Join			FINISH	Shieh	Sheet	2 from 2