







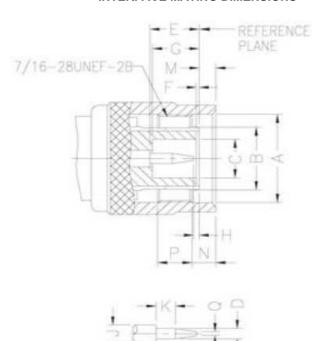
General

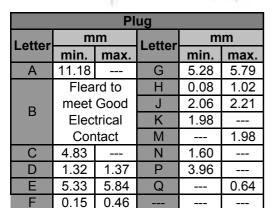
TNC connectors are designed with a Highly reliable threaded coupling to ensure additional protection against shocks and vibrations.

They are dimensionally and electrically similar to the BNC series, and are especially suitable for use in vibration exposed equipment such as commercial and military radio telecommunication systems, as well as avionic equipment which a highly durable coupling is needed.

TNC series is also widely use in medical equipment, computer and test instrumentation.

INTERFACE MATING DIMENSIONS





Note: I.D. to meet VSWR and contact resistance when mated with 1.32 / 1.37 mm Dia. Pin.

7/16-28UNEF-2A-\ - J-	REFERENCE PLANE
	- -к лДД
< m 0 0 2 m = 2223	3
S-H	
- G - R	
NOTE 1-	∑ -

	Jack								
Letter	mı	m	Letter	mm					
Letter	min.	max.	Letter	min.	max.				
Α	10.97	11.07	J	4.72	5.23				
В	9.60	9.70	K		0.15				
С	8.31	8.46	L	4.95					
D	8.10	8.15	М	2.06	2.21				
Е		4.72	N	8.79	9.04				
F	5.18	5.28	Р		6.50				
G	8.31	8.51	R	0.38	0.76				
Н	1.91	2.06	S	10.52					
I	4.78	5.28							

Adaptor TNC							
Part No.:	Part No.: T55T1087						
Customer	:						
Chui	DATE	01.09.2010					
Llui	Choot	1 from 2					

DRW:	Dong	CHKD	Chang	MATL:	Chui	DATE	01.09.2010
APPD:	Ping			FINISH	Hui	Sheet	1 from 3









Specifications

Electrical							
Impedance		50 Ω	75 Ω				
Frequency Range		0 - 10 GHz	0 - 1 GHz				
Working Voltage		500 VRMS max.	500 VRMS max.				
Dielectric Withstanding Voltage		1500 VRMS min.	1500 VRMS min.				
VSWR	Straight	1.3 max.	1.3 max.				
VOVK	Right Angle	1.5 max.	1.5 max.				
Contact Resistance	Center Contact	3 mΩ	3 mΩ				
Contact Resistance	Outer Contact	2 mΩ	2 mΩ				
Insulator Resistance		5000 MΩ min.	5000 MΩ min.				

Material							
Parts Name	Material	Finish					
Body, Metal Parts	Brass per QQ-B-626	Nickel 70 micro-inches					
Center Contacts	Male: Brass per QQ-B-626	Gold 3 micro-inches					
	Female: Phospor Bronze per QQ-C-750	Gold 3 micro-inches					
Insulators	Teflon, Delrin	None					
Crimp Ferrules	Annealed Brass	Nickel 70 micro-inches					
Clamp Gaskets	Silicone rubber	None					

Mechanical & Environmetal					
Engagement Force	2 in-lbs. max.				
Disengangement Force	2 in-lbs. max.				
Coupling Nut Retention	100 lbs. min.				
Coupling Proof Torque	15 in-lbs. min.				
Contact Retention	6 lbs. min.				
Durability (Mating)	500 cycles				
Temperature Range	-65°C ~ 165°C				
Vibration	MIL-STD-202 Method 204 Test Cond. B				
Salt Spray	MIL-STD-202 Method 101 Test Cond. B				
Thermal Shock	MIL-STD-202 Method 107 Test Cond. B				

Adaptor TNC								
Part No.:	T55T	1087						
Customer	•							
Chui	DATE	01 00 2010						

A CONTRACTOR OF THE CONTRACTOR								
APPD:	Ping				FINISH	Hui	Sheet	2 from 3
DRW:	Dong	CHKD	Chang		MATL:	Chui	DATE	01.09.2010

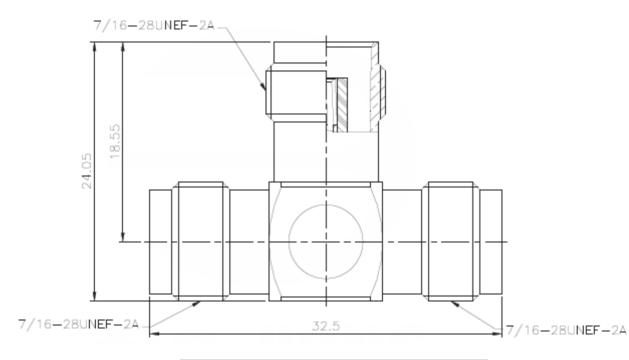








Technical Drawing



Odering Information

Serie	-	Cable Group	Impedance	No Function	RoHS	Packing
T55T1087	-	G4	50	XX	R	BU
	<u> </u>		I			<u>I</u>
EDCON-Serie	-	G4	50	XX	N	BU
		=	=		=	=
		Others	50 Ω		no RoHS	Bulk Ware
	•		75	1	conform	IV
			=		R	=
			75 Ω		=	Individual
				1	RoHS	Packing
					conform	

Adaptor TNC

Part No.: **T55T1087**

Customer:

DRW:	Dong	CHKD	Chang	MATL:	Chui	DATE	01.09.2010
APPD:	Ping			FINISH	Hui	Sheet	3 from 3