



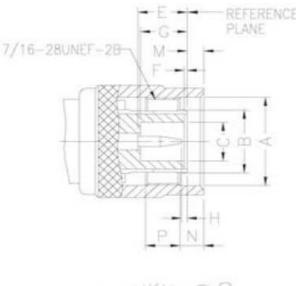
General

TNC connectors are designed with a Highly reliable threaded coupling to ensure additional protection against shocks and vibrations.

They are dimensionally and electrically similar to the BNC series, and are especially suitable for use in vibration exposed equipment such as commercial and military radio telecommunication systems, as well as avionic equipment which a highly durable coupling is needed.

TNC series is also widely use in medical equipment, computer and test instrumentation.

INTERFACE MATING DIMENSIONS

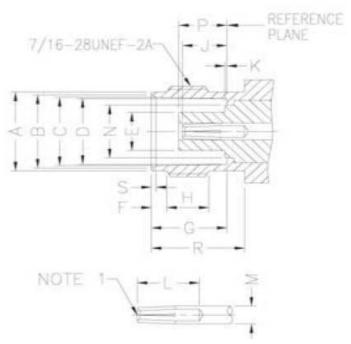




| Plug | | | | | | | | | |
|--------|-----------|--------|--------|------|------|--|--|--|--|
| Letter | m | m | Letter | mm | | | | | |
| Letter | min. | max. | Letter | min. | max. | | | | |
| Α | 11.18 | | G | 5.28 | 5.79 | | | | |
| | Flea | rd to | Η | 0.08 | 1.02 | | | | |
| В | meet | Good | J | 2.06 | 2.21 | | | | |
| Б | Elec | trical | K | 1.98 | | | | | |
| | Cor | ntact | М | | 1.98 | | | | |
| С | 4.83 | | Ν | 1.60 | | | | | |
| D | 1.32 | 1.37 | Р | 3.96 | | | | | |
| E | 5.33 5.84 | | Q | | 0.64 | | | | |
| F | 0.15 | 0.46 | | | | | | | |

Note: I.D. to meet VSWR and contact resistance when mated with 1.32 / 1.37 mm Dia. Pin.

CHKD



| Jack | | | | | | | | | |
|--------|-------|-------|--------|-------|------|--|--|--|--|
| Letter | m | m | Letter | mm | | | | | |
| Letter | min. | max. | Letter | min. | max. | | | | |
| Α | 10.97 | 11.07 | J | 4.72 | 5.23 | | | | |
| В | 9.60 | 9.70 | K | | 0.15 | | | | |
| С | 8.31 | 8.46 | L | 4.95 | | | | | |
| D | 8.10 | 8.15 | М | 2.06 | 2.21 | | | | |
| Е | | 4.72 | Ν | 8.79 | 9.04 | | | | |
| F | 5.18 | 5.28 | Р | | 6.50 | | | | |
| G | 8.31 | 8.51 | R | 0.38 | 0.76 | | | | |
| Н | 1.91 | 2.06 | S | 10.52 | | | | | |
| Ι | 4.78 | 5.28 | | | | | | | |

| | Adaptor TNC | | | | | |
|--------|---------------------------|-------|------------|--|--|--|
| | Part No.: T55T1026 | | | | | |
| | Customer: | | | | | |
| MATL: | Chui | DATE | 31.08.2010 | | | |
| FINISH | Hui | Sheet | 1 from 3 | | | |

www.edcon-components.com

Dong

Ping

DRW:

APPD:

Copyright by EDCON-COMPONENTS

Chang





Specifications

| Electrical | | | | | | | |
|-----------------------|----------------|----------------|----------------|--|--|--|--|
| Impedance | | 50 Ω | 75 Ω | | | | |
| Frequency Range | | 0 - 10 GHz | 0 - 1 GHz | | | | |
| Working Voltage | | 500 VRMS max. | 500 VRMS max. | | | | |
| Dielectric Withstandi | ng Voltage | 1500 VRMS min. | 1500 VRMS min. | | | | |
| VSWR | Straight | 1.3 max. | 1.3 max. | | | | |
| VOVIN | Right Angle | 1.5 max. | 1.5 max. | | | | |
| Contact Resistance | Center Contact | 3 mΩ | 3 mΩ | | | | |
| | Outer Contact | 2 mΩ | 2 mΩ | | | | |
| Insulator Resistance | | 5000 MΩ min. | 5000 MΩ min. | | | | |

| Material | | | | | | | | |
|-------------------|--------------------------|------------------------|--|--|--|--|--|--|
| Parts Name | Material | Finish | | | | | | |
| Body, Metal Parts | Brass per QQ-B-626 | Nickel 70 micro-inches | | | | | | |
| Center Contacts | Male: Brass per QQ-B-626 | Gold 3 micro-inches | | | | | | |
| | Female: Phospor Bronze | Gold 3 micro-inches | | | | | | |
| | per QQ-C-750 | | | | | | | |
| Insulators | Teflon, Delrin | None | | | | | | |
| Crimp Ferrules | Annealed Brass | Nickel 70 micro-inches | | | | | | |
| Clamp Gaskets | Silicone rubber | None | | | | | | |

| Mechanical & Environmetal | | | | | | |
|---------------------------|-------------------------------------|--|--|--|--|--|
| Engagement Force | 2 in-lbs. max. | | | | | |
| Disengangement Force | 2 in-lbs. max. | | | | | |
| Coupling Nut Retention | 100 lbs. min. | | | | | |
| Coupling Proof Torque | 15 in-lbs. min. | | | | | |
| Contact Retention | 6 lbs. min. | | | | | |
| Durability (Mating) | 500 cycles | | | | | |
| Temperature Range | -65°C ~ 165°C | | | | | |
| Vibration | MIL-STD-202 Method 204 Test Cond. B | | | | | |
| Salt Spray | MIL-STD-202 Method 101 Test Cond. B | | | | | |
| Thermal Shock | MIL-STD-202 Method 107 Test Cond. B | | | | | |

| | | | | | Adaptor TNC | | |
|-------|------|------|-------|--------|---------------------------|-------|------------|
| | | | | | Part No.: T55T1026 | | |
| | | | | | Customer: | | |
| DRW: | Dong | CHKD | Chang | MATL: | Chui | DATE | 31.08.2010 |
| APPD: | Ping | | | FINISH | Hui | Sheet | 2 from 3 |

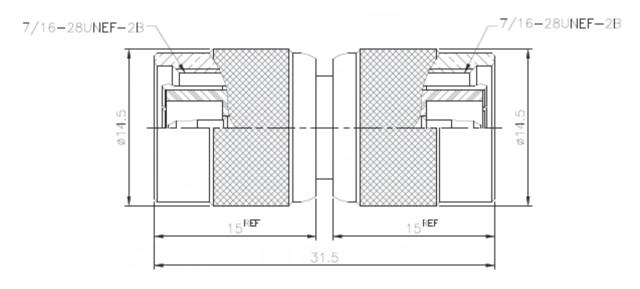
www.edcon-components.com

Copyright by EDCON-COMPONENTS





Technical Drawing



Odering Information

| Serie | - | Cable Group | Impedance | No Function | RoHS | Packing |
|-------------|---|-------------|-----------|-------------|---------|------------|
| T55T1026 | _ | G4 | 50 | xx | R | BU |
| | | | | | | |
| EDCON-Serie | - | G4 | 50 | XX | Ν | BU |
| | - | = | = | | = | = |
| | | Others | 50 Ω | | no RoHS | Bulk Ware |
| | | | 75 | | conform | IV |
| | | | = | | R | = |
| | | | 75 Ω | | = | Individual |
| | | | | - | RoHS | Packing |
| | | | | | conform | |

| | | | | | | Adaptor TNC | | | | | |
|-------|------|------|-------|--|--------|---------------------------|-------|------------|--|--|--|
| | | | | | | Part No.: T55T1026 | | | | | |
| | | | | | | Custome | r: | | | | |
| DRW: | Dong | CHKD | Chang | | MATL: | Chui | DATE | 31.08.2010 | | | |
| APPD: | Ping | | | | FINISH | Hui | Sheet | 3 from 3 | | | |
| | | | | | | | | | | | |

Copyright by EDCON-COMPONENTS