EDCON-COMPONENTS





Technical Discription of cable assembly

	Round cable assembly					
	one side connector					
Х	X both side connector					
-	Connector on left side Item-No.					
	Connector on right side Item-No.					

Cover left side	
Cover right side	
Screw from cover left side	
Screw from cover right side	

Cable Type:
Color of Cable:
Wire of cable:
Length of cable (total length)
Wire connecting with connector
Connecting Diagramm

Molded type	
Molded type	
No	
No	

USB-A Type Micro -USB-Type

Round cable with Shield	
Black	
AWG28	
1000mm	

C	Micro USB(Bla	ck) Type-B Plug(Sol Plating : Contact	der) -Gold Flach;Shell-SUS.			
Ľ	Mold	Plantic PVC 50P; Color=Black				
B	USB(Black) Type-A Physis Pa Plating : Contact-		art Module. -Coid Flash;Shell-Nickel			
D	Mold Plastic PVC 50P; Color-Black					EDCON-Part-No.
	Round Cable UL2725 1P\$28+2C\$28+AL+B(64/0.10TA) OB=4.0mm_Color=Black					
NO	10. PART NO/TITLE MATERIAL/DESCRIPTION					TA20005
Customer-No.		Drawing from	Checked from Customer	Checked from factory	Checked from Staff	Page
	150681	25.06.2012				1 from 3

www.edcon-components.com

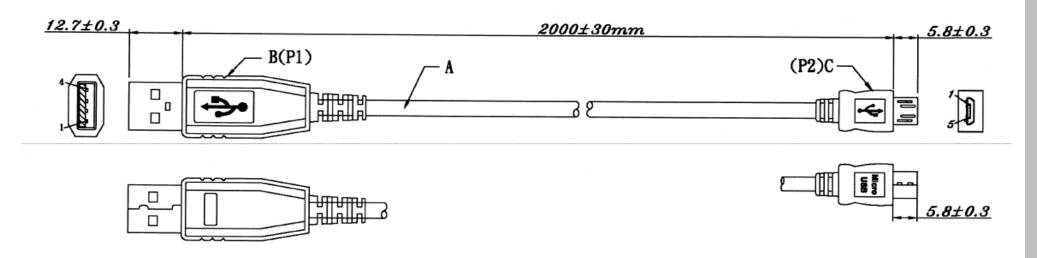
email: info@edcon-components.com







Technical Discription of cable assembly



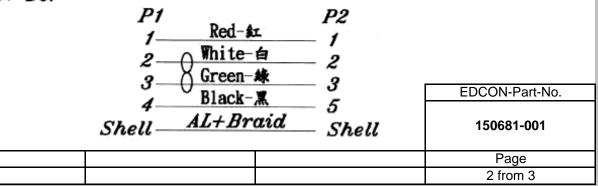
Note:Test Conditions:

Insulator Resistance: 10M ohm Min/300V DC. Contact Resistance: 2m ohm Max. Open Short-Pass.

Drawing from

25.06.2012

Figure: Pin Define



www.edcon-components.com

Customer-No.

150681

Copyright by EDCON-COMPONENTS

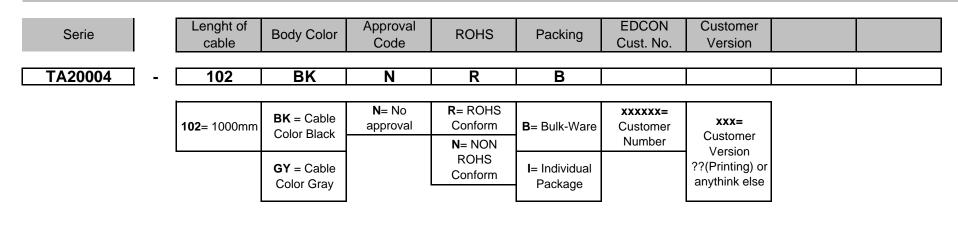
email: info@edcon-components.com





Ordering Informations

EDCON-COMPONENTS



					EDCON-Part-No.
					TA20005
Customer-No.	Drawing from	Checked from Customer	Checked from factory	Checked from Staff	Page
150681	25.06.2012	?????			3 from 3
www.edcon-components.com email: inf				nfo@edcon-components.com	

Copyright by EDCON-COMPONENTS