







## DATA SHEET

# 100Watt High Power LED Standard Voltage

**Serie: M15019** 

Wavelength **3300= 3300K** 

Brightness **5980= 5980lm** 

Color: WW= Warm White

100Watt High Power LED Standard Voltage

Serie No.: **M15019** 

DRW:	Jason	CHKD	Wilson	MATL:	Wilson	TOLERANCE	Mason	DATE	20.01.2011
APPD:	Schumi			FINISH	Jamy		Shee	t No.	1 from 14









#### **Technical Dimensions**



- All Dimensions are in mm.
- 2. Lead Spacing in measuremend whre the lead emerge from the package
- 3. Prodruded resin under flange is 1,5mm max.
- 4. Tolerance are 0,3mm unless otherwise noted.
- 5. Specifications are subject to change without notice
- 6. Driving LED without heat sinking device is forbidden
- 7. Warps the degree 0,5mm
- B. Leds are not designed must to be driven in reverse bias.
- 9. Proper current derating must be observed to maintain junction temperature below the maximum
- 10. It is strongly recommended that the temperature of lead be not higher than 55%.

	56.0	<b>→</b>
	40.0	
40.0		
4		
		$\psi$ 2.5
2.	1.6 + 4.4	ψ 3.5

	Part No.:
1.2011	Cuetomor
om 14	Customer:

DRW:	Jason	CHKD	Wilson	MATL:	Wilson	TOLERANCE	Mason	DATE	20.01.2011
APPD:	Schumi			FINISH	Jamy		Shee	t No.	2 from 14

email: info@edcon-components.com

100Watt High Power LED

**Standard Voltage** 

M15019









Features Discription

Long operating life
Instant Light
Superior ESD defense
Low Voltage DC operated
Color bright satured
More energy efficient than incandescent and most halogen lamps

EDCON-COMPONENTS High Power LED is make of hi-eff AS/TS GalnN chips with precide package technique which makes excellent heat dissipation to reach the advantages of high lunious efficiency, low decay, and long endurance. Now we have these colors available RED, GREEN, BLU, YELLOW, WHITE.

#### **Typical Applications**

Decoration Lights
Beacon light
Bathrooms Light
Medical applications
Architectural detail lighting

100Watt High Power LED Standard Voltage

Part No.: **M15019** 

Customer:

Mason DRW: CHKD Wilson MATL: 20.01.2011 Jason Wilson **TOLERANCE** DATE APPD: FINISH Sheet No. Schumi 3 from 14 Jamy









## **Absolute Maximum Ratings**

Parameter	Symbol	Max. Rating	Unit
Continuous Forward Current	IF	2850	mA
Peak Forward Current *1	IFM	3000	mA
Electrostatic Discahrge (HBM)	ESD	4000	V
LED Juntion Temperature	Tj	135	${\mathfrak C}$
Operating Temperature	Topr	40 ~ +110	${\mathbb C}$
Storage Temperature	Tstg	40 ~ +120	${\mathfrak C}$

Manual Soldering Temperature 260℃ for 5seconds max . 2

#### TA=25℃

- \*1 Duty Ration = 00,1%, Pulse Width=10us.
- \*2 Iron soldering high temperature will not cause damage to the dice. But be aware of the high temperature will make the epoxy soften and the gold wire broken and even open. So before returning to the normal temperatures please avoid any serious pressure on the top of epoxy and lead.
- \*3. We suggest using PWM ( Pulse Width Modulation) for driving.
- \*4 It is recommended to use series as there are several 3pcs. If there are more than 5pcs, please use product with higher power.

#### **Electrical-Optical Characteristics**

Parameter	Symbol	Test Cond.	Min	Тур	Max.	Unit
View Angle of Half Power	2Ø1/2			120		deg.
Forward Voltage	VF			35	38	V
Color Rendering Index for 3300 K	CRI	IF=2800mA		90		
		II =2000IIIA				
Thermal Resistance Junction to Case	RØ J-C			0,8		C/W
Temperature Coefficient of Forward Voltage	∆ Vf/∆ T			2		mV/° C

TA=25℃

100Watt High Power LED **Standard Voltage** 

Part No.: M15019

Customer:

DRW: CHKD Wilson MATL: 20.01.2011 Jason Wilson **TOLERANCE** Mason DATE APPD: FINISH Sheet No. Schumi 4 from 14 Jamy









## **Electrical Optical Characteristics for Luminious Intensity**

<b>Emitting Color</b>	Symbol	Test Cond.	Min	Тур	Unit
Warm White 1				5850	
Warm White 2				6480	
Warm White 3				6850	
Warm White 4	VF	IF=2800mA		7250	lm
Warm White 5	V 1			4825	1111
Warm White 6				5345	
Warm White 7				5650	
Warm White 8				5980	

#### **Electrical-Optical Characteristics for Wavelength**

#### **Endurance Test**

Test Item	Reference Standard	Test Conditions	Result
Operating Life	MIL-STD-750:1026 MIL-STD-883:1005 JIS-C-7021: B-1	Connect with a power if=2800mA Ta=Under room temperature Trest Time = 1000hrs	0/22
High Temperature High Humidity Storage	MIL-STD-202:103B JIS-C-7021: B-11	Ta= +85℃ +/-5℃ RH=80% ~ 85% Test Time = 1000hrs	0/22
High Temperature Storage	MIL-STD-883:1008 JIS-C-7021: B-10	High Ta= +120℃ +/- 5℃ Test Time= 1000hrs	0/22
Low Temperature Storage	JIS-C-7021: B-12	Low Ta= 40℃ +/-5℃ Test Time= 1000hrs	0/22

#### Failure Criteria:

1. VF arise ≥10%

**2.** IV decline ≥30%

3. A failure is an LED that is open or shorted

Tolerance: 15% of EDCON- measuring equipments: EXELTRON 2001.2.S370 made by U.D.T:

TA=25℃

Part No.:
Customer:

DRW:	Jason	CHKD	Wilson	MATL:	Wilson	TOLERANCE	Mason	DATE	20.01.2011
APPD:	Schumi			FINISH	Jamy		Shee	t No.	5 from 14

email: info@edcon-components.com

100Watt High Power LED

**Standard Voltage** 

M15019





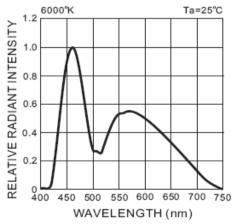




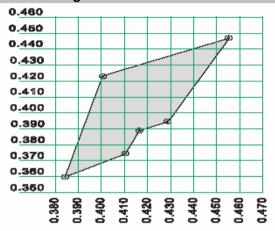
## **Color Range and Bin Selection**

CCT (°K)	Chromaticity Coordinates									
3300	х	0,402	0,454	0,429	0,416	0,410	0,383			
3300	У	0,423	0,446	0,394	0,389	0,374	0,360			
Tolerance			X +/-0,02 Y +/-0,02							

Color Temperature	Lens Color	Dice Source	Color (K)
Warm White 1			
Warm White 2			
Warm White 3			
Warm White 4	Yellow	GalnN/GaN	3300
Warm White 5	Diffused	Gairin/Gain	3300
Warm White 6			
Warm White 7			
Warm White 8			



#### **Cool White CIE Light Color Chart**



#### **Environmental Test**

Test Item	Reference Standard	Test Conditions	Result
	MIL-STD-202:107D	40℃ ~ +25℃ ~ +85℃ ~ +25℃	
Temperature	MIL-STD-750:1051	60min 20min 60min 20min	0/22
Cycling	MIL-STD-833:1010	Test Time= 200cycles	0/22
	JIS-C-7021: A4		
Thermal	MIL-STD-202:107D	40℃ +/- 5℃ ~ +110℃ +/-5℃	
	MIL-STD-750:1051	20min 20min.	0/22
Shock	MIL-STD-833:1010	Test Time= 200cycles	

#### Failure Criteria:

- **1.** VF arise ≥10%
- 2. IV decline ≥30%
- 3. A failure is an LED that is open or shorted

100Watt High Power LED	
Standard Voltage	

Part No.: **M15019** 

Customer:

DRW:	Jason	CHKD	Wilson	MATL:	Wilson	TOLERANCE	Mason	DATE	20.01.2011
APPD:	Schumi			FINISH	Jamy		Shee	t No.	6 from 14

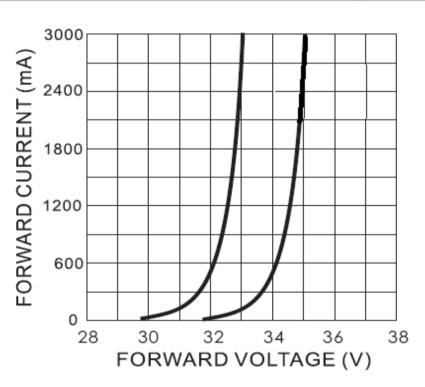


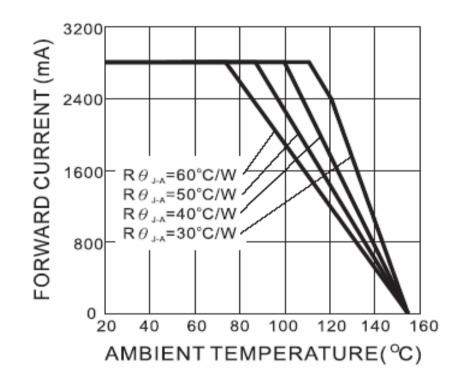






## **Typical Electrical Optical Characteristics Curves**





100Watt High Power LED Standard Voltage

Part No.: **M15019** 

MATL: CHKD Mason DRW: Wilson Wilson **TOLERANCE** DATE 20.01.2011 Jason Customer: APPD: Schumi FINISH Sheet No. Jamy 7 from 14

usioniei.

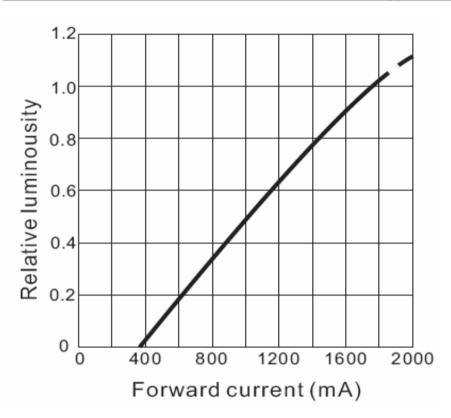


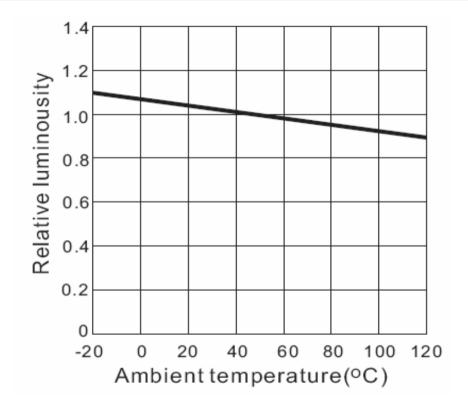






## **Typical Electrical Optical Characteristics Curves**





100Watt High Power LED Standard Voltage


Part No.: **M15019** 

DRW: CHKD Wilson MATL: Wilson **TOLERANCE** Mason DATE 20.01.2011 Jason APPD: FINISH Schumi Sheet No. 8 from 14 Jamy

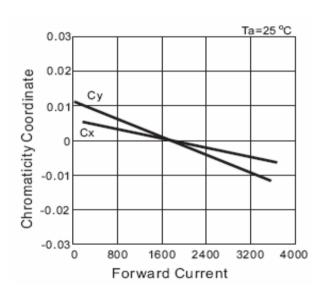


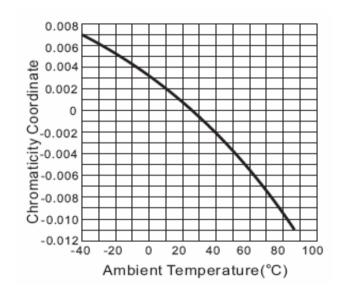


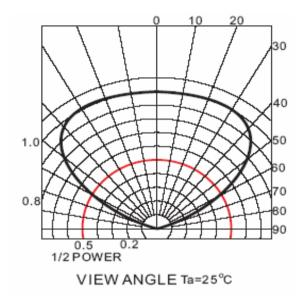




## **Typical Electrical Optical Characteristics Curves**







100Watt High Power LED Standard Voltage

Part No.: **M15019** 

DRW:	Jason	CHKD	Wilson	MATL:	Wilson	TOLERANCE	Mason	DATE	20.01.2011
APPD:	Schumi			FINISH	Jamy		Shee	t No.	9 from 14

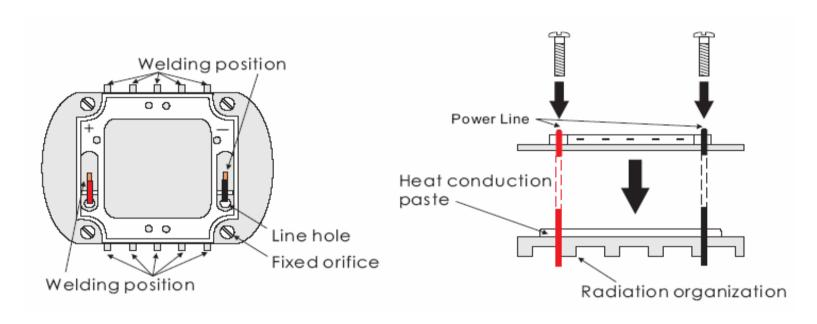








## **Mounting Explanation**



EDCON-COMPONENTS provide simples comparsion table for High Power LED, you could find your request heat dissipation area from the following table.

100Watt High Power LED Standard Voltage

Part No.: **M15019** 

DRW:	Jason	CHKD	Wilson	MATL:	Wilson	TOLERANCE	Mason	DATE	20.01.2011
APPD:	Schumi			FINISH	Jamy		Shee	t No.	10 from 14





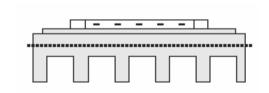




#### Conclusion







Free Convection Horizontal								
Flat Heat Dissipation Set-up								
	(Area Require mm²)							
White	107,000							

Free Convection Vertical							
Flat Heat Dissipation Set-up							
	(Area Require mm²)						
White	White 79,500						

Free Convection								
Finned Heat dissipation Set-up								
	(Area Require mm <sup>2</sup> )							
White 371,000								

Different materials of second heat dissipation device, the surface area of heat sink will be different. Thus, this document is for reference only.

100Watt High Power LED Standard Voltage Part No.: M15019

Wilson CHKD MATL: DRW: Wilson TOLERANCE Mason DATE 20.01.2011 Jason APPD: Schumi FINISH Sheet No. 11 from 14 Jamy

Customer:

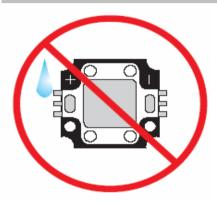








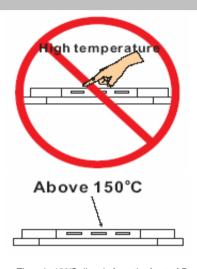
## **Operating Instructions**



It is important to keep away thre product from the water, in order to avoid the product electronic characteristics to be harmful




When making use of products, it is necessary to use anti ESD devices to prevent destructive electronic characteristics.



There is 150℃ directly from the front of Power LED emitting diode. It is untouchable to prevent burning.



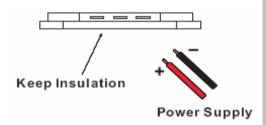
It is should be noticed whether there is convection in design of device. Convection has to exist.



The product should not be light up directly without heat dissipation device



The material in the central top of POWER LED is soft. Therefore, it is unsqueenzable and untouchable.



In the button of heat sink cannot be touched with neither positve nor negative pole. ( Heat sink has to be insulation)

100Watt High Standard	
Part No.:	M15019

-

DRW:	Jason	CHKD	Wilson	MATL:	Wilson	TOLERANCE	Mason	DATE	20.01.2011
APPD:	Schumi			FINISH	Jamy		Shee	t No.	12 from 14

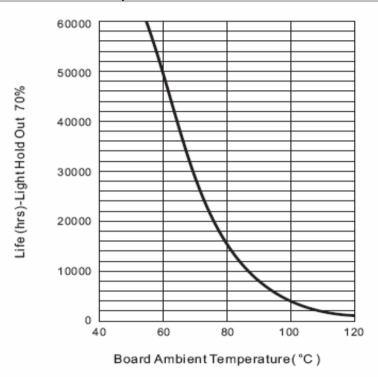


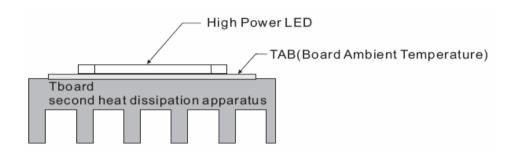






#### TAB Temperature LIFE Characteristics Curve





Board Ambient Temperature Tolerance 5℃

TAB in this table is according to highest operating temperature  $65 \ensuremath{\mathfrak{C}}$ 

The TAB is the stable testing value for the product lighted 100% after one hour

Different materials of second heat dissipation device, the surface area of heat sink will be different, Thus, this document is for reference only.

100Watt High Power LED Standard Voltage

Part No.: **M15019** 

MATL: DRW: CHKD Wilson Wilson Mason 20.01.2011 Jason **TOLERANCE** DATE Customer: APPD: Schumi FINISH Sheet No. 13 from 14 Jamy









#### **Ordering Informations**

Serie
-------

Emitt Cold	 (Kelvin)	Brightness	ROHS	Packing Code			

M15019

WW	3300	5980	R	BU			

<b>WW</b> = Warm	3300=	5980=	R= ROHS	<b>BU</b> = Bulk		
White	3300K	5980lm	Conform	Ware		
•			N= NON	TY= Tray		
			ROHS	Packing		
			Conform	_	1	

100Watt High Power LED Standard Voltage

Part No.: **M15019** 

DRW: Jason CHKD Wilson MATL: Wilson TOLERANCE Mason DATE 20.01.2011 APPD: FINISH Sheet No. Schumi Jamy 14 from 14

Customer: