







DISCRIPTION

FEATURES

High Frequency Design
Excellent Mechanical Strength
Excellent Solderability
High Reliability
Low Profile

OPTIONS

Tape & Reel is Standard (Qty:2000 Pcs)
Bulk Packing Available for smaller quantites
Tolerance: J=5% and K=10% is Standard,
Tighter Tolerances Available

APPLICATIONS

VCRs
Video Cameras
Communication System
Automotive Systems
Liquid Crystal Televisions
Hard Disk Drives
Network Systems

PHYSICAL CHARACTERISTICS

- IDC Max:Determined when superimposed
 Testing: (Equivalent acceptable) Inductance:HP4284A
- RDC:QuadTech 1880 Milliohmmeter
- Operating temperature: -40°C to +105°C
- Storage Temperature: -40°C to +105°C
 Solder methods: Vapor Phase,Infrared Reflow
 Resistance to soldering heat:260°C for 10 seconds

ELECTRICAL SPECIFICATIONS

Properties	Test conditions		Value	Unit	Tol.
Inductance		L	1,0	mH	see Site 2
Q factor		Q			min.
DC-resistance		DCR typ.		mΩ	typ.
DC-resistance		DCR max.	0,82	mΩ	max.
Self-Res. Freq.		SRF		KHz	min.
Test-Freq.			1	KHz	
Rated Current		IDC	0,5	Α	max.
Saturation Current		ISAT		Α	max.

SMT TOROIDAL 1. This electronic component is meant to be used in general electronic equipment. Before the incorporation **COMMON MODE** of this component into any equipment with higher and more reliable requirements such as aviation, aerospace, submarine, nuclear control, transportation, transportation signal, disaster prevention, medical, **CHOKES** public information network, etc. or if there is a possibility of injuries or damages to the human body, Edcon -Components must be informed before the stage of design-in. Evaluation checks for safety have to be Part No .: S39029-102 performed on each electronic components used in electrical circuits that require high safety and reliability functions. Customer: DRW: Chang CHKD Young MATL: Chu Chi DATE 25.06.2009 APPD: **FINISH** Vienna 1 from 2 Pong Sheet



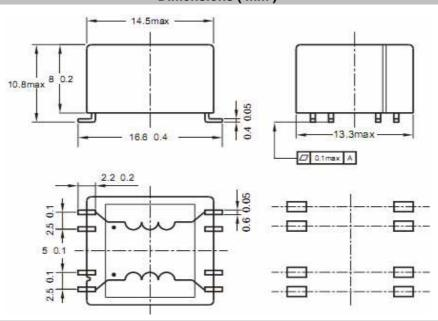






TECHNICAL INFORMATIONS

Dimensions (mm)



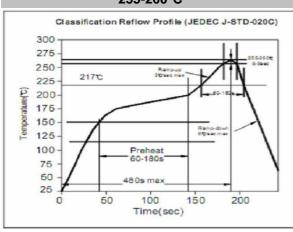
Ordering Information

Serie and Range	Т
S39029-102	

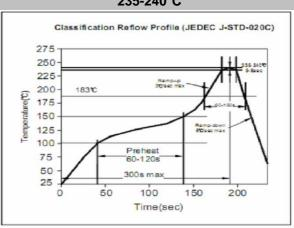
Tolerance	ROHS	Packing		
J	R	TR		

J = 5%	R = ROHS	BU = Bulk Ware		
K = 10%	N = non ROHS	TR = Tape Reel		
Y = 15%				

Soldering Profile for Lead Free Soldering 255-260°C



Soldering Profile for Lead Free Soldering 235-240°C



This electronic component is meant to be used in general electronic equipment. Before the incorporation of this component into any equipment with higher and more reliable requirements such as aviation, aerospace, submarine, nuclear control, transportation, transportation signal, disaster prevention, medical, public information network, etc. or if there is a possibility of injuries or damages to the human body, Edcon—Components must be informed before the stage of design-in. Evaluation checks for safety have to be performed on each electronic components used in electrical circuits that require high safety and reliability functions.

SMT TOROIDAL COMMON MODE CHOKES

Part No.: **\$39029-102**

Customer:

DRW:	Chang	CHKD	Young	MATL:	Chu Chi	DATE	25.06.2009
APPD:	Pong			FINISH	Vienna	Sheet	2 from 2