







DISCRIPTION

FEATURES

LCP Base
High Frequency Design
Excellent Mechanical Strength
High Reliability
Low Profile

OPTIONS

Tape & Reel is Standard (Qty:2000pcs)
Bulk Packing Available for smaller quantites
Tolerance: J=5% and K=10% is Standard,
Tighter Tolerances Available

APPLICATIONS

Datalline Noise Suppression
Video Cameras
Communication System
Automotive Systems
Liquid Crystal Televisions
Hard Disk Drives
Network Systems

PHYSICAL CHARACTERISTICS

• Inductance Testing: 1KHz 1V HP4284A

Z test with HP4191A or HP4395A

RDC: QuadTech 1880 Milliohmmeter

• Operating temperature:-40°C ~ +105°C

• Storage Temperature: -40°C ~ +105°C

Solder methods: Vapor Phase, Infrared Reflow

• Resistance to soldering heat: 260°C for 10 seconds

ELECTRICAL SPECIFICATIONS

Properties	Test conditions		Value	Unit	Tol.
Impedance		100 MHz	220	Ω	see Site 2
Q factor		Q			min.
DC-resistance		DCR typ.		Ω	typ.
DC-resistance		DCR max.	0,12	Ω	max.
Self-Res. Freq.		SRF		MHz	min.
Test-Freq.			1	KHz	
Rated Current		IDC	0,65	Α	max.
Saturation Current		ISAT		Α	max.
Wistanding Voltage		CH-901	100	VDC	
Insertion Loss		50 MHz	2,0 ± 1,0	dB	
		100 MHz	$6,0 \pm 2,0$	dB	
		300 MHz	$12,0 \pm 2,5$	dB	
		500 MHz	$14,0 \pm 3,0$	dB	

1. This electronic component is meant to be used in general electronic equipment. Before the incorporation **SMT COMMON** of this component into any equipment with higher and more reliable requirements such as aviation, **MODE CHOKES** aerospace, submarine, nuclear control, transportation, transportation signal, disaster prevention, medical, public information network, etc. or if there is a possibility of injuries or damages to the human body, Edcon -Components must be informed before the stage of design-in. Evaluation checks for safety have to be Part No.: S39028-221 performed on each electronic components used in electrical circuits that require high safety and reliability functions. Customer: DRW: Chang CHKD Young MATL: Chu Chi DATE 25.06.2009 APPD: **FINISH** Vienna 1 from 2 Pong Sheet



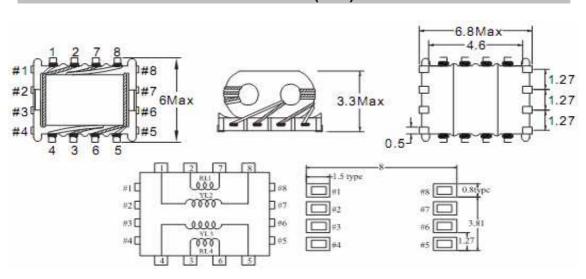






TECHNICAL INFORMATIONS

Dimensions (mm)



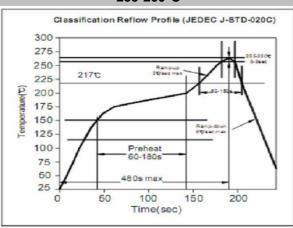
Ordering Information

Serie and Range				
S39028-221				

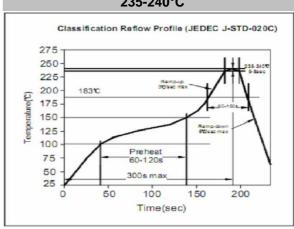
Tolerance	ROHS	Packing	
М	R	TR	

J = 5%	R = ROHS	BU = Bulk Ware
K = 10%	N = non ROHS	TR = Tape Reel
M = 20%		
N = 30%		

Soldering Profile for Lead Free Soldering 255-260°C



Soldering Profile for Lead Free Soldering 235-240°C



1. This electronic component is meant to be used in general electronic equipment. Before the incorporation of this component into any equipment with higher and more reliable requirements such as aviation, aerospace, submarine, nuclear control, transportation, transportation signal, disaster prevention, medical, public information network, etc. or if there is a possibility of injuries or damages to the human body, Edcon—Components must be informed before the stage of design-in. Evaluation checks for safety have to be performed on each electronic components used in electrical circuits that require high safety and reliability functions.

SMT COMMON MODE CHOKES

Part No.: **\$39028-221**

Customer:

DRW: Chang CHKD Young MATL: Chu Chi DATE 25.06.2009
APPD: Pong FINISH Vienna Sheet 2 from 2

Copyright by EDCON-COMPONENTS