







## DISCRIPTION

#### **FEATURES**

Higher Frequency
High Saturation Material
Low EMI Radiation
Pick and PLace
Low DC Resistance

#### **OPTIONS**

Tape & Reel is Standard ( Qty:2000pcs )
Bulk Packing Available for smaller quantites
Tolerance: J=5% and K=10% is Standard,
Tighter Tolerances Available

#### **APPLICATIONS**

Electronic Appliances
DC-DC Conversion ( Paraller Mode )
Isolation/Coupling ( Transformer )
Input Filter ( Serial Mode )
EMI/RFI Suppression

### PHYSICAL CHARACTERISTICS

- IDC Max: Determined when superimposed
- Inductance test: HP4284A 10KHz 0.1V
- RDC: QuadTech 1880 Milliohmmeter
- Operating temperature:-40°C ~ +105°C
- Storage Temperature: -40°C ~ +105°C
- Resistance to soldering heat: 260°C for 10 seconds
- Solvent resistance: Conforms to MIL-STD-202E

Solder methods: Vapor Phase, Infrared Reflow

### **ELECTRICAL SPECIFICATIONS**

Properties	Test conditions		Value	Unit	Tol.
Inductance		L	1,5	mH	see Site 2
Q factor		Q			min.
DC-resistance		DCR typ.		mΩ	typ.
DC-resistance		DCR max.	1932	mΩ	max.
Self-Res. Freq.		SRF	0,72	MHz	min.
Test-Freq.				KHz	
Rated Current		IDC	0,76	Α	max.
Saturation Current		ISAT		Α	max.

1. This electronic component is meant to be used in general electronic equipment. Before the incorporation SMT TOROID of this component into any equipment with higher and more reliable requirements such as aviation, **CHOKES** aerospace, submarine, nuclear control, transportation, transportation signal, disaster prevention, medical, public information network, etc. or if there is a possibility of injuries or damages to the human body, Edcon -Components must be informed before the stage of design-in. Evaluation checks for safety have to be Part No .: S39023-152 performed on each electronic components used in electrical circuits that require high safety and reliability functions. Customer: DRW: Chang CHKD Young MATL: Chu Chi DATE 25.06.2009 APPD: **FINISH** Vienna Pong Sheet 1 from 2



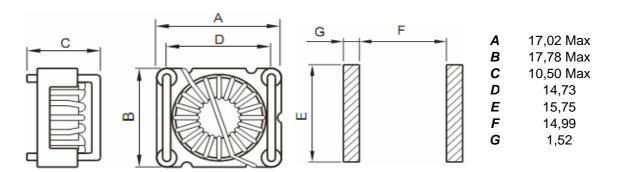






### **TECHNICAL INFORMATIONS**

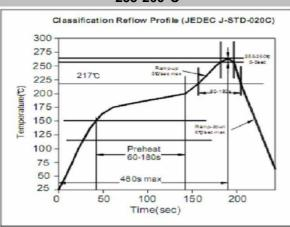
### Dimensions (mm)



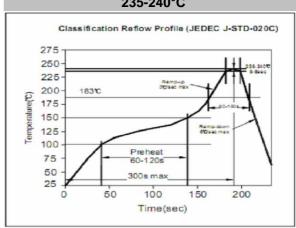
## **Ordering Information**

Serie and Range	Tolerance	ROHS	Packing	Material
S39023-152	M	R	TR	Α
	<b>J</b> = 5%	R = ROHS	<b>BU</b> = Bulk Ware	8/90
	<b>K</b> = 10%	N = non ROHS	TR = Tape Reel	
	M = 20%			_
	<b>N</b> = 30%			

# Soldering Profile for Lead Free Soldering 255-260°C



# Soldering Profile for Lead Free Soldering 235-240°C



1. This electronic component is meant to be used in general electronic equipment. Before the incorporation of this component into any equipment with higher and more reliable requirements such as aviation, aerospace, submarine, nuclear control, transportation, transportation signal, disaster prevention, medical, public information network, etc. or if there is a possibility of injuries or damages to the human body, Edcon—Components must be informed before the stage of design-in. Evaluation checks for safety have to be performed on each electronic components used in electrical circuits that require high safety and reliability

functions.

# SMT TOROID CHOKES

Part No.: **\$39023-152** 

Customer:

DRW:	Chang	CHKD	Young	MATL:	Chu Chi	DATE	25.06.2009
APPD:	Pong			FINISH	Vienna	Sheet	2 from 2