



#### DISCRIPTION

# **FEATURES**

Higher Frequency High Saturation Material Low EMI Radiation Pick and PLace Low DC Resistance

## **OPTIONS**

Tape & Reel is Standard ( Qty:2000pcs ) Bulk Packing Available for smaller quantites Tolerance: J=5% and K=10% is Standard, Tighter Tolerances Available

#### **APPLICATIONS**

Electronic Appliances DC-DC Conversion (Paraller Mode) Isolation/Coupling (Transformer) Input Filter (Serial Mode) EMI/RFI Suppression

## **PHYSICAL CHARACTERISTICS**

- IDC Max: Determined when superimposed
- Inductance test: HP4284A 10KHz 0.1V
- RDC: QuadTech 1880 Milliohmmeter
- Operating temperature:-40°C ~ +105°C
- Storage Temperature: -40°C ~ +105°C
- Solder methods: Vapor Phase, Infrared Reflow
- Resistance to soldering heat: 260°C for 10 seconds
- Solvent resistance: Conforms to MIL-STD-202E

#### **ELECTRICAL SPECIFICATIONS**

Properties	Test conditions		Value	Unit	Tol.
Inductance		L	7,9	μH	see Site 2
Q factor		Q			min.
DC-resistance		DCR typ.		mΩ	typ.
DC-resistance		DCR max.	16,2	mΩ	max.
Self-Res. Freq.		SRF	49	MHz	min.
Test-Freq.				KHz	
Rated Current		IDC	6,60	Α	max.
Saturation Current		I SAT		Α	max.

<ol> <li>This electronic component is meant to be used in general electronic equipment. Before the incorporation of this component into any equipment with higher and more reliable requirements such as aviation, aerospace, submarine, nuclear control, transportation, transportation signal, disaster prevention, medical, public information network, etc. or if there is a possibility of injuries or damages to the human body, Edcon</li> </ol>						CHOKES		
-Components must be informed before the stage of design-in. Evaluation checks for safety have to be						Part No.:	S39	9020-7R9
performed on each electronic components used in electrical circuits that require high safety and reliability functions.						Customer:		
DRW:	Chang	CHKD	Young	MATL:	Chu Chi	DATE		25.06.2009
APPD:	Pong			FINISH	Vienna	Sheet		1 from 2

Copyright by EDCON-COMPONENTS

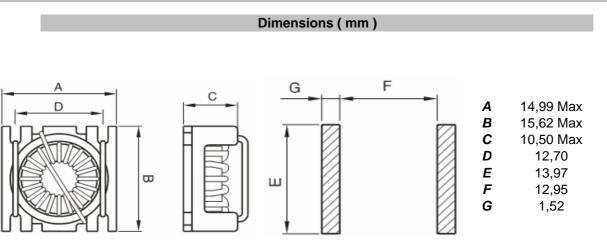
www.edcon-components.com

email: info@edcon-components.com



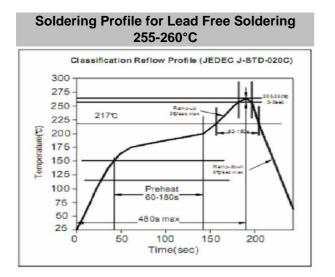


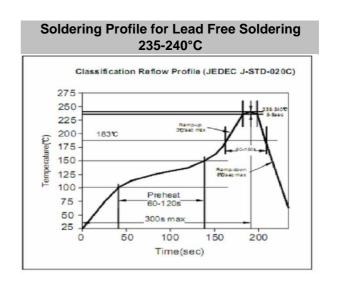
### **TECHNICAL INFORMATIONS**



#### **Ordering Information**

Serie and Range	Tolerance	ROHS	Packing	Material	
S39020-7R9	М	R	TR	В	
	<b>J</b> = 5%	<b>R =</b> ROHS	BU = Bulk Ware	18	
	<b>K</b> = 10%	N = non ROHS	TR = Tape Reel		
	<b>M</b> = 20%			-	
	<b>N</b> = 30%				





<ol> <li>This electronic component is meant to be used in general electronic equipment. Before the incorporation of this component into any equipment with higher and more reliable requirements such as aviation, aerospace, submarine, nuclear control, transportation, transportation signal, disaster prevention, medical, public information network, etc. or if there is a possibility of injuries or damages to the human body, Edcon</li> </ol>					SMT TOROID CHOKES		
-Components must be informed before the stage of design-in. Evaluation checks for safety have to be performed on each electronic components used in electrical circuits that require high safety and reliability					Part No.:	S39020-7R9	
functions.					Customer:		
DRW:	Chang	CHKD	Young	MATL:	Chu Chi	DATE	25.06.2009
APPD:	Pong			FINISH	Vienna	Sheet	2 from 2

www.edcon-components.com

Copyright by EDCON-COMPONENTS

email: info@edcon-components.com