







DISCRIPTION

FEATURES

Higher Frequency High Saturation Material Low EMI Radiation Pick and PLace Low DC Resistance

OPTIONS

Tape & Reel is Standard (Qty:2000pcs) Bulk Packing Available for smaller quantites Tolerance: J=5% and K=10% is Standard, Tighter Tolerances Available

APPLICATIONS

Electronic Appliances DC-DC Conversion (Paraller Mode) Isolation/Coupling (Transformer) Input Filter (Serial Mode) **EMI/RFI Suppression**

PHYSICAL CHARACTERISTICS

- IDC Max: Determined when superimposed
- Inductance test: HP4284A 10KHz 0.1V
- RDC: QuadTech 1880 Milliohmmeter
- Operating temperature:-40°C ~ +105°C
- Storage Temperature: -40°C ~ +105°C
- Resistance to soldering heat: 260°C for 10 seconds
- Solvent resistance: Conforms to MIL-STD-202E

Solder methods: Vapor Phase, Infrared Reflow

ELECTRICAL SPECIFICATIONS

Properties	Test conditions		Value	Unit	Tol.
Inductance		L	35	μH	see Site 2
Q factor		Q			min.
DC-resistance		DCR typ.		mΩ	typ.
DC-resistance		DCR max.	166	mΩ	max.
Self-Res. Freq.		SRF	12	MHz	min.
Test-Freq.			10	KHz	
Rated Current		IDC	2	Α	max.
Saturation Current		ISAT		Α	max.

1. This electronic component is meant to be used in general electronic equipment. Before the incorporation SMT TOROID of this component into any equipment with higher and more reliable requirements such as aviation, **CHOKES** aerospace, submarine, nuclear control, transportation, transportation signal, disaster prevention, medical, public information network, etc. or if there is a possibility of injuries or damages to the human body, Edcon -Components must be informed before the stage of design-in. Evaluation checks for safety have to be Part No .: S39012-350 performed on each electronic components used in electrical circuits that require high safety and reliability functions. Customer: DRW: Chang CHKD Young MATL: Chu Chi DATE 25.06.2009 APPD: **FINISH** Vienna 1 from 2 Pong Sheet









11,05 Max

11,18 Max

9,50 Max

8,89

10,16

9,14

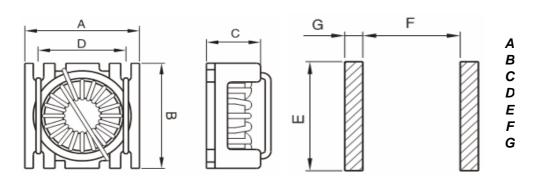
1,52

Material

В

TECHNICAL INFORMATIONS

Dimensions (mm)

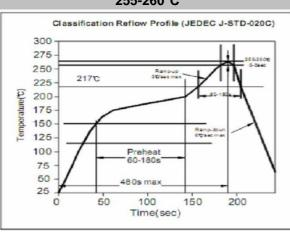


Ordering Information

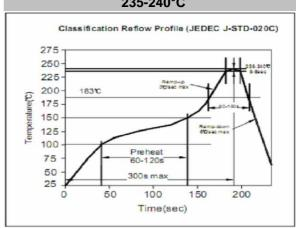
Serie and Range		Tolerance	ROHS	Packing
			•	-
S39012-350		М	R	TR

J = 5%	R = ROHS	BU = Bulk Ware	18
K = 10%	N = non ROHS	TR = Tape Reel	
M = 20%			-
N = 30%			

Soldering Profile for Lead Free Soldering 255-260°C



Soldering Profile for Lead Free Soldering 235-240°C



1. This electronic component is meant to be used in general electronic equipment. Before the incorporation of this component into any equipment with higher and more reliable requirements such as aviation, aerospace, submarine, nuclear control, transportation, transportation signal, disaster prevention, medical, public information network, etc. or if there is a possibility of injuries or damages to the human body, Edcon—Components must be informed before the stage of design-in. Evaluation checks for safety have to be performed on each electronic components used in electrical circuits that require high safety and reliability

functions.

SMT TOROID CHOKES

Part No.: **\$39012-350**

Customer:

DRW: Chang CHKD Young MATL: Chu Chi DATE 25.06.2009
APPD: Pong FINISH Vienna Sheet 2 from 2