



DISCRIPTION

FEATURES

Higher Frequency High Saturation Material Low EMI Radiation Pick and Place Low DC Resistance

OPTIONS

Tape & Reel is Standard (Qty:2000 Pcs) Bulk Packing Available for smaller quantites Tolerance: J = 5% and K=10% is Standard, Tighter Tolerances Available

APPLICATIONS

Electronic Appliances Isolation / Coupling EMI / RFI Suppression

PHYSICAL CHARACTERISTICS

- Inductance: Reduced by 10% to 20%
- RDC: QuadTech 1880 Milliohmmeter
- IDC Max: Lowers inductance by 10-20%
- Temperature range: -55°C to +125°C

Properties	Test conditions		Value	Unit	Tol.
Inductance		L	5,0	μH	see Site 2
Q factor		Q			min.
DC-resistance		DCR typ.		Ω	typ.
DC-resistance		DCR max.	0,027	Ω	max.
Self-Res. Freq.		SRF		MHz	min.
Test-Freq.				KHz	
Rated Current		IDC	3,0	Α	max.
Saturation Current		I SAT		Α	max.

 This electronic component is meant to be used in general electronic equipment. Before the incorporation of this component into any equipment with higher and more reliable requirements such as aviation, aerospace, submarine, nuclear control, transportation, transportation signal, disaster prevention, medical, public information network, etc. or if there is a possibility of injuries or damages to the human body, Edcon 					SMT TOROIDAL CHOKES			
-Components must be informed before the stage of design-in. Evaluation checks for safety have to be performed on each electronic components used in electrical circuits that require high safety and reliability					Part No.:	S39	9005-5R0	
functions.						Customer:		
DRW:	Chang	CHKD	Young	MATL:	Chu Chi	DATE		24.06.2009
APPD:	Pong			FINISH	Vienna	Sheet		1 from 2

www.edcon-components.com

Copyright by EDCON-COMPONENTS

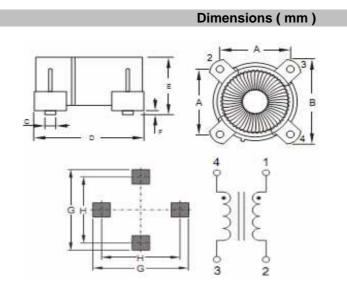
email: info@edcon-components.com

ELECTRICAL SPECIFICATIONS





TECHNICAL INFORMATIONS

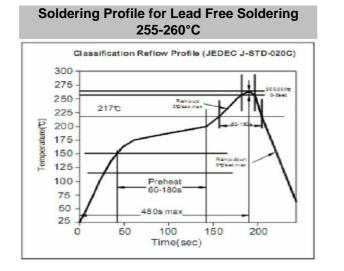


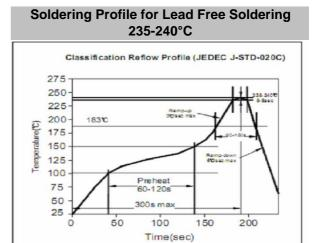
Α	$7,00 \pm 0,25$
В	9,14 ± 0,25
С	1,52 ± 0,25
D	8,90 ± 0,25
Ε	$5,08 \pm 0,25$
F	1,02 Max
G	12,7
Η	10,3

Ordering Information

Serie and Range S39005-5R0

Tolerance	ROHS	Packing			
М	R	TR			
J = 5%	R = ROHS	BU = Bulk Ware			
K = 10%	N = non ROHS	TR = Tape Reel			
M = 20%					
N = 30%					





 This electronic component is meant to be used in general electronic equipment. Before the incorporation of this component into any equipment with higher and more reliable requirements such as aviation, aerospace, submarine, nuclear control, transportation, transportation signal, disaster prevention, medical, public information network, etc. or if there is a possibility of injuries or damages to the human body, Edcon 							OROIDAL OKES
-Components must be informed before the stage of design-in. Evaluation checks for safety have to be performed on each electronic components used in electrical circuits that require high safety and reliability					Part No.: \$39005-5R0		
functions.					Customer:		
DRW:	Chang	CHKD	Young	MATL:	Chu Chi	DATE	24.06.2009
APPD:	Pong			FINISH	Vienna	Sheet	2 from 2

Copyright by EDCON-COMPONENTS

www.edcon-components.com

email: info@edcon-components.com