



DISCRIPTION

FEATURES

Shielded Structure Flat-top for pick and place Low Resistance Allow high Current Excellent Thermal Stability Low profile

OPTIONS

Tape & Reel is Standard (Qty : 2000 pcs) Bulk Packing Available for smaller quantites Tolerance: K=10% ; M=20% is Standard, Tighter Tolerances Available

APPLICATIONS

DC/DC converter Camcordert LCD, TV, PDA, PDP Notebook computer

PHYSICAL CHARACTERISTICS

- Inductance is meassured with HP-4284A LCR meter or equivalent
- Maximum allowable DC current is that which causes a 25% inductance reduction of intial value, or coil temperature to rise by 40°C, whichever is smaller. (Reference ambient tempreature 20°C)
- Operating temperature : -25°C ~ +85°C

ELECTRICAL SPECIFICATIONS

| Properties | Test conditions | | Value | Unit | Tol. |
|--------------------|-----------------|----------|-------|------|------------|
| Inductance | | L | 12 | μH | see Site 2 |
| Q factor | | Q | | | min. |
| DC-resistance | | DCR typ. | | Ω | typ. |
| DC-resistance | | DCR max. | 0,038 | Ω | max. |
| Self-Res. Freq. | | SRF | | KHz | min. |
| Test-Freq. | | | | KHz | |
| Rated Current | | IDC | 4,00 | Α | max. |
| Saturation Current | | I SAT | | Α | max. |

| This electronic component is meant to be used in general electronic equipment. Before the incorporation of this component into any equipment with higher and more reliable requirements such as aviation, aerospace, submarine, nuclear control, transportation, transportation signal, disaster prevention, medical, public information network, etc. or if there is a possibility of injuries or damages to the human body, Edcon | | | | SHIELDED SMT | | | |
|---|-------|------|-------|--------------|-----------|------------|------------|
| -Components must be informed before the stage of design-in. Evaluation checks for safety have to be | | | | | Part No.: | S25005-120 | |
| performed on each electronic components used in electrical circuits that require high safety and reliability functions. | | | | | Customer: | | |
| DRW: | Chang | CHKD | Young | MATL: | Chu Chi | DATE | 18.06.2009 |
| APPD: | Pong | | | FINISH | Vienna | Sheet | 1 from 2 |
| Copyright by EDCON-COMPONENTS | | | | | | | |

www.edcon-components.com

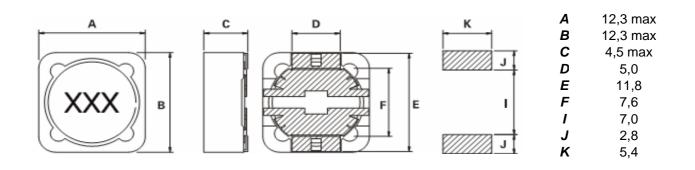
email: info@edcon-components.com





TECHNICAL INFORMATIONS


Dimensions (mm)



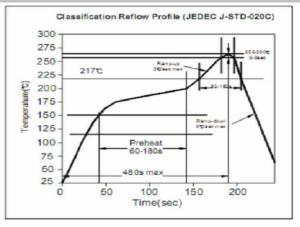
Ordering Information

| Serie and Range | |
|-----------------|--|
| | |
| S25005-120 | |

| Tolerance | ROHS | Packing | | |
|----------------|-----------------|----------------|--|--|
| | | | | |
| М | R | TR | | |
| | | | | |
| K = 10% | R = ROHS | BU = Bulk Ware | | |
| M = 20% | N = non ROHS | TR = Tape Reel | | |



Soldering Profile for Lead Free Soldering 255-260°C



| This electronic component is meant to be used in general electronic equipment. Before the incorporation of this component into any equipment with higher and more reliable requirements such as aviation, aerospace, submarine, nuclear control, transportation, transportation signal, disaster prevention, medical, public information network, etc. or if there is a possibility of injuries or damages to the human body, Edcon | | | | | MAGNETIC SHIELDED SMT POWER INDUCTOR | | |
|---|-------|------|-------|--------|--|------------|------------|
| -Components must be informed before the stage of design-in. Evaluation checks for safety have to be performed on each electronic components used in electrical circuits that require high safety and reliability | | | | | Part No.: | S25005-120 | |
| functions. | | | | | Customer: | | |
| DRW: | Chang | CHKD | Young | MATL: | Chu Chi | DATE | 18.06.2009 |
| APPD: | Pong | | | FINISH | Vienna | Sheet | 2 from 2 |

www.edcon-components.com

Copyright by EDCON-COMPONENTS

email: info@edcon-components.com