



# DISCRIPTION

# **FEATURES**

Shielded Structure Flat-top for pick and place Low Resistance Allow high Current Excellent Thermal Stability Low profile

# **OPTIONS**

Tape & Reel is Standard ( Qty : 2000 pcs ) Bulk Packing Available for smaller quantites Tolerance: K=10% ; M=20% is Standard, Tighter Tolerances Available

### **APPLICATIONS**

DC/DC converter Camcordert LCD, TV, PDA, PDP Notebook computer

# PHYSICAL CHARACTERISTICS

- Inductance is meassured with HP-4284A LCR meter or equivalent
- Maximum allowable DC current is that which causes a 25% inductance reduction of intial value, or coil temperature to rise by 40°C, whichever is smaller. (Reference ambient tempreature 20°C)
- Operating temperature : -25°C ~ +85°C

# **ELECTRICAL SPECIFICATIONS**

Properties	Test conditions		Value	Unit	Tol.
Inductance		L	470	μH	see Site 2
Q factor		Q			min.
DC-resistance		DCR typ.		Ω	typ.
DC-resistance		DCR max.	4,630	Ω	max.
Self-Res. Freq.		SRF		KHz	min.
Test-Freq.				KHz	
Rated Current		IDC	0,260	Α	max.
Saturation Current		I SAT		Α	max.

<ol> <li>This electronic component is meant to be used in general electronic equipment. Before the incorporation of this component into any equipment with higher and more reliable requirements such as aviation, aerospace, submarine, nuclear control, transportation, transportation signal, disaster prevention, medical, public information network, etc. or if there is a possibility of injuries or damages to the human body, Edcon</li> </ol>						MAGNETIC SHIELDED SMT POWER INDUCTOR	
-Components must be informed before the stage of design-in. Evaluation checks for safety have to be performed on each electronic components used in electrical circuits that require high safety and reliability						Part No.:	S25004-471
functions.						Customer:	
DRW:	Chang	CHKD	Young	MATL:	Chu Chi	DATE	18.06.2009
APPD:	Pong			FINISH	Vienna	Sheet	1 from 2

www.edcon-components.com

Copyright by EDCON-COMPONENTS

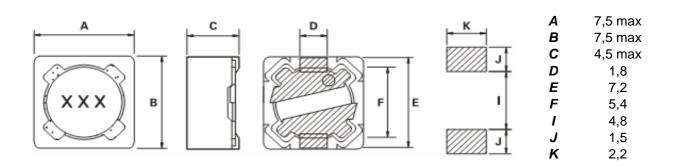
email: info@edcon-components.com



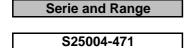


# **TECHNICAL INFORMATIONS**

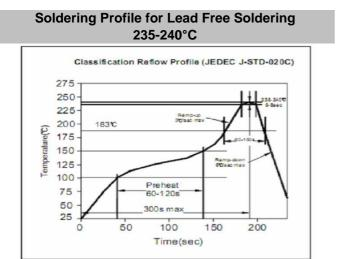
#### Dimensions (mm)



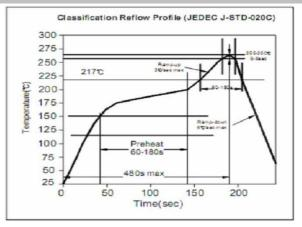
# **Ordering Information**



Tolerance	ROHS	Packing		
М	R	TR		
<b>K</b> = 10%	<b>R =</b> ROHS	BU = Bulk Ware		
<b>M</b> = 20%	<b>N =</b> non ROHS	TR = Tape Reel		



# Soldering Profile for Lead Free Soldering 255-260°C



<ol> <li>This electronic component is meant to be used in general electronic equipment. Before the incorporation of this component into any equipment with higher and more reliable requirements such as aviation, aerospace, submarine, nuclear control, transportation, transportation signal, disaster prevention, medical, public information network, etc. or if there is a possibility of injuries or damages to the human body, Edcon</li> </ol>					SHIELDED SMT		
-Components must be informed before the stage of design-in. Evaluation checks for safety have to be performed on each electronic components used in electrical circuits that require high safety and reliability					Part No.:	S25004-471	
functions.					Customer:		
DRW:	Chang	CHKD	Young	MATL:	Chu Chi	DATE	18.06.2009
APPD:	Pong			FINISH	Vienna	Sheet	2 from 2

www.edcon-components.com

Copyright by EDCON-COMPONENTS

email: info@edcon-components.com