



DISCRIPTION

FEATURES

Shielded Structure Flat-top for pick and place Low Resistance Allow high Current Excellent Thermal Stability Low profile

OPTIONS

Tape & Reel is Standard (Qty : 2000 pcs) Bulk Packing Available for smaller quantites Tolerance: K=10% ; M=20% is Standard, Tighter Tolerances Available

APPLICATIONS

DC/DC converter Camcordert LCD, TV, PDA, PDP Notebook computer

PHYSICAL CHARACTERISTICS

- Inductance is meassured with HP-4284A LCR meter or equivalent
- Maximum allowable DC current is that which causes a 25% inductance reduction of intial value, or coil temperature to rise by 40°C, whichever is smaller. (Reference ambient tempreature 20°C)
- Operating temperature : -25°C ~ +85°C

ELECTRICAL SPECIFICATIONS

Properties	Test conditions		Value	Unit	Tol.
Inductance		L	100	μH	see Site 2
Q factor		Q			min.
DC-resistance		DCR typ.		Ω	typ.
DC-resistance		DCR max.	1,03	Ω	max.
Self-Res. Freq.		SRF		KHz	min.
Test-Freq.				KHz	
Rated Current		IDC	0,43	Α	max.
Saturation Current		I SAT		Α	max.

 This electronic component is meant to be used in general electronic equipment. Before the incorporation of this component into any equipment with higher and more reliable requirements such as aviation, aerospace, submarine, nuclear control, transportation, transportation signal, disaster prevention, medical, public information network, etc. or if there is a possibility of injuries or damages to the human body, Edcon 					MAGNETIC SHIELDED SMT POWER INDUCTOR			
-Components must be informed before the stage of design-in. Evaluation checks for safety have to be				Part No.:	S25002-101			
performed on each electronic components used in electrical circuits that require high safety and reliability functions.					Customer:			
DRW:	Chang	CHKD	Young	MATL:	Chu Chi	DATE	18.06.2009	
APPD:	Pong			FINISH	Vienna	Sheet	1 from 2	
Copyright by EDCON-COMPONENTS								

www.edcon-components.com

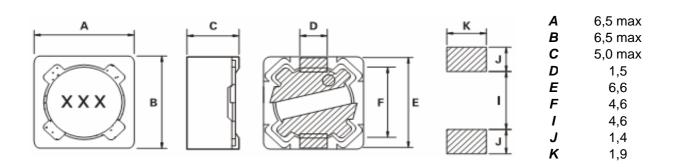
email: info@edcon-components.com





TECHNICAL INFORMATIONS


Dimensions (mm)



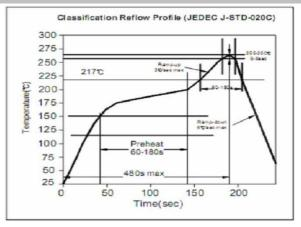
Ordering Information

Serie and Range
S25002-101

Tolerance ROHS		Packing		
М	R	TR		
K = 10%	R = ROHS	BU = Bulk Ware		
M = 20%	N = non ROHS	TR = Tape Reel		



Soldering Profile for Lead Free Soldering 255-260°C



 This electronic component is meant to be used in general electronic equipment. Before the incorporation of this component into any equipment with higher and more reliable requirements such as aviation, aerospace, submarine, nuclear control, transportation, transportation signal, disaster prevention, medical, public information network, etc. or if there is a possibility of injuries or damages to the human body, Edcon 					MAGNETIC SHIELDED SMT POWER INDUCTOR		
-Components must be informed before the stage of design-in. Evaluation checks for safety have to be performed on each electronic components used in electrical circuits that require high safety and reliability					Part No.:	S25002-101	
functions.					Customer:		
DRW:	Chang	CHKD	Young	MATL:	Chu Chi	DATE	18.06.2009
APPD:	Pong			FINISH	Vienna	Sheet	2 from 2

www.edcon-components.com

Copyright by EDCON-COMPONENTS

email: info@edcon-components.com