







DISCRIPTION

FEATURES

Ceramic housing
High Frequency Design
Excellent Q Values
Excellent SRF
Excellent Thermal Stability
Low profile
Small Foot Print

OPTIONS

Tape & Reel is Standard (Qty: 2000 pcs)
Bulk Packing Available for smaller quantites
Tolerance: K=10%; M=20% is Standard,
Tighter Tolerances Available

APPLICATIONS

Modems
Mobile Radios
Cordless Telephones
Wireless Communications Equipment
Networking System, xDSL Filter
Computer Products and Peripherals

PHYSICAL CHARACTERISTICS

- Inductance (L) measured @ noted frequencies with 0 DC bias HP 4284A
- Operating Temperature : -55°C ~ +85°C
- Inductance Drops By 10% at Max rated in uH
- Marking per EIA Standard colour code in uH

ELECTRICAL SPECIFICATIONS

Properties	Test conditions		Value	Unit	Tol.
Inductance		L	4,7	μH	see Site 2
Q factor		Q	40		min.
DC-resistance		DCR typ.		Ω	typ.
DC-resistance		DCR max.	0,160	Ω	max.
Self-Res. Freq.		SRF		KHz	min.
Test-Freq.			100	KHz	
Rated Current		IDC	0,91	Α	max.
Saturation Current		ISAT		Α	max.

1. This electronic component is meant to be used in general electronic equipment. Before the incorporation of this component into any equipment with higher and more reliable requirements such as aviation, aerospace, submarine, nuclear control, transportation, transportation signal, disaster prevention, medical, public information network, etc. or if there is a possibility of injuries or damages to the human body, Edcon—Components must be informed before the stage of design-in. Evaluation checks for safety have to be performed on each electronic components used in electrical circuits that require high safety and reliability functions.

LOW PROFILE SMT POWER INDUCTORS

Part No.: **\$24001-4R7**

Customer:

 DRW:
 Chang
 CHKD
 Young
 MATL:
 Chu Chi
 DATE
 18.06.2009

 APPD:
 Pong
 FINISH
 Vienna
 Sheet
 1 from 2



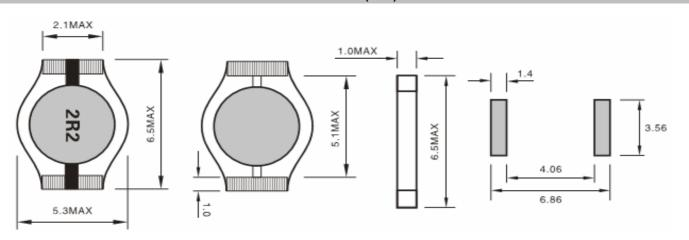






TECHNICAL INFORMATIONS

Dimensions (mm)

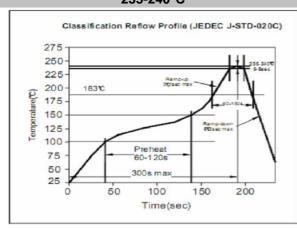


Ordering Information

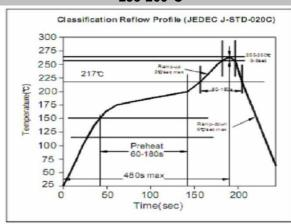
Serie and Range			
S24001-4R7			

Tolerance	ROHS	Packing		
M R		TR		
K = 10%	R = ROHS	BU = Bulk Ware		
M = 20%	N = non ROHS	TR = Tape Reel		

Soldering Profile for Lead Free Soldering 235-240°C



Soldering Profile for Lead Free Soldering 255-260°C



1. This electronic component is meant to be used in general electronic equipment. Before the incorporation of this component into any equipment with higher and more reliable requirements such as aviation, aerospace, submarine, nuclear control, transportation, transportation signal, disaster prevention, medical, public information network, etc. or if there is a possibility of injuries or damages to the human body, Edcon —Components must be informed before the stage of design-in. Evaluation checks for safety have to be

performed on each electronic components used in electrical circuits that require high safety and reliability functions.

POWER INDUCTORS

Part No.: **\$24001-4R7**

LOW PROFILE SMT

Customer:

 DRW:
 Chang
 CHKD
 Young
 MATL:
 Chu Chi
 DATE
 18.06.2009

 APPD:
 Pong
 FINISH
 Vienna
 Sheet
 2 from 2