



DISCRIPTION

FEATURES

Very Small Foot Print Flat-top for Pick & Place

OPTIONS

Tape & Reel is Standard Bulk Packing Available for smaller quantites Tolerance: K=10% ; M=20% is Standard

APPLICATIONS

Ideal for Palm-Top and Laptop DC to Dc converter PDA's flash memory Step-up, step-down Converters

PHYSICAL CHARACTERISTICS

- Testing (Equivalent acceptable) Inductance : HP4285A RDC : QuardTech 1880 mΩ -Q- HP4342A - SRF-HP4191A
- IDC Max: Determined when superimposed DC current is decreased 10% against its initial value
- Operating Temperature : -40°C ~ +85°C
- Storage Temperature : -40°C ~ +105°C
- Solder methods : Vapor Phase, Infrared Reflow
- Resistance to soldering heat : 260°C for 10 seconds
- Solvent resistance : Conforms to MIL-STD-202E

ELECTRICAL SPECIFICATIONS

Properties	Test conditions		Value	Unit	Tol.
Inductance		L	100	μH	see Site 2
Q factor		Q			min.
DC-resistance		DCR typ.		Ω	typ.
DC-resistance		DCR max.	0,207	Ω	max.
Self-Res. Freq.		SRF		MHz	min.
Test-Freq.				MHz	
Rated Current		IDC	1,70	Α	max.
Saturation Current		Isat		Α	typ.

 This electronic component is meant to be used in general electronic equipment. Before the incorporation of this component into any equipment with higher and more reliable requirements such as aviation, aerospace, submarine, nuclear control, transportation, transportation signal, disaster prevention, medical, public information network, etc. or if there is a possibility of injuries or damages to the human body, Edcon 						SHIELDED SMT POWER INDUCTOR		
-Components must be informed before the stage of design-in. Evaluation checks for safety have to be performed on each electronic components used in electrical circuits that require high safety and reliability						Part No.:	S22	2004-101
functions.						Customer:		
DRW:	Chang	CHKD	Young	MATL:	Chu Chi	DATE		17.06.2009
APPD:	Pong			FINISH	Vienna	Sheet		1 from 2

www.edcon-components.com

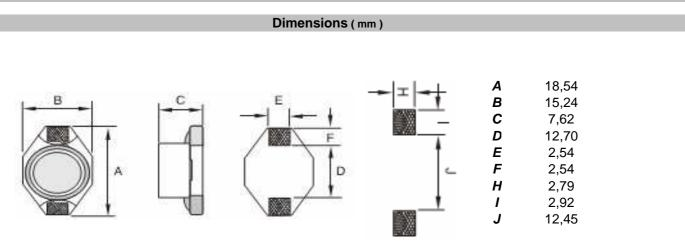
email: info@edcon-components.com

Copyright by EDCON-COMPONENTS



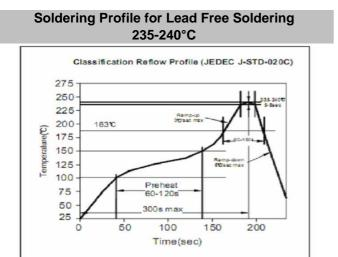


TECHNICAL INFORMATIONS

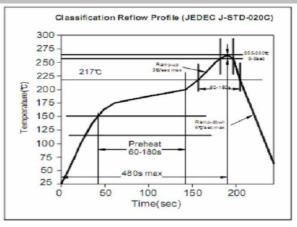


Ordering Information

Serie and Range	Tolerance	ROHS	Packing	
000004 404				
S22004-101	М	ĸ	IK	
	K = 10%	R = ROHS	BU = Bulk Ware	
	M = 20%	N = non ROHS	TR = Tape Reel	



Soldering Profile for Lead Free Soldering 255-260°C



 This electronic component is meant to be used in general electronic equipment. Before the incorporation of this component into any equipment with higher and more reliable requirements such as aviation, aerospace, submarine, nuclear control, transportation, transportation signal, disaster prevention, medical, public information network, etc. or if there is a possibility of injuries or damages to the human body, Edcon 						SHIELDED SMT POWER INDUCTOR		
-Components must be informed before the stage of design-in. Evaluation checks for safety have to be performed on each electronic components used in electrical circuits that require high safety and reliability					Part No.:	S22004-101		
functions.					Customer:			
DRW:	Chang	CHKD	Young	MATL:	Chu Chi	DATE	17.06.2009	
APPD:	Pong			FINISH	Vienna	Sheet	2 from 2	
Copyright by EDCON-COMPONENTS								

www.edcon-components.com

email: info@edcon-components.com