







## DISCRIPTION

#### **FEATURES**

Very Small Foot Print Flat-top for Pick & Place

#### **OPTIONS**

Tape & Reel is Standard
Bulk Packing Available for smaller quantites
Tolerance: K=10%; M=20% is Standard

### **APPLICATIONS**

Ideal for Palm-Top and Laptop DC to Dc converter PDA's flash memory Step-up, step-down Converters

# PHYSICAL CHARACTERISTICS

Testing (Equivalent acceptable) Inductance: HP4285A
 RDC: QuardTech 1880 mΩ -Q- HP4342A - SRF-HP4191A

• IDC Max: Determined when superimposed DC current is decreased 10% against its initial value

• Operating Temperature : -40°C ~ +85°C

• Storage Temperature : -40°C ~ +105°C

• Solder methods : Vapor Phase, Infrared Reflow

Resistance to soldering heat : 260°C for 10 seconds

• Solvent resistance : Conforms to MIL-STD-202E

## **ELECTRICAL SPECIFICATIONS**

Properties	Test conditions		Value	Unit	Tol.
Inductance		L	22	μH	see Site 2
Q factor		Q			min.
DC-resistance		DCR typ.		Ω	typ.
DC-resistance		DCR max.	0,207	Ω	max.
Self-Res. Freq.		SRF		MHz	min.
Test-Freq.				MHz	
Rated Current		IDC	1,3	Α	max.
Saturation Current		Isat		Α	typ.

1. This electronic component is meant to be used in general electronic equipment. Before the incorporation SHIELDED SMT of this component into any equipment with higher and more reliable requirements such as aviation, **POWER INDUCTOR** aerospace, submarine, nuclear control, transportation, transportation signal, disaster prevention, medical, public information network, etc. or if there is a possibility of injuries or damages to the human body, Edcon -Components must be informed before the stage of design-in. Evaluation checks for safety have to be Part No.: S22003-220 performed on each electronic components used in electrical circuits that require high safety and reliability functions. Customer: DRW: Chang CHKD Young MATL: Chu Chi DATE 17.06.2009 APPD: **FINISH** Vienna 1 from 2 Pong Sheet



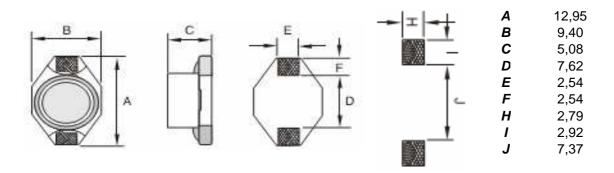






## **TECHNICAL INFORMATIONS**

#### Dimensions ( mm )

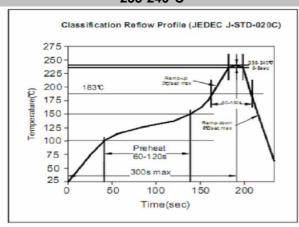


#### **Ordering Information**

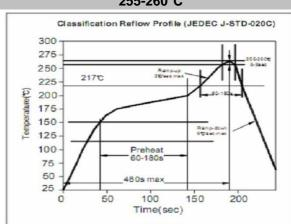
Serie and Range				
S22003-220				

Tolerance	ROHS	Packing		
M	R	TR		
<b>K</b> = 10%	R = ROHS	<b>BU =</b> Bulk Ware		
<b>M</b> = 20%	N = non ROHS	TR = Tape Reel		

# Soldering Profile for Lead Free Soldering 235-240°C



# Soldering Profile for Lead Free Soldering 255-260°C



1. This electronic component is meant to be used in general electronic equipment. Before the incorporation of this component into any equipment with higher and more reliable requirements such as aviation, aerospace, submarine, nuclear control, transportation, transportation signal, disaster prevention, medical, public information network, etc. or if there is a possibility of injuries or damages to the human body, Edcon —Components must be informed before the stage of design-in. Evaluation checks for safety have to be performed on each electronic components used in electrical circuits that require high safety and reliability

functions.

# SHIELDED SMT POWER INDUCTOR

Part No.: **\$22003-220** 

Customer:

DRW: Chang CHKD Young MATL: Chu Chi DATE 17.06.2009
APPD: Pong FINISH Vienna Sheet 2 from 2