







# DISCRIPTION

### **FEATURES**

Very Small Foot Print Flat-top for Pick & Place Increased Size Selection Guide

### **OPTIONS**

Tape & Reel is Standard
Bulk Packing Available for smaller quantites
Tolerance: M=20% is Standard

### **APPLICATIONS**

Ideal for Palm-Top and Laptop DC to Dc converter PDA's flash memory Step-up, step-down Converters

### PHYSICAL CHARACTERISTICS

• measuring Frequency (L): 1 KHz, 0.1 Vrms, HP4284A

Operating Temperature : -40°C ~ +85°C
 Storage Temperature : -40°C ~ +105°C

Soldering Methods: Vapor Phase, Infrared Reflow
 Resistance to soldering heat: 260°C for 10 seconds
 Solvent resistance: Conforms to MIL-STD-202E

# **ELECTRICAL SPECIFICATIONS**

Properties	Test conditions		Value	Unit	Tol.
Inductance		L	12	μH	see Site 2
Q factor		Q			min.
DC-resistance		DCR typ.		Ω	typ.
DC-resistance		DCR max.	0,07	Ω	max.
Self-Res. Freq.		SRF		MHz	min.
Test-Freq.			0,001	MHz	
Rated Current		IDC	3,40	Α	max.
Saturation Current		Isat		Α	typ.

1. This electronic component is meant to be used in general electronic equipment. Before the incorporation **SMT POWER** of this component into any equipment with higher and more reliable requirements such as aviation, **INDUCTOR** aerospace, submarine, nuclear control, transportation, transportation signal, disaster prevention, medical, public information network, etc. or if there is a possibility of injuries or damages to the human body, Edcon -Components must be informed before the stage of design-in. Evaluation checks for safety have to be Part No .: S21005-120 performed on each electronic components used in electrical circuits that require high safety and reliability functions. Customer: DRW: Chang CHKD Young MATL: Chu Chi DATE 16.06.2009 APPD: **FINISH** Vienna 1 from 2 Pong Sheet



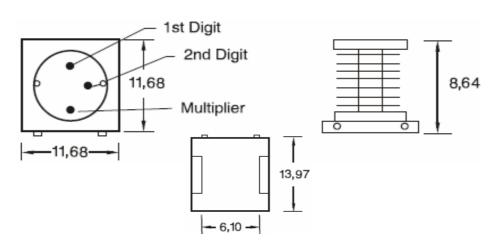






# **TECHNICAL INFORMATIONS**

## Dimensions ( mm )

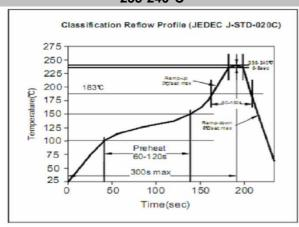


## **Ordering Information**

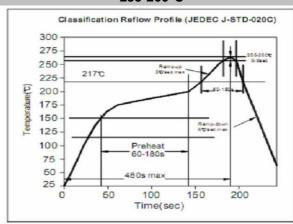
Serie and Range	
S21005-120	

Tolerance	ROHS	Packing	
M	R	TR	
<b>M</b> = 20%	R = ROHS	<b>BU</b> = Bulk Ware	
	N = non ROHS	TR = Tape Reel	

# Soldering Profile for Lead Free Soldering 235-240°C



# Soldering Profile for Lead Free Soldering 255-260°C



This electronic component is meant to be used in general electronic equipment. Before the incorporation of this component into any equipment with higher and more reliable requirements such as aviation, aerospace, submarine, nuclear control, transportation, transportation signal, disaster prevention, medical, public information network, etc. or if there is a possibility of injuries or damages to the human body, Edcon—Components must be informed before the stage of design-in. Evaluation checks for safety have to be performed on each electronic components used in electrical circuits that require high safety and reliability.

functions.

# SMT POWER INDUCTOR

Part No.: **\$21005-120** 

Customer:

DRW: Chang CHKD Young MATL: Chu Chi DATE 16.06.2009
APPD: Pong FINISH Vienna Sheet 2 from 2