







#### DISCRIPTION

#### **FEATURES**

High Frequency desgin
Heat Resistant Molded Resin
Excellent Mechanical Strength
Excellent Solderability
Low Profile, Low coast
Low DCR

#### **OPTIONS**

Tape & Reel is Standard ( Qty : 2000 pcs. ) Bulk Packing Available for smaller quantites Tolerance: K = 10%; M=20% is Standard, Tighter Tolerances Available

#### **APPLICATIONS**

Power supply for VTRs
OA equipment
LCD televisions
Notebook PCs
Portable communication equipment
DC / DC converters

#### PHYSICAL CHARACTERISTICS

Test Frequenz with HP4284A ( equivalent acceptable )
 RDC: QuardTech 1880 Milliohmmeter - Q - HP4342A - SRF - HP4191A

IDC Max: Determined when superimposed DC current is decreased 10% against its initial value

• Operating Temperature : -40°C ~ +105°C

• Storage Temperature : -40°C ~ +105°C

Soldering Methods: Vapor Phase, Infrared Reflow
Resistance to soldering heat: 260°C for 10 seconds

• Solvent resistance : Conforms to MIL-STD-202E

#### **ELECTRICAL SPECIFICATIONS**

Properties	Test conditions		Value	Unit	Tol.
Inductance		L	1,5	mH	see Site 2
Q factor		Q	35		min.
DC-resistance		DCR typ.		Ω	typ.
DC-resistance		DCR max.	5,30	Ω	max.
Self-Res. Freq.		SRF		kHz	min.
Test-Freq.			100	kHz	
Rated Current		IDC	8	mA	max.
Saturation Current		Isat		mA	typ.

1. This electronic component is meant to be used in general electronic equipment. Before the incorporation SMT POWER WOUND of this component into any equipment with higher and more reliable requirements such as aviation, CHIP INDUCTOR aerospace, submarine, nuclear control, transportation, transportation signal, disaster prevention, medical, public information network, etc. or if there is a possibility of injuries or damages to the human body, Edcon -Components must be informed before the stage of design-in. Evaluation checks for safety have to be Part No.: S20002-152 performed on each electronic components used in electrical circuits that require high safety and reliability functions. Customer: DRW: Chang CHKD Young MATL: Chu Chi DATE 16.06.2009 APPD: **FINISH** Vienna 1 from 2 Pong Sheet



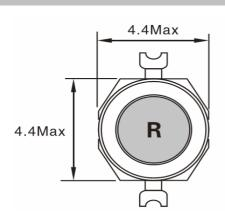


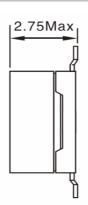


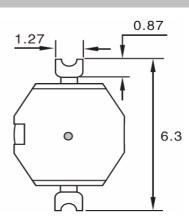


#### **TECHNICAL INFORMATIONS**

### Dimensions ( mm )







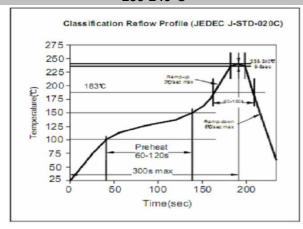
#### **Ordering Information**

N = 30%

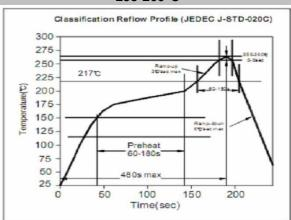
Serie and Range			
\$20002-152			

Tolerance	ROHS	Packing		
M	R	TR		
<b>K</b> = 10%	R = ROHS	<b>BU</b> = Bulk Ware		
M = 20%	N = non ROHS	TR = Tape Reel		

## Soldering Profile for Lead Free Soldering 235-240°C



## Soldering Profile for Lead Free Soldering 255-260°C



1. This electronic component is meant to be used in general electronic equipment. Before the incorporation of this component into any equipment with higher and more reliable requirements such as aviation, aerospace, submarine, nuclear control, transportation, transportation signal, disaster prevention, medical, public information network, etc. or if there is a possibility of injuries or damages to the human body, Edcon—Components must be informed before the stage of design-in. Evaluation checks for safety have to be performed on each electronic components used in electrical circuits that require high safety and reliability

functions.

# SMT POWER WOUND CHIP INDUCTOR

Part No.: **\$20002-152** 

Customer:

DRW: Chang CHKD Young MATL: Chu Chi DATE 16.06.2009
APPD: Pong FINISH Vienna Sheet 2 from 2