



DISCRIPTION

FEATURES

Multilayer ceramic structure Closed magnetic circuit Avoids crosstalk Excellent solderability High reliability


OPTIONS

Tape & Reel is Standard (Qty: 4.000 Pcs) Bulk Packing Available for smaller quantites Tolerance: K=10%, M=20% is Standard, tighter Tolerance available (MOQ on request)

APPLICATIONS

VCRs Mobile Radios Cordless Telephones Modems Global Position Systems Wirless Communications Equipment Network Systems Computer Products

APPROVAL



PHYSICAL CHARACTERISTICS

- Testing : (Equivalents acceptable) Inductance & Q-HP4195A + HP41951 DCR : VOAC-7412 ; SRF : HP8753C
- Solderability : 90% of the terminal Electrode shall be covered Preheat : 260°C ± 5°C for 160 second Solder : H63AA Eutectic Solder ; Flux : Rusin, DIP for 5 seconds ± 1 second
- Thermal Shock : Inductance shall be within ± 5% of initial value nd Q shall be of initial value when temperature is -40°C and 85°C for 30 min. for each 100 cycles
- Operating Temperature : -25°C ~ 85°C
- Storage Temperature : -40°C ~ 85°C

Properties	Test conditions		Value	Unit	Tol.
Inductance		L	8,2	μH	see Site 3
Q factor		Q	50		min.
DC-resistance		DCR typ.		Ω	typ.
DC-resistance		DCR max.	0,70	Ω	max.
Self-Res. Freq.		SRF	105	Mhz	min.
Test-Freq.			4	Mhz	
Rated Current		IDC	400	mA	max.
Saturation Current		Isat		mA	typ.


ELECTRICAL SPECIFICATIONS

1. This electronic component is meant to be used in general electronic equipment. Before the incorporation of this component into any equipment with higher and more reliable requirements such as aviation, aerospace, submarine, nuclear control, transportation, transportation signal, disaster prevention, medical,					SMT Multi-Layer Ceramic Chip Inductors		
public information network, etc. or if there is a possibility of injuries or damages to the human body, Edcon -Components must be informed before the stage of design-in. Evaluation checks for safety have to be					Part No.:	S11008-8R2	
performed on each electronic components used in electrical circuits that require high safety and reliability functions.					Customer:		
DRW:	Chang	CHKD	Young	MATL:	Chu Chi	DATE	08.06.2009
APPD:	Pong			FINISH	Vienna	Sheet	1 from 2

www.edcon-components.com

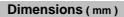
Copyright by EDCON-COMPONENTS

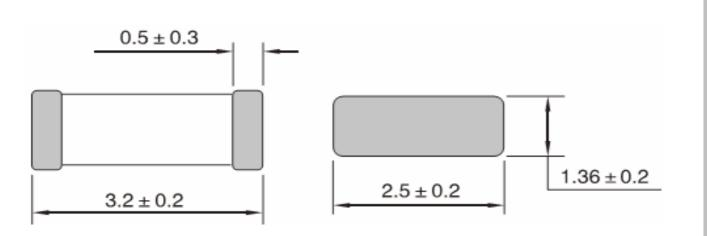
email: info@edcon-components.com





TECHNICAL INFORMATIONS





Ordering Information

Serie and Range	Tolerance	ROHS	Packing	
S11008-8R2	К	R	TR	
	K = 10%	R = ROHS	BU = Bulk Ware	
	M = 20%	N = non ROHS	TR = Tape Reel	

N = 30%

1. This electronic component is meant to be used in general electronic equipment. Before the incorporation of this component into any equipment with higher and more reliable requirements such as aviation, aerospace, submarine, nuclear control, transportation, transportation signal, disaster prevention, medical,					SMT Multi-Layer Ceramic Chip Inductors		
public information network, etc. or if there is a possibility of injuries or damages to the human body, Edcon -Components must be informed before the stage of design-in. Evaluation checks for safety have to be						Part No.: S11008-8R2	
performed on each electronic components used in electrical circuits that require high safety and reliability functions.					Customer:		
DRW:	Chang	CHKD	Young	MATL:	Chu Chi	DATE	08.06.2009
APPD:	Pong			FINISH	Vienna	Sheet	2 from 2
Copyright by EDCON-COMPONENTS							

www.edcon-components.com

email: info@edcon-components.com