



DISCRIPTION

FEATURES

Ferrite High frequency design Excellent Q values Excellent SRF High reliability Excellent thermal stability

OPTIONS

Tape & Reel is Standard (Qty: 3.000 Pcs) Bulk Packing Available for smaller quantites Tolerance: J = 5% and K=10% is Standard, tighter Tolerance available (MOQ on request)

APPLICATIONS

Modems Mobile Radios Cordless Telephones Global Positioning Systems Telecommunications Systems

PHYSICAL CHARACTERISTICS

- Testing : (Equivalents acceptable) Inductance & Q-HP4191A + HP4291A SRF : HP8553B ; RDC : 25°C
- Operating Temperature : -55°C ~ 85°C
- Pad metalization : Silver-nickel with 90/10 solder
- Solder methods : Wave, Reflow, Vapor Phase
- Solderability : Max 260°C for 10 seconds
- Marking : EIA color code

ELECTRICAL SPECIFICATIONS

Properties	Test conditions		Value	Unit	Tol.
Inductance		L	150	μH	see Site 2
Q factor		Q	15		min.
DC-resistance		DCR typ.		Ω	typ.
DC-resistance		DCR max.	8,2	Ω	max.
Self-Res. Freq.		SRF	4,5	Mhz	min.
Test-Freq.			0,796	Mhz	
Rated Current		IDC	80	mA	max.
Saturation Current		Isat		mA	typ.

 This electronic component is meant to be used in general electronic equipment. Before the incorporation of this component into any equipment with higher and more reliable requirements such as aviation, aerospace, submarine, nuclear control, transportation, transportation signal, disaster prevention, medical, public information network, etc. or if there is a possibility of injuries or damages to the human body, Edcon 						SMT WIF CHIP IN		
	must be informed lach electronic com					Part No.:	S12	2008-151
penonned on ea		funct		at require high sar		Customer:		
DRW:	Chang	CHKD	Young	MATL:	Chu Chi	DATE		09.06.2009
APPD:	Pong			FINISH	Vienna	Sheet		1 from 2

www.edcon-components.com

email: info@edcon-components.com

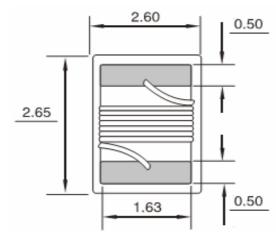
Copyright by EDCON-COMPONENTS

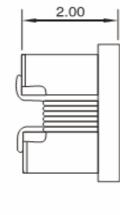


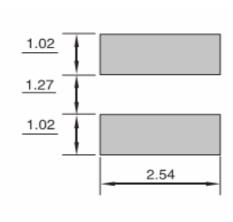


TECHNICAL INFORMATIONS

Dimensions (mm)



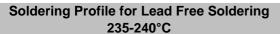


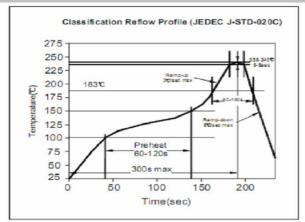


Ordering Information

Serie and Range S12008-151

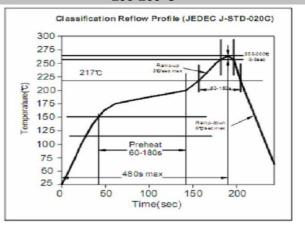
Tolerance	ROHS	Packing		
К	R	TR		
J = 5%	R = ROHS	BU = Bulk Ware		
K = 10%	N = non ROHS	TR = Tape Reel		
M = 20%				
N = 30%				





www.edcon-components.com

Soldering Profile for Lead Free Soldering 255-260°C



 This electronic component is meant to be used in general electronic equipment. Before the incorporation of this component into any equipment with higher and more reliable requirements such as aviation, aerospace, submarine, nuclear control, transportation, transportation signal, disaster prevention, medical, public information network, etc. or if there is a possibility of injuries or damages to the human body, Edcon 						SMT WIRE-WOUND CHIP INDUCTORS		
-Components must be informed before the stage of design-in. Evaluation checks for safety have to be performed on each electronic components used in electrical circuits that require high safety and reliability					Part No.:	S12008-151		
functions.					Customer:			
DRW:	Chang	CHKD	Young	MATL:	Chu Chi	DATE	09.06.2009	
APPD:	Pong			FINISH	Vienna	Sheet	2 from 2	

Copyright by EDCON-COMPONENTS

email: info@edcon-components.com