







DISCRIPTION

FEATURES

Ceramic Core
High frequency design
Excellent Q values
Excellent SRF
High reliability
Excellent thermal stability

OPTIONS

Tape & Reel is Standard (Qty: 3.000 Pcs)
Bulk Packing Available for smaller quantites
Tolerance: J = 5% and K=10% is Standard,
tighter Tolerance available (MOQ on request)

APPLICATIONS

Modems
Mobile Radios
Cordless Telephones
Global Positioning Systems
Telecommunications Systems

PHYSICAL CHARACTERISTICS

Testing: (Equivalents acceptable) Inductance & Q-HP4191A + HP4291A

SRF: HP8553B; RDC: 25°C

Operating Temperature : Ceramic -55°C ~ 125°C
 Pad metalization : Tungsten-nickel with gold flash
 Solder methods : Wave, Reflow, Vapor Phase
 Solderability : Max 260°C for 10 seconds

• Marking : EIA color code

ELECTRICAL SPECIFICATIONS

Properties	Test conditions		Value	Unit	Tol.
Inductance		L	8,2	nH	see Site 2
Q factor		Q	40		min.
DC-resistance		DCR typ.		Ω	typ.
DC-resistance		DCR max.	0,070	Ω	max.
Self-Res. Freq.		SRF	5500	Mhz	min.
Test-Freq.			1000	Mhz	
Rated Current		IDC	1000	mA	max.
Saturation Current		Isat		mA	typ.

SMT WIRE-WOUND 1. This electronic component is meant to be used in general electronic equipment. Before the incorporation **CERAMIC CHIP** of this component into any equipment with higher and more reliable requirements such as aviation, aerospace, submarine, nuclear control, transportation, transportation signal, disaster prevention, medical, **INDUCTORS** public information network, etc. or if there is a possibility of injuries or damages to the human body, Edcon -Components must be informed before the stage of design-in. Evaluation checks for safety have to be Part No .: S12005-8N2 performed on each electronic components used in electrical circuits that require high safety and reliability functions. Customer: DRW: Chang CHKD Young MATL: Chu Chi DATE 09.06.2009 APPD: **FINISH** Vienna 1 from 2 Pong Sheet





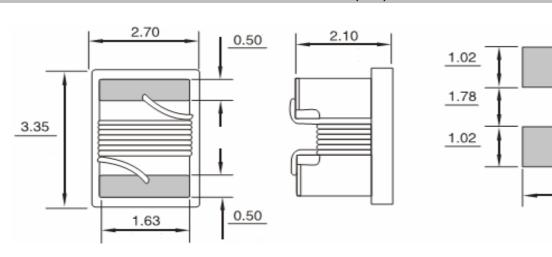




2.54

TECHNICAL INFORMATIONS

Dimensions (mm)



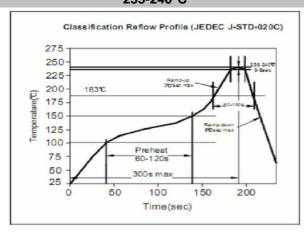
Ordering Information

Seri	ie and	Range	
S12005-8N2			

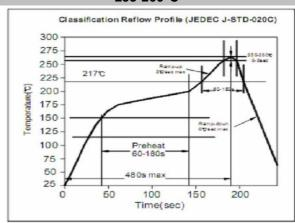
Tolerance	ROHS	Packing	
K	R	TR	

J = 5%	R = ROHS	BU = Bulk Ware
K = 10%	N = non ROHS	TR = Tape Reel
M = 20%		
N = 30%		

Soldering Profile for Lead Free Soldering 235-240°C



Soldering Profile for Lead Free Soldering 255-260°C



1. This electronic component is meant to be used in general electronic equipment. Before the incorporation of this component into any equipment with higher and more reliable requirements such as aviation, aerospace, submarine, nuclear control, transportation, transportation signal, disaster prevention, medical, public information network, etc. or if there is a possibility of injuries or damages to the human body, Edcon—Components must be informed before the stage of design-in. Evaluation checks for safety have to be performed on each electronic components used in electrical circuits that require high safety and reliability

functions.

SMT WIRE-WOUND CERAMIC CHIP INDUCTORS

Part No.: **\$12005-8N2**

Customer:

DRW: Chang CHKD Young MATL: Chu Chi DATE 09.06.2009
APPD: Pong FINISH Vienna Sheet 2 from 2