



### DISCRIPTION

# **FEATURES**

Ceramic Core High frequency design Excellent Q values Excellent SRF High reliability Excellent thermal stability

# **OPTIONS**

Tape & Reel is Standard (Qty: 3.000 Pcs) Bulk Packing Available for smaller quantites Tolerance: J = 5% and K=10% is Standard, tighter Tolerance available (MOQ on request)

### **APPLICATIONS**

Modems Mobile Radios Cordless Telephones Global Positioning Systems Telecommunications Systems

# **PHYSICAL CHARACTERISTICS**

- Testing : (Equivalents acceptable ) Inductance & Q-HP4191A + HP41951 SRF : HP8753B ; RDC : 25°C
- Operating Temperature : Ceramic -55°C ~ 125°C
- Pad metalization : Tungsten-nickel with gold flash
- Solder methods : Wave, Reflow, Vapor Phase
- Solderability : Max 260°C for 10 seconds
- Marking : EIA color code

#### **ELECTRICAL SPECIFICATIONS**

Properties	Test conditions		Value	Unit	Tol.
Inductance		L	470	nH	see Site 2
Q factor		Q	33		min.
DC-resistance		DCR typ.		Ω	typ.
DC-resistance		DCR max.	1,760	Ω	max.
Self-Res. Freq.		SRF	375	Mhz	min.
Test-Freq.			100	Mhz	
Rated Current		IDC	250	mA	max.
Saturation Current		Isat		mA	typ.

<ol> <li>This electronic component is meant to be used in general electronic equipment. Before the incorporation of this component into any equipment with higher and more reliable requirements such as aviation, aerospace, submarine, nuclear control, transportation, transportation signal, disaster prevention, medical, public information network, etc. or if there is a possibility of injuries or damages to the human body, Edcon</li> </ol>						SMT WIRE-WOUND CERAMIC CHIP INDUCTORS		
-Components must be informed before the stage of design-in. Evaluation checks for safety have to be performed on each electronic components used in electrical circuits that require high safety and reliability						Part No.:	S12	2003-R47
functions.						Customer:		
DRW:	Chang	CHKD	Young	MATL:	Chu Chi	DATE		09.06.2009
APPD:	Pong			FINISH	Vienna	Sheet		1 from 2

www.edcon-components.com

email: info@edcon-components.com

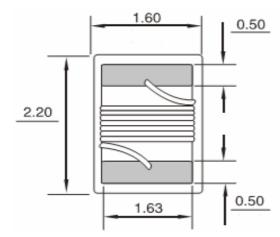
Copyright by EDCON-COMPONENTS

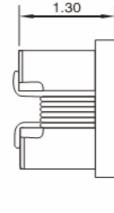


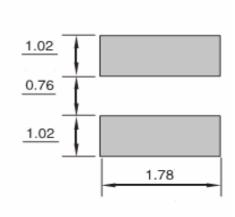


## **TECHNICAL INFORMATIONS**

#### Dimensions (mm)





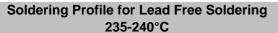


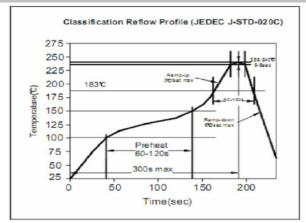
**Ordering Information** 

Serie and Range

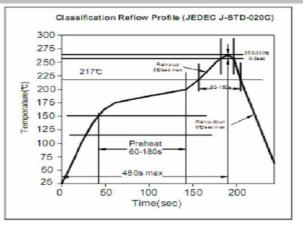
S12003-R47

Tolerance	ROHS	Packing		
К	R	TR		
<b>J</b> = 5%	<b>R =</b> ROHS	BU = Bulk Ware		
<b>K</b> = 10%	N = non ROHS	<b>TR =</b> Tape Reel		
<b>M</b> = 20%				
<b>N</b> = 30%				





Soldering Profile for Lead Free Soldering 255-260°C



<ol> <li>This electronic component is meant to be used in general electronic equipment. Before the incorporation of this component into any equipment with higher and more reliable requirements such as aviation, aerospace, submarine, nuclear control, transportation, transportation signal, disaster prevention, medical, public information network, etc. or if there is a possibility of injuries or damages to the human body, Edcon</li> </ol>						SMT WIRE-WOUND CERAMIC CHIP INDUCTORS		
				ation checks for sa		Part No.:	S12003-R47	
performed on each electronic components used in electrical circuits that require high safety and reliability functions.					Customer:			
DRW:	Chang	CHKD	Young	MATL:	Chu Chi	DATE	09.06.2009	
APPD:	Pong			FINISH	Vienna	Sheet	2 from 2	

Copyright by EDCON-COMPONENTS

www.edcon-components.com

email: info@edcon-components.com