



DISCRIPTION

FEATURES

Multilayer ceramic structure Closed magnetic circuit Avoids crosstalk Excellent solderability High reliability

OPTIONS

Tape & Reel is Standard (Qty: 4.000 Pcs) Bulk Packing Available for smaller quantites Tolerance: K=10%, M=20% is Standard, tighter Tolerance available (MOQ on request)

APPLICATIONS

VCRs Mobile Radios Cordless Telephones Modems Global Position Systems Wirless Communications Equipment Network Systems Computer Products

APPROVAL



PHYSICAL CHARACTERISTICS

- Testing : (Equivalents acceptable) Inductance & Q-HP4195A + HP41951 DCR : VOAC-7412 ; SRF : HP8753C
- Solderability : 90% of the terminal Electrode shall be covered Preheat : 260°C ± 5°C for 160 second Solder : H63AA Eutectic Solder ; Flux : Rusin, DIP for 5 seconds ± 1 second
- Thermal Shock : Inductance shall be within ± 5% of initial value nd Q shall be of initial value when temperature is -40°C and 85°C for 30 min. for each 100 cycles
- Operating Temperature : -25°C ~ 85°C
- Storage Temperature : -40°C ~ 85°C

Properties	Test conditions		Value	Unit	Tol.
Inductance		L	2,7	μH	see Site 2
Q factor		Q	50		min.
DC-resistance		DCR typ.		Ω	typ.
DC-resistance		DCR max.	0,40	Ω	max.
Self-Res. Freq.		SRF	185	Mhz	min.
Test-Freq.			10	Mhz	
Rated Current		IDC	500	mA	max.
Saturation Current		Isat		mA	typ.

ELECTRICAL SPECIFICATIONS

 This electronic component is meant to be used in general electronic equipment. Before the incorporation of this component into any equipment with higher and more reliable requirements such as aviation, aerospace, submarine, nuclear control, transportation, transportation signal, disaster prevention, medical, public information network, etc. or if there is a possibility of injuries or damages to the human body, Edcon –Components must be informed before the stage of design-in. Evaluation checks for safety have to be 						lulti-Layer hip Inductors	
						Part No.:	S11008-2R7
performed on each electronic components used in electrical circuits that require high safety and reliability functions.					Customer:		
DRW:	Chang	CHKD	Young	MATL:	Chu Chi	DATE	08.06.2009
APPD:	Pong			FINISH	Vienna	Sheet	1 from 2

Copyright by EDCON-COMPONENTS

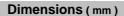
www.edcon-components.com

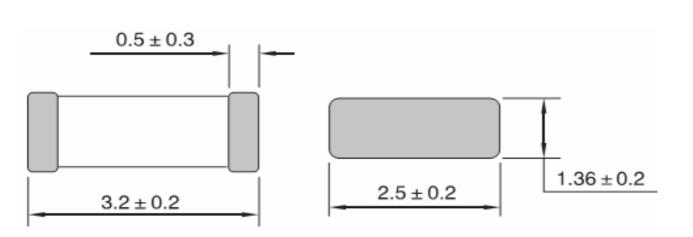
email: info@edcon-components.com





TECHNICAL INFORMATIONS



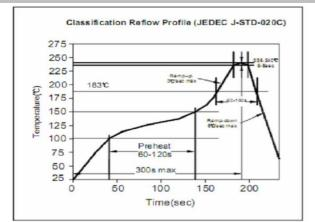


Ordering Information

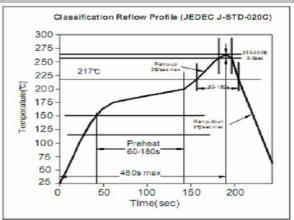
Serie and Range
S11008-2R7

Tolerance	ROHS	Packing		
К	R	TR		
K = 10%	R = ROHS	BU = Bulk Ware		
M = 20%	N = non ROHS	TR = Tape Reel		
N = 30%				

Soldering Profile for Lead Free Soldering 235-240°C



Soldering Profile for Lead Free Soldering 255-260°C



1. This electronic component is meant to be used in general electronic equipment. Before the incorporation of this component into any equipment with higher and more reliable requirements such as aviation, aerospace, submarine, nuclear control, transportation, transportation signal, disaster prevention, medical,				SMT Multi-Layer Ceramic Chip Inductors			
public information network, etc. or if there is a possibility of injuries or damages to the human body, Edcon -Components must be informed before the stage of design-in. Evaluation checks for safety have to be					Part No.:	S11008-2R7	
performed on each electronic components used in electrical circuits that require high safety and reliability functions.					Customer:		
DRW:	Chang	CHKD	Young	MATL:	Chu Chi	DATE	08.06.2009
APPD:	Pong			FINISH	Vienna	Sheet	2 from 2
Conviget by EDCON_COMPONENTS							

www.edcon-components.com

Copyright by EDCON-COMPONENTS

email: info@edcon-components.com