

REACH





Features

Flame Retardant Plastic

Applications

Automatic Control Equipment Communication Equipment Electronic Instruments

Warranty

All specifications must be satisfied after the test (Recovery: 2 to 4 hrs of recovery under the standard condition after the removal from test chamber). 90% min soldering pads shall be with solder (except the edge of pad).

Specifications

Rated Voltage: 3,5Vp-p max. square wave

Operating Voltage: 2~4Vp-p max. duty square wave

Rated Current: 42mA at 3,5Vo-p square wave 1/2 duty square wave 2700Hz

Coil Resistance: $42\Omega + /-5\Omega$ Typical Sound Output: 85B min

Operating Frequency: 2048Hz +/-500Hz Operating Temperature: .-25 $^{\circ}$ to +70 $^{\circ}$ Storage Temperature: .-30 $^{\circ}$ to +85 $^{\circ}$

Weight 1,4gr.

Life Test

Operate the part at 5Vp-p in room temperature continiously for

1000hours

Operating Temperature Driving from -20°to +70℃ withi n 30minutes for 2 cycles

High Temperature: . +80 +/-2 $^{\circ}$ for 96hours Low Temperature: . -30 +/-2 $^{\circ}$ for 96hours

25℃ +/-2℃, 90-95%RH, 5hr>up 55℃ +/-2℃, 90-95% R H, 0,5hr>55℃

Humidity: +/-2℃, 90-95%RH, 5hr>down to 25℃+/-2℃ 90-95%RH, 0,5hr, 10

cycles

Thermal Shock: .-30°C +/-2°C, 30min>+20°C 15min> +80° C +/-2°C

30min> +20℃, 15min 5cycles

Shock 980/s² shock for each 3 mutually perpendicular directions to each of

times by half sine wave

1,5mm with 10 to 50Hz of vibration frequency to each of 3

perpendicular directions for 2hrs.

Drop Test Dropped naturally from 700mm height onto the surface of 10mm thick

wooden board. 2 directions upper and side of the part are to be applied

manufacture under normal operations.

DRW: **CHKD** MATL: Wilson TOLERANCE Mason DATE Jason Wilson 10.06.2010 APPD: **FINISH** Schumi Sheet No. 1 from 4 Jamv

email: info@edcon-components.com

Part No.:

Customer:

THT Magnetic Tranducer

I20018

Vibration



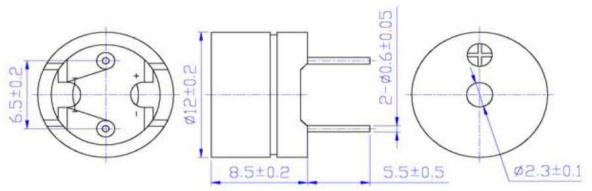


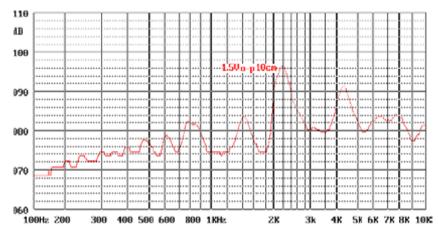




Dimensions (mm)

Characteristics





THT Magnetic Tranducer

Part No.: **I20018**

MATL: DRW: Jason CHKD Wilson Wilson TOLERANCE Mason DATE 10.06.2010 APPD: Schumi FINISH Sheet No. 2 from 4 Jamy

Customer:









Ordering Informations

Serie		Model-No.	ROHS	Package			
100040	1	40405400.0	В	TV			
I20018		12A35422.0	K	ΙΥ			

R = ROHS	TY= Tray
Conform	Packing
N= NON	TU = Tube
ROHS	Packing
Conform	

THT Magnetic Tranducer

Part No.: **I20018**

DRW:	Jason	CHKD	Wilson	MATL:	Wilson	TOLERANCE	Mason	DATE	10.06.2010
APPD:	Schumi			FINISH	Jamy		Shee	t No.	3 from 4

Customer:

email: info@edcon-components.com



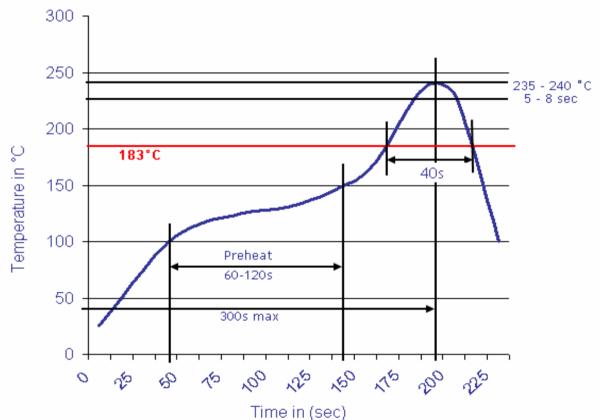






Soldering Profile Curve

Classification Reflow Profile (JEDEC J-STD-020C)



THT Magnetic Tranducer

Part No.: I20018

Customer:

DRW:	Jason	CHKD	Wilson	MATL:	Wilson	TOLERANCE	Mason	DATE	10.06.2010
APPD:	Schumi			FINISH	Jamy		Sheet No.		4 from 4