

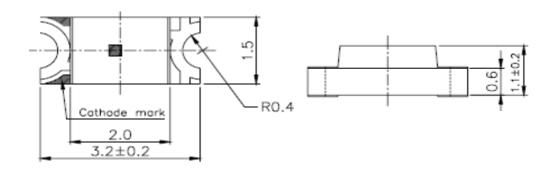


Applications

Interior automotive lighting

 Optical indicators
 Communication Products
 Backlighting
 Toys

Technical Drawing



Recommended Soldering Pattern

<i>Notes :</i> All dimensions in mm tolerance is ± 0.1mm unless otherwise noted.					SMT Top View LED Red			
					Part No.: M11G1008		G1008	
					Custome	er:		
DRW:	Dong	CHKD	Chang	MATL:	Chui	DATE	21.06.2010	
APPD:	Ping			FINISH	Hui	Sheet	1 from 9	

www.edcon-components.com

Copyright by EDCON-COMPONENTS





Absolute Maximum Ratings

Item	Symbol	AlGalnP	Unit
Power Dissipation	P _D		mW
DC Forward Current	I _F		mA
Plused Forward Current	I _{FP} *		mA
Reverse Voltage	V _R		V
Operating Temperature	T _{OP}		°C
Storage Temperature	T _{ST}		°C

* 0.1 msec pulse, 10% duty cycle

Electrcal / Optical Characteristics

 $I_F = 20 \text{mA}$

Ermitting Color		Red					
Material		AlGaInP					
Forward Voltage	typ.	1.9	V _F				
r orward voltage	max.	2.4	V _F				
Wavelength	λD	620	nm				
U	λP	635	nm				
typ.	Δλ		nm				
Color Temperature	min.		K				
	max.		K				
Luminous Intensity *	min.	40	mcd				
Lummous intensity	typ.	80	mcd				
Reverse Current	max.		μA				
Viewing Angle	201/2	120					

* Per NIST standards

					SMT Top View LED Red		
					Part No.: M11G1008		G1008
					Custome	er:	
DRW:	Dong	CHKD	Chang	MATL:	Chui	DATE	21.06.2010
APPD:	Ping			FINISH	Hui	Sheet	2 from 9
			Convright by F		NENTS		

ſ

ıyı РУ





Directive Characteristics

				SMT Top View LED Red				
				Part No.: M11G1008		G1008		
				Custome	er:			
Dong	CHKD	Chang	MATL:	Chui	DATE	21.06.2010		
Ping			FINISH	Hui	Sheet	3 from 9		

DRW: APPD:





Curvs

				SMT Top View LED Red			
				Part No.	Part No.: M11G1008		
				Customer:			
Dong	CHKD	Chang	MATL:	Chui	DATE	21.06.2010	
Ping			FINISH	Hui	Sheet	4 from 9	

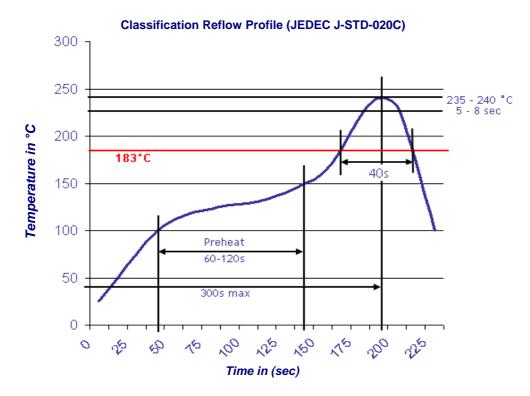
DRW: APPD:





Solder Condition

Lead Free Solder



		SMT Top View LED Red				
		Part No.	Part No.: M11G1008			
		Customer:				
Chang	MATL:	Chui	DATE	21.06.2010		
	FINISH	Hui Sheet 5 from				

Dong

Ping

CHKD

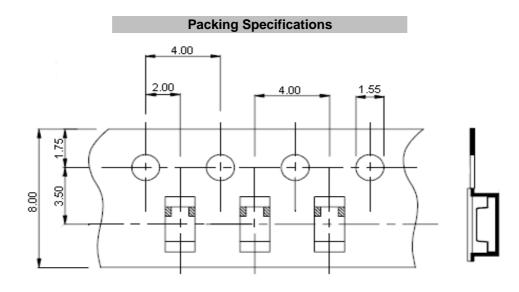
DRW:

APPD:

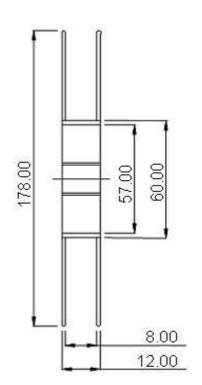
Copyright by EDCON-COMPONENTS

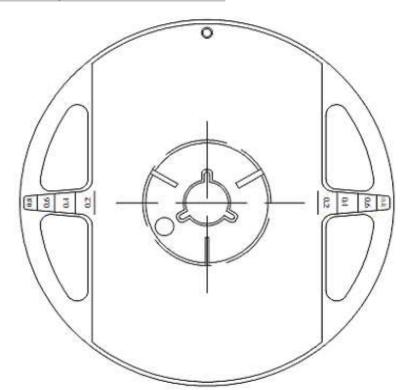






Reel Specifications





					SMT Top View LED Red		
					Part No.: M11G1008		G1008
					Custome	er:	
DRW:	Dong	CHKD	Chang	MATL:	Chui	DATE	21.06.2010
APPD:	Ping			FINISH	Hui	Sheet	6 from 9

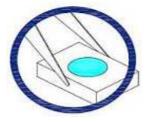




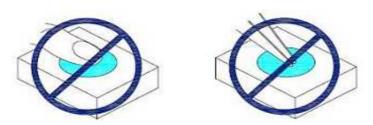
Handling Precautions

Compare to epoxy encapsulant that is hard and brittle, silicone is softer and flexible. Although ist characteristic significantly reduces thermal stress, it is more susceptible to damage by external mechanical force. As a result, special handling precautions need to be observed during assembly using silicone encapsulated LED products. Failure to comply might leads to damage and premature failure of th LED.

1. Handle the component along the side surfaces by using forceps or appropriate tools



2. Do not directly touch or handle the silicone lens surfance. It may damage the internal circuitry.



3. Do not stack together assembled PCBs containing exposed LEDs. Outside impact may scratch the silicone lens or damage the internal circuitry.

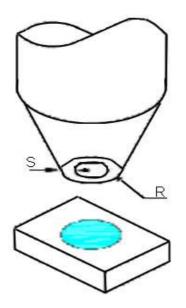


					SMT Top View LED Red		
					Part No.	Part No.: M11G1008	
					Custome	er:	
DRW:	Dong	CHKD	Chang	MATL:	Chui	DATE	21.06.2010
APPD:	Ping			FINISH	Hui	Sheet	7 from 9





- 4. The outer diameter of the TOP LED pickup nozzle should not exceed the size of the LED to prevent air leaks. The inner diameter of the nozzle should be as large as possible.
- 5. A pliable material is suggested for the nozzle tip to avoid scratching or damaging the LED surface during pickup.
- 6. The dimensions of the component must be accurately programmed in the pick-and-place machine to insure precise pickup and avoid damage during production.



	SA	SMT Top View LED Red					
	Part No.	.: M110	G1008				
	Custome	er:					
MATL:	Chui	DATE	21.06.2010				
FINISH	Hui	Sheet	8 from 9				

Dong

Ping

CHKD

DRW:

APPD:

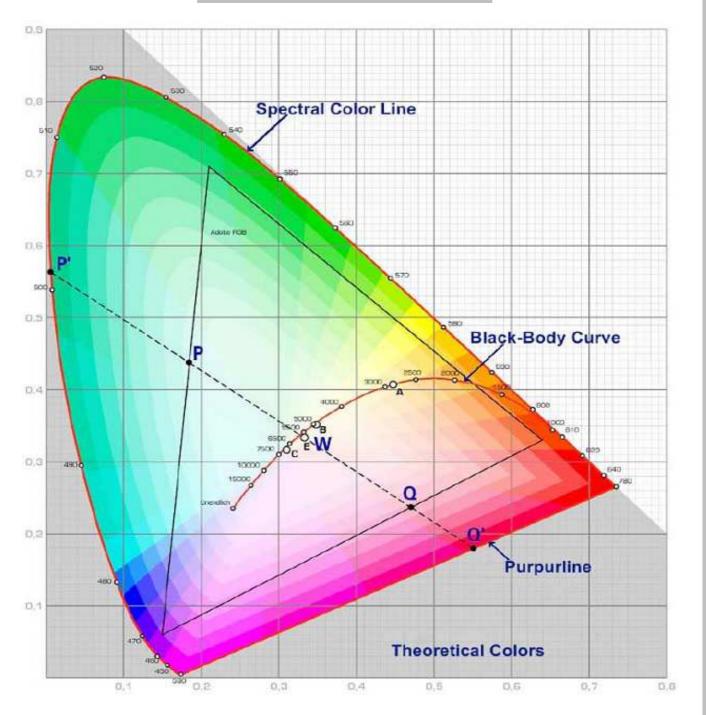
Copyright by EDCON-COMPONENTS

Chang





Color table curve



					SMT Top View LED Red		
					Part No.: M11G1008		G1008
					Custome	er:	
DRW:	Dong	CHKD	Chang	MATL:	Chui	DATE	21.06.2010
APPD:	Ping			FINISH	Hui	Sheet	9 from 9

www.edcon-components.com

Copyright by EDCON-COMPONENTS