



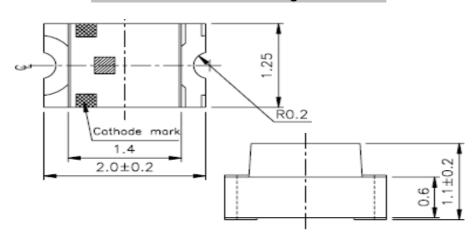




Applications

Interior automotive lighting
 Optical indicators
 Communication Products
 Backlighting
 Toys

Technical Drawing



Recommended Soldering Pattern

Notes:

All dimensions in mm tolerance is ± 0.1 mm unless otherwise noted.

SMT Top View LED Warm White

Part No.: **M11E6024**

DRW:	Dong	CHKD	Chang	MATL:	Chui	DATE	21.06.2010
APPD:	Ping			FINISH	Hui	Sheet	1 from 9









Absolute Maximum Ratings

Item	Symbol	InGaN	Unit
Power Dissipation	P_{D}		mW
DC Forward Current	I _F		mA
Plused Forward Current	I _{FP} *		mA
Reverse Voltage	V_R		V
Operating Temperature	T _{OP}		°C
Storage Temperature	T_{ST}		°C

^{* 0.1} msec pulse, 10% duty cycle

Electrical / Optical Characteristics

 $I_F=20mA$

Ermitting Color		Warm White	
Material		InGaN	
Forward Voltage	typ.	2.9	V_{F}
Torward Voltage	max.	3.5	V_{F}
Wavelength	λD		nm
_	λP		nm
typ.	Δλ		nm
Color Temperature	min.		K
Color remperature	max.		K
Luminous Intensity *	min.	350	mcd
Lummous intensity	typ.	560	mcd
Reverse Current	max.		μA
Viewing Angle	2Θ1/2	120	

^{*} Per NIST standards

SMT Top View LED Warm White

Part No.: **M11E6024**

Customer:

DRW:	Dong	CHKD	Chang	MATL:	Chui	DATE	21.06.2010
APPD:	Ping			FINISH	Hui	Sheet	2 from 9

Copyright by EDCON-COMPONENTS









Directive Characteristics

SMT Top View LED Warm White

Part No.: **M11E6024**

Customer:

DRW:	Dong	CHKD	Chang	MATL:	Chui	DATE	21.06.2010
APPD:	Ping			FINISH	Hui	Sheet	3 from 9

Copyright by EDCON-COMPONENTS









Curvs

SMT Top View LED Warm White

Part No.: **M11E6024**

Customer:

DRW:	Dong	CHKD	Chang	MATL:	Chui	DATE	21.06.2010
APPD:	Ping			FINISH	Hui	Sheet	4 from 9

Copyright by EDCON-COMPONENTS



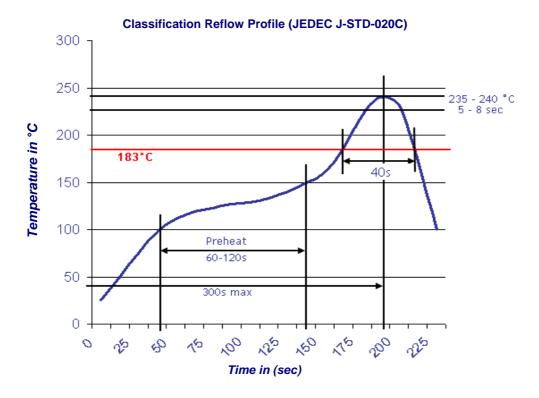






Solder Condition

Lead Free Solder



SMT Top View LED Warm White

Part No.: **M11E6024**

DRW:	Dong	CHKD	Chang	MATL:	Chui	DATE	21.06.2010
APPD:	Ping			FINISH	Hui	Sheet	5 from 9

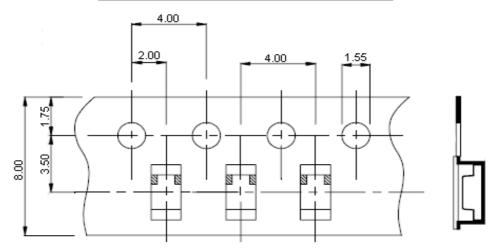




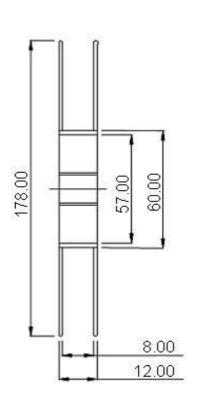


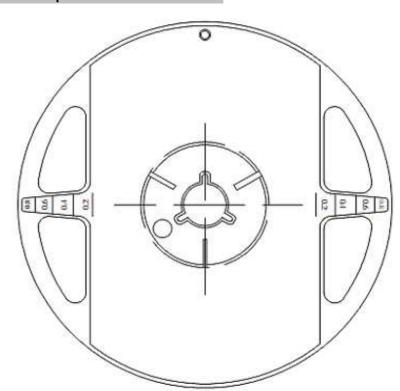


Packing Specifications



Reel Specifications





SMT Top View LED Warm White

Part No.: **M11E6024**

DRW:	Dong	CHKD	Chang	MATL:	Chui	DATE	21.06.2010
APPD:	Ping			FINISH	Hui	Sheet	6 from 9





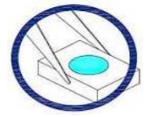




Handling Precautions

Compare to epoxy encapsulant that is hard and brittle, silicone is softer and flexible. Although ist characteristic significantly reduces thermal stress, it is more susceptible to damage by external mechanical force. As a result, special handling precautions need to be observed during assembly using silicone encapsulated LED products. Failure to comply might leads to damage and premature failure of th LED.

1. Handle the component along the side surfaces by using forceps or appropriate tools



2. Do not directly touch or handle the silicone lens surfance. It may damage the internal circuitry.





3. Do not stack together assembled PCBs containing exposed LEDs. Outside impact may scratch the silicone lens or damage the internal circuitry.



SMT Top View LED Warm White

Part No.: **M11E6024**

DRW:	Dong	CHKD	Chang	MATL:	Chui	DATE	21.06.2010
APPD:	Ping			FINISH	Hui	Sheet	7 from 9

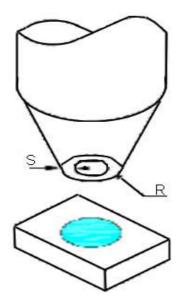








- 4. The outer diameter of the TOP LED pickup nozzle should not exceed the size of the LED to prevent air leaks. The inner diameter of the nozzle should be as large as possible.
- 5. A pliable material is suggested for the nozzle tip to avoid scratching or damaging the LED surface during pickup.
- 6. The dimensions of the component must be accurately programmed in the pick-and-place machine to insure precise pickup and avoid damage during production.



SMT Top View LED Warm White

Part No.: **M11E6024**

DRW:	Dong	CHKD	Chang	MATL:	Chui	DATE	21.06.2010
APPD:	Ping			FINISH	Hui	Sheet	8 from 9

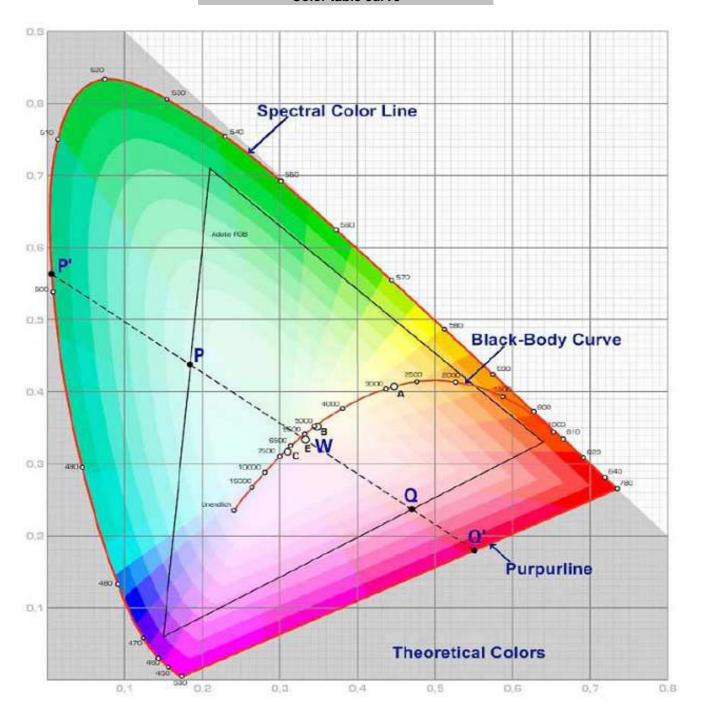








Color table curve



SMT Top View LED Warm White

Part No.: **M11E6024**

DRW:	Dong	CHKD	Chang	MATL:	Chui	DATE	21.06.2010
APPD:	Ping			FINISH	Hui	Sheet	9 from 9