

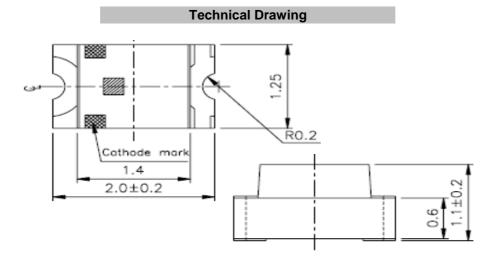


# Applications

Interior automotive lighting

 Optical indicators
 Communication Products
 Backlighting

 Toys



**Recommended Soldering Pattern** 

Notes	All dimensions	s in mm tolerar ss otherwise n	SA	IT Top View L Green	ED		
					Part No.	.: M11E	E6016
					Custome	er:	
DRW:	Dong	CHKD	Chang	MATL:	Chui	DATE	21.06.2010
APPD:	Ping			FINISH	Hui	Sheet	1 from 9

www.edcon-components.com

Copyright by EDCON-COMPONENTS

email: info@edcon-components.com





## Absolute Maximum Ratings

ltem	Symbol	AlGaInP	Unit
Power Dissipation	PD		mW
DC Forward Current	I <sub>F</sub>		mA
Plused Forward Current	I <sub>FP</sub> *		mA
Reverse Voltage	V <sub>R</sub>		V
Operating Temperature	T <sub>OP</sub>		°C
Storage Temperature	T <sub>ST</sub>		°C

\* 0.1 msec pulse, 10% duty cycle

## **Electrcal / Optical Characteristics**

I<sub>F</sub>=20mA

Ermitting Color		Green					
Material		AlGalnP					
Forward Voltage	typ.	1.9	V <sub>F</sub>				
Forward voltage	max.	2.4	V <sub>F</sub>				
Wavelength	λD	565	nm				
-	λP	575	nm				
typ.	Δλ		nm				
Color Temperature	min.		K				
Color remperature	max.		K				
Luminous Intensity *	min.	10	mcd				
Lumnous mensity	typ.	30	mcd				
Reverse Current	max.		μA				
Viewing Angle	201/2	120					

\* Per NIST standards

					SA	IT Top View L Green	ED
					Part No.	Part No.: <b>M11E6016</b>	
					Custome	er:	
DRW:	Dong	CHKD	Chang	MATL:	Chui	DATE	21.06.2010
APPD:	Ping			FINISH	Hui	Sheet	2 from 9
			Copyright by F	DCON-COMPC	NENTS		

ſ

byright by EDCON-COMPONENTS





**Directive Characteristics** 

			SMT Top View LED Green			
			Part No.	Part No.: <b>M11E6016</b>		
			Custome	er:		
CHKD	Chang	MATL:	Chui	DATE	21.06.2010	
		FINISH	Hui	Sheet	3 from 9	
	Convright by E		NENTS			

Dong Ping

DRW:

APPD:

Copyright by EDCON-COMPONENTS





Curvs

		SMT Top View LED Green				
		Part No.	Part No.: <b>M11E6016</b>			
		Custome	er:			
Chang	MATL:	Chui	DATE	21.06.2010		
	FINISH	Hui	Sheet	4 from 9		

www.edcon-components.com

Dong

Ping

DRW:

APPD:

CHKD

Copyright by EDCON-COMPONENTS

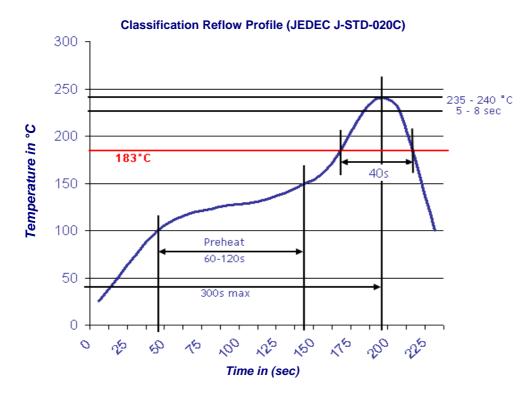
email: info@edcon-components.com





#### **Solder Condition**

### Lead Free Solder



	SMT Top View LED Green				
	Part No.: <b>M11E6016</b>		E6016		
	Custome	er:			
MATL:	Chui	DATE	21.06.2010		
FINISH	Hui	Sheet	5 from 9		

Dong

Ping

CHKD

DRW:

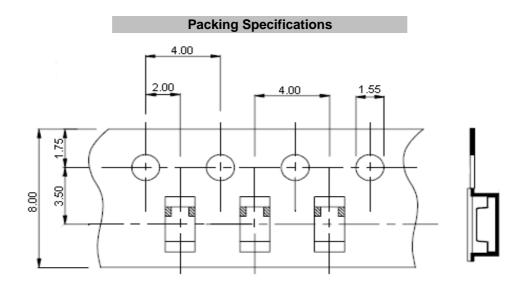
APPD:

Copyright by EDCON-COMPONENTS

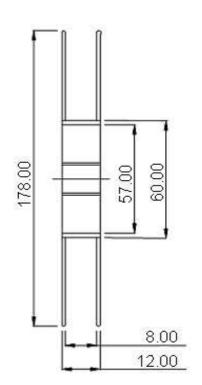
Chang

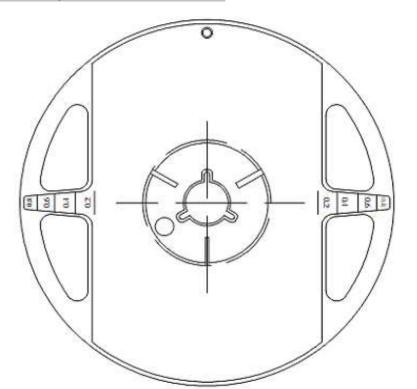






**Reel Specifications** 





					SMT Top View LED Green		
					Part No.: <b>M11E6016</b>		E6016
					Custome	er:	
DRW:	Dong	CHKD	Chang	MATL:	Chui	DATE	21.06.2010
APPD:	Ping			FINISH	Hui	Sheet	6 from 9

Copyright by EDCON-COMPONENTS

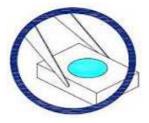




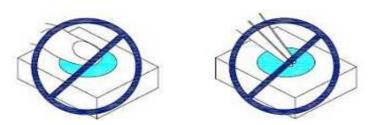
#### Handling Precautions

Compare to epoxy encapsulant that is hard and brittle, silicone is softer and flexible. Although ist characteristic significantly reduces thermal stress, it is more susceptible to damage by external mechanical force. As a result, special handling precautions need to be observed during assembly using silicone encapsulated LED products. Failure to comply might leads to damage and premature failure of th LED.

1. Handle the component along the side surfaces by using forceps or appropriate tools



2. Do not directly touch or handle the silicone lens surfance. It may damage the internal circuitry.



3. Do not stack together assembled PCBs containing exposed LEDs. Outside impact may scratch the silicone lens or damage the internal circuitry.



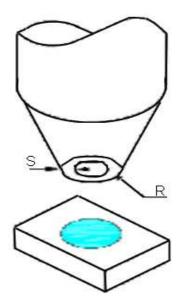
					SMT Top View LED Green		
					Part No.: <b>M11E6016</b>		E6016
					Custome	er:	
DRW:	Dong	CHKD	Chang	MATL:	Chui	DATE	21.06.2010
APPD:	Ping			FINISH	Hui	Sheet	7 from 9

Copyright by EDCON-COMPONENTS





- 4. The outer diameter of the TOP LED pickup nozzle should not exceed the size of the LED to prevent air leaks. The inner diameter of the nozzle should be as large as possible.
- 5. A pliable material is suggested for the nozzle tip to avoid scratching or damaging the LED surface during pickup.
- 6. The dimensions of the component must be accurately programmed in the pick-and-place machine to insure precise pickup and avoid damage during production.



	SMT Top View LED Green				
	Part No.	.: M11I	E6016		
	Custome	er:			
MATL:	Chui	DATE 21.06.20			
FINISH	Hui	Sheet	8 from 9		

Dong

Ping

CHKD

DRW:

APPD:

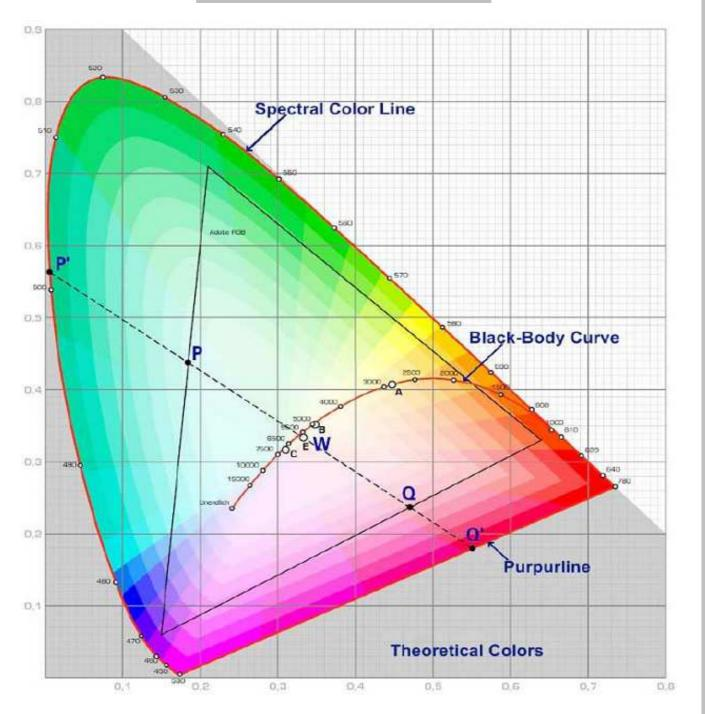
Copyright by EDCON-COMPONENTS

Chang





Color table curve



					SMT Top View LED Green			
					Part No.: <b>M11E6016</b>		E6016	
					Custome	er:		
DRW:	Dong	CHKD	Chang	MATL:	Chui	DATE	21.06.2010	
APPD:	Ping			FINISH	Hui	Sheet	9 from 9	

www.edcon-components.com

Copyright by EDCON-COMPONENTS

email: info@edcon-components.com