



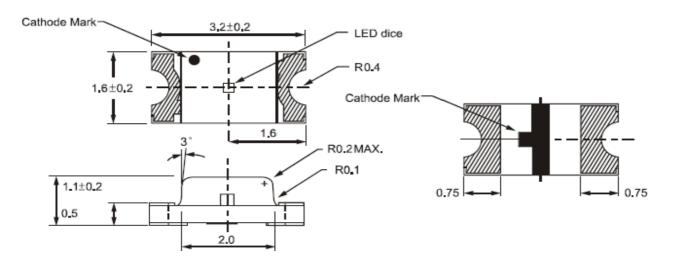




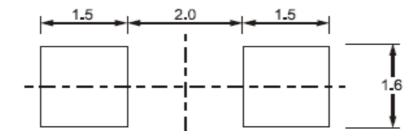
Applications

- Interior automotive lighting
 Optical indicators
 Communication Products
 Backlighting
 - Backlighting - Toys

Technical Drawing



Recommended Soldering Pattern



Notes:

All dimensions in mm tolerance is \pm 0.1mm unless otherwise noted.

SMT Chip LED Red

Part No.: **M11F6001**

DRW:	Dong	CHKD	Chang	MATL:	Chui	DATE	04.12.2009
APPD:	Ping			FINISH	Hui	Sheet	1 from 9









Absolute Maximum Ratings

Ta=25°C

Item	Symbol	GaAlAs / GaAs	Unit
Power Dissipation	P_{D}		mW
DC Forward Current	I _F	30	mA
Plused Forward Current	I _{FP} *	100	mA
Reverse Voltage	V_R	5	V
Operating Temperature	T _{OP}	-25 to 80	°C
Storage Temperature	T_{ST}	-30 to 85	°C

^{* 0.1} msec pulse, 10% duty cycle

Electrcal / Optical Characteristics

I_F=20mA Ta=25°C

Ermitting Color		Red	
Material		GaAlAs / GaAs	
Forward Voltage	typ.	1.7	V_{F}
Forward voilage	max.	2.6	V_{F}
Wavelength	λD	643	nm
_	λP	660	nm
typ.	Δλ		nm
Color Temperature	min.		K
Color remperature	max.		K
Luminous Intensity *	min.	5.5	mcd
Lummous intensity	typ.	15	mcd
Reverse Current	max.		μA
Viewing Angle	2Θ1/2	120	

^{*} Per NIST standards

SMT Chip LED Red

Part No.: **M11F6001**

Customer:

DRW:	Dong	CHKD	Chang	MATL:	Chui	DATE	04.12.2009
APPD:	Ping			FINISH	Hui	Sheet	2 from 9

Copyright by EDCON-COMPONENTS









Directive Characteristics

SMT Chip LED Red

Part No.: **M11F6001**

Customer:

DRW:	Dong	CHKD	Chang	MATL:	Chui	DATE	04.12.2009
APPD:	Ping			FINISH	Hui	Sheet	3 from 9

Copyright by EDCON-COMPONENTS









Curvs

SMT Chip LED Red

Part No.: **M11F6001**

Customer:

DRW:	Dong	CHKD	Chang	MATL:	Chui	DATE	04.12.2009
APPD:	Ping			FINISH	Hui	Sheet	4 from 9

Copyright by EDCON-COMPONENTS



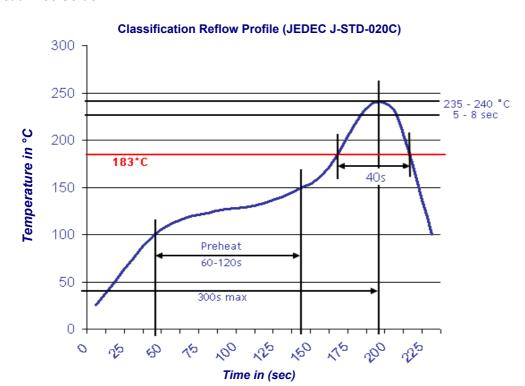






Solder Condition

Lead Free Solder



SMT Chip LED Red

Part No.: **M11F6001**

DRW:	Dong	CHKD	Chang	MATL:	Chui	DATE	04.12.2009
APPD:	Ping			FINISH	Hui	Sheet	5 from 9

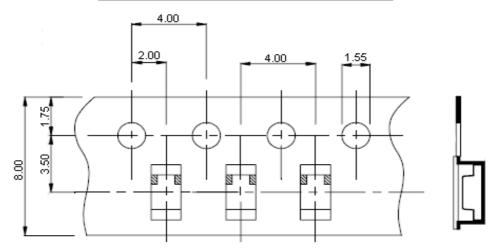




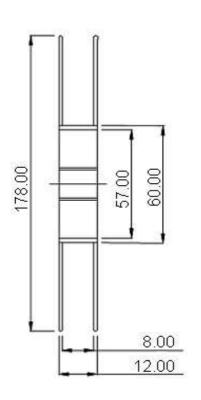


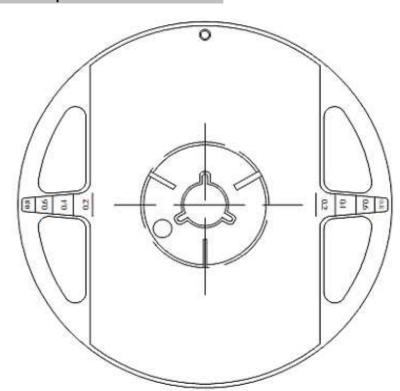


Packing Specifications



Reel Specifications





SMT Chip LED Red

Part No.: **M11F6001**

DRW:	Dong	CHKD	Chang	MATL:	Chui	DATE	04.12.2009
APPD:	Ping			FINISH	Hui	Sheet	6 from 9





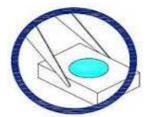




Handling Precautions

Compare to epoxy encapsulant that is hard and brittle, silicone is softer and flexible. Although ist characteristic significantly reduces thermal stress, it is more susceptible to damage by external mechanical force. As a result, special handling precautions need to be observed during assembly using silicone encapsulated LED products. Failure to comply might leads to damage and premature failure of th LED.

1. Handle the component along the side surfaces by using forceps or appropriate tools



2. Do not directly touch or handle the silicone lens surfance. It may damage the internal circuitry.





3. Do not stack together assembled PCBs containing exposed LEDs. Outside impact may scratch the silicone lens or damage the internal circuitry.



SMT Chip LED Red

Part No.: **M11F6001**

DRW:	Dong	CHKD	Chang	MATL:	Chui	DATE	04.12.2009
APPD:	Ping			FINISH	Hui	Sheet	7 from 9

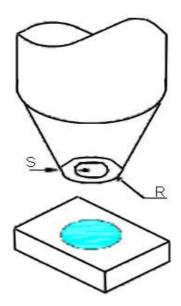








- 4. The outer diameter of the TOP LED pickup nozzle should not exceed the size of the LED to prevent air leaks. The inner diameter of the nozzle should be as large as possible.
- 5. A pliable material is suggested for the nozzle tip to avoid scratching or damaging the LED surface during pickup.
- 6. The dimensions of the component must be accurately programmed in the pick-and-place machine to insure precise pickup and avoid damage during production.



SMT Chip LED Red

Part No.: **M11F6001**

DRW:	Dong	CHKD	Chang	MATL:	Chui	DATE	04.12.2009
APPD:	Ping			FINISH	Hui	Sheet	8 from 9

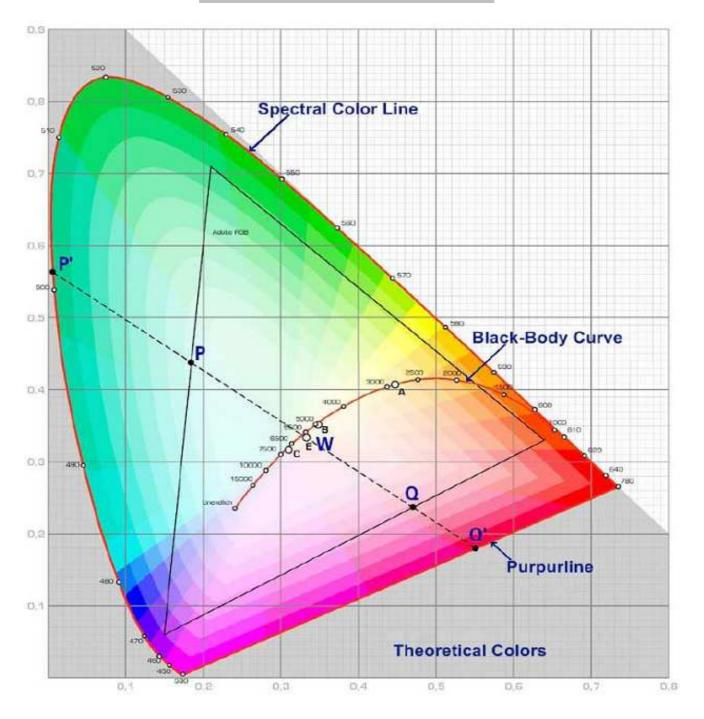








Color table curve



SMT	Chip	LED
	Red	

Part No.: **M11F6001**

DRW:	Dong	CHKD	Chang	MATL:	Chui	DATE	04.12.2009
APPD:	Ping			FINISH	Hui	Sheet	9 from 9