







#### DISCRIPTION

#### **FEATURES**

To be high saturation for surface mounting. Surface mount inductor with high current rating. Low resistance to keep power loss minimum.

#### **OPTIONS**

Tape & Reel is Standard Tolerance: M=20% is Standard, Tighter Tolerances Available

#### **APPLICATIONS**

Excellent as VTR, OA equipment, LCD telecision sets, notebook PC, portable communication equipments, DC/DC converters

### PHYSICAL CHARACTERISTICS

- Inductance is measured by LCR-meter 4284A (HP) or equivalent.
- DC Resistance is measured by HP4338B Milliohms Meter or equivalent.
- Rated current is measured by LCR-meter 3260B (WK) & DC Bias 3265B(WK).
- Maximum allowable DC current is that which a 35% inductnace reduction from the initial value, or coil temperature to rise by 40°C, whichever is smaller. (Reference ambient temperature 20°C)

#### **ELECTRICAL SPECIFICATIONS**

Properties	Test conditions		Value	Unit	Tol.
Inductance		L	4,7	μH	see Site 2
Q factor		Q			min.
DC-resistance		DCR typ.		mΩ	typ.
DC-resistance		DCR max.	24,7	mΩ	max.
Self-Res. Freq.		SRF		MHz	min.
Test-Freq.			100	KHz	
Rated Current		Irms	4,5	Α	max.
Saturation Current		Isat	3,4	Α	max.

1. This electronic component is meant to be used in general electronic equipment. Before the incorporation of this component into any equipment with higher and more reliable requirements such as aviation, aerospace, submarine, nuclear control, transportation, transportation signal, disaster prevention, medical, public information network, etc. or if there is a possibility of injuries or damages to the human body, Edcon—Components must be informed before the stage of design-in. Evaluation checks for safety have to be performed on each electronic components used in electrical circuits that require high safety and reliability functions.

# SMT SHIELDED POWER INDUCTORS

Part No.: **\$53001-4R7** 

Customer:

DRW: Chang CHKD Young MATL: Chu Chi DATE 29.06.2009
APPD: Pong FINISH Vienna Sheet 1 from 2

Copyright by EDCON-COMPONENTS



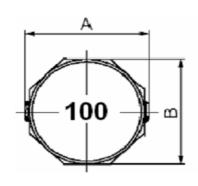




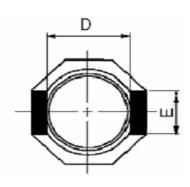


#### **TECHNICAL INFORMATIONS**

### Dimensions ( mm )



C



A 9,00 maxB 8,30 max

C 3,00 maxD 6,30 typ

**E** 4,00 typ

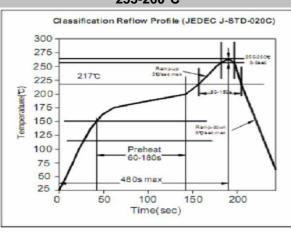
#### **Ordering Information**

Serie and Range				
S53001-4R7				

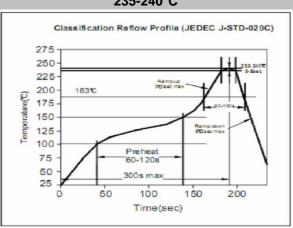
Tolerance	ROHS	Packing	
M	R	TR	

<b>K</b> = 10%	R = ROHS	<b>BU</b> = Bulk Ware
<b>M</b> = 20%	N = non ROHS	TR = Tape Reel

# Soldering Profile for Lead Free Soldering 255-260°C



# Soldering Profile for Lead Free Soldering 235-240°C



1. This electronic component is meant to be used in general electronic equipment. Before the incorporation of this component into any equipment with higher and more reliable requirements such as aviation, aerospace, submarine, nuclear control, transportation, transportation signal, disaster prevention, medical, public information network, etc. or if there is a possibility of injuries or damages to the human body, Edcon —Components must be informed before the stage of design-in. Evaluation checks for safety have to be performed on each electronic components used in electrical circuits that require high safety and reliability

functions.

## SMT SHIELDED POWER INDUCTORS

Part No.: **\$53001-4R7** 

Customer:

DRW: Chang CHKD Young MATL: Chu Chi DATE 29.06.2009
APPD: Pong FINISH Vienna Sheet 2 from 2