



DISCRIPTION

FEATURES

To be high saturation for surface mounting. Surface mount inductor with high current rating. Low resistance to keep power loss minimum.

OPTIONS

Tape & Reel is Standard Tolerance: M=20% is Standard, Tighter Tolerances Available

APPLICATIONS

Excellent as VTR, OA equipment, LCD telecision sets, notebook PC, portable communication equipments, DC/DC converters

PHYSICAL CHARACTERISTICS

- Inductance is measured by LCR-meter 4284A (HP) or equivalent.
- DC Resistance is measured by HP4338B Milliohms Meter or equivalent.
- Rated current is measured by LCR-meter 3260B (WK) & DC Bias 3265B(WK).
- Maximum allowable DC current is that which a 35% inductnace reduction from the initial value, or coil temperature to rise by 40°C, whichever is smaller. (Reference ambient temperature 20°C)

ELECTRICAL SPECIFICATIONS

| Properties | Test conditions | | Value | Unit | Tol. |
|--------------------|-----------------|----------|-------|------|------------|
| Inductance | | L | 47 | μH | see Site 2 |
| Q factor | | Q | | | min. |
| DC-resistance | | DCR typ. | | mΩ | typ. |
| DC-resistance | | DCR max. | 195 | mΩ | max. |
| Self-Res. Freq. | | SRF | | MHz | min. |
| Test-Freq. | | | 100 | KHz | |
| Rated Current | | Irms | 1,30 | Α | max. |
| Saturation Current | | Isat | 1,15 | Α | max. |

| This electronic component is meant to be used in general electronic equipment. Before the incorporation of this component into any equipment with higher and more reliable requirements such as aviation, aerospace, submarine, nuclear control, transportation, transportation signal, disaster prevention, medical, public information network, etc. or if there is a possibility of injuries or damages to the human body, Edcon | | | | | SMT SHIELDED POWER INDUCTORS | | |
|---|-------|------|-------|--------|---------------------------------|-----------|------------|
| -Components must be informed before the stage of design-in. Evaluation checks for safety have to be performed on each electronic components used in electrical circuits that require high safety and reliability | | | | | | Part No.: | S53001-470 |
| functions. | | | | | Customer: | | |
| DRW: | Chang | CHKD | Young | MATL: | Chu Chi | DATE | 29.06.2009 |
| APPD: | Pong | | | FINISH | Vienna | Sheet | 1 from 2 |
| Copyright by EDCON-COMPONENTS | | | | | | | |

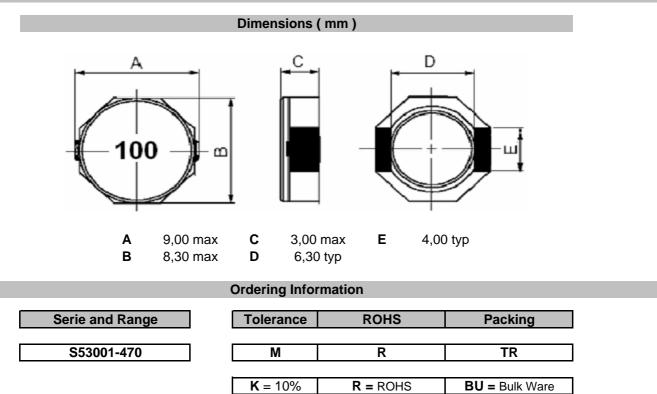
www.edcon-components.com

email: info@edcon-components.com






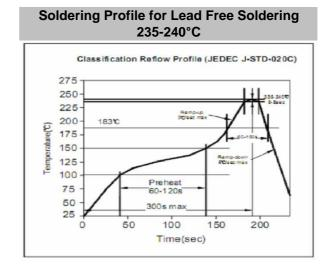
TECHNICAL INFORMATIONS



N = non ROHS

M = 20%





TR = Tape Reel

| This electronic component is meant to be used in general electronic equipment. Before the incorporation of this component into any equipment with higher and more reliable requirements such as aviation, aerospace, submarine, nuclear control, transportation, transportation signal, disaster prevention, medical, public information network, etc. or if there is a possibility of injuries or damages to the human body, Edcon | | | | | | SMT SHIELDED POWER INDUCTORS | | |
|---|-------|------|-------|--------|-----------|---------------------------------|------------|--|
| -Components must be informed before the stage of design-in. Evaluation checks for safety have to be performed on each electronic components used in electrical circuits that require high safety and reliability | | | | | | Part No.: | S53001-470 | |
| functions. | | | | | Customer: | | | |
| DRW: | Chang | CHKD | Young | MATL: | Chu Chi | DATE | 29.06.2009 | |
| APPD: | Pong | | | FINISH | Vienna | Sheet | 2 from 2 | |

www.edcon-components.com

Copyright by EDCON-COMPONENTS

email: info@edcon-components.com