



DISCRIPTION

FEATURES

Low DC resistance and for large currents. Closed magnetic circuit crosstalk. Suitable for and reflow soldering. Available in various sies. Excellent solderability and heat resistance. High realiability.

OPTIONS

Tape & Reel is Standard Tolerance: M=20% is Standard, Tighter Tolerances Available

APPLICATIONS

Excellent as VTR, OA equipment, LCD television sets, notebook PC, portable communication equipments, DC / DC converters

PHYSICAL CHARACTERISTICS

- Inductance is measured by LCR-meter 4284A (HP) or equivalent.
- DC Resistance is measured by HP4338B Milliohms Meter or equivalent.
- Rated current is measured by LCR-meter 3260B (WK) & DC Bias 3265B(WK) at 1,0 KHz / 1,0V.
- Maximum allowable DC current is that which a 30% inductnace reduction from the initial value, or coil temperature to rise by 40°C, whichever is smaller. (Reference ambient temperature 20°C)

ELECTRICAL SPECIFICATIONS

Properties	Test conditions		Value	Unit	Tol.
Inductance		L	4,7	μH	see Site 2
Q factor		Q			min.
DC-resistance		DCR typ.		Ω	typ.
DC-resistance		DCR max.	0,034	Ω	max.
Self-Res. Freq.		SRF		MHz	min.
Test-Freq.			100	KHz	
Rated Current		Irms	2,45	Α	max.
Saturation Current		Isat	1,65	Α	max.

 This electronic component is meant to be used in general electronic equipment. Before the incorporation of this component into any equipment with higher and more reliable requirements such as aviation, aerospace, submarine, nuclear control, transportation, transportation signal, disaster prevention, medical, public information network, etc. or if there is a possibility of injuries or damages to the human body, Edcon 					SMT SHIELDED POWER INDUCTORS		
-Components must be informed before the stage of design-in. Evaluation checks for safety have to be performed on each electronic components used in electrical circuits that require high safety and reliability						Part No.:	S50009-4R7
functions.						Customer:	
DRW:	Chang	CHKD	Young	MATL:	Chu Chi	DATE	29.06.2009
APPD:	Pong			FINISH	Vienna	Sheet	1 from 2
Copyright by EDCON-COMPONENTS							

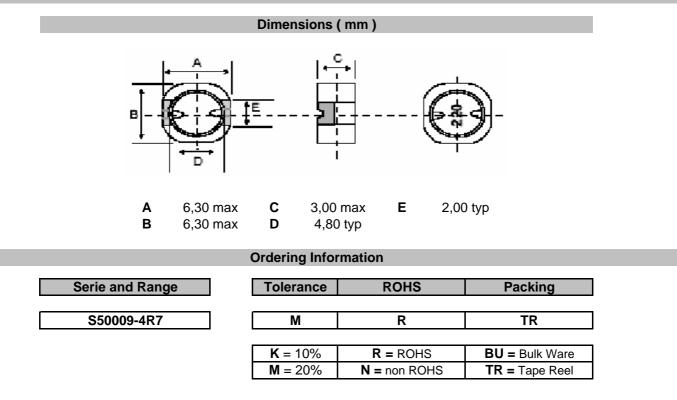
www.edcon-components.com

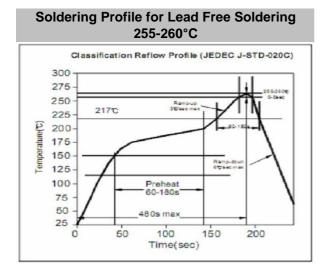
email: info@edcon-components.com

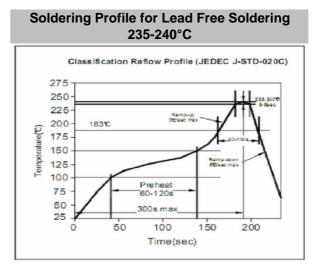




TECHNICAL INFORMATIONS







 This electronic component is meant to be used in general electronic equipment. Before the incorporation of this component into any equipment with higher and more reliable requirements such as aviation, aerospace, submarine, nuclear control, transportation, transportation signal, disaster prevention, medical, public information network, etc. or if there is a possibility of injuries or damages to the human body, Edcon –Components must be informed before the stage of design-in. Evaluation checks for safety have to be performed on each electronic components used in electrical circuits that require high safety and reliability 						SMT SHIELDED POWER INDUCTORS		
						Part No.:	S50009-4R7	
functions.					Customer:			
DRW:	Chang	CHKD	Young	MATL:	Chu Chi	DATE	29.06.2009	
APPD:	Pong			FINISH	Vienna	Sheet	2 from 2	

www.edcon-components.com

Copyright by EDCON-COMPONENTS

email: info@edcon-components.com