



## DISCRIPTION

## **FEATURES**

Low DC resistance and for large currents. Closed magnetic circuit crosstalk. Suitable for and reflow soldering. Available in various sies. Excellent solderability and heat resistance. High realiability.

# **OPTIONS**

Tape & Reel is Standard Tolerance: M=20% is Standard, Tighter Tolerances Available

## **APPLICATIONS**

Excellent as VTR, OA equipment, LCD television sets, notebook PC, portable communication equipments, DC / DC converters

#### PHYSICAL CHARACTERISTICS

- Inductance is measured by LCR-meter 4284A (HP) or equivalent.
- DC Resistance is measured by HP4338B Milliohms Meter or equivalent.
- Rated current is measured by LCR-meter 3260B (WK) & DC Bias 3265B(WK) at 1,0 KHz / 1,0V.
- Maximum allowable DC current is that which a 30% inductnace reduction from the initial value, or coil temperature to rise by 40°C, whichever is smaller. (Reference ambient temperature 20°C)

## ELECTRICAL SPECIFICATIONS

Properties	Test conditions		Value	Unit	Tol.
Inductance		L	3,3	μH	see Site 2
Q factor		Q			min.
DC-resistance		DCR typ.		Ω	typ.
DC-resistance		DCR max.	0,034	Ω	max.
Self-Res. Freq.		SRF		MHz	min.
Test-Freq.			100	KHz	
Rated Current		Irms	2,26	Α	max.
Saturation Current		Isat	2,36	Α	max.

<ol> <li>This electronic component is meant to be used in general electronic equipment. Before the incorporation of this component into any equipment with higher and more reliable requirements such as aviation, aerospace, submarine, nuclear control, transportation, transportation signal, disaster prevention, medical, public information network, etc. or if there is a possibility of injuries or damages to the human body, Edcon –Components must be informed before the stage of design-in. Evaluation checks for safety have to be performed on each electronic components used in electrical circuits that require high safety and reliability</li> </ol>					POWER INDUCTORS			
					Part No.:	S5(	0004-3R3	
functions.					Customer:			
DRW:	Chang	CHKD	Young	MATL:	Chu Chi	DATE		29.06.2009
APPD:	Pong			FINISH	Vienna	Sheet		1 from 2
Copyright by EDCON-COMPONENTS								

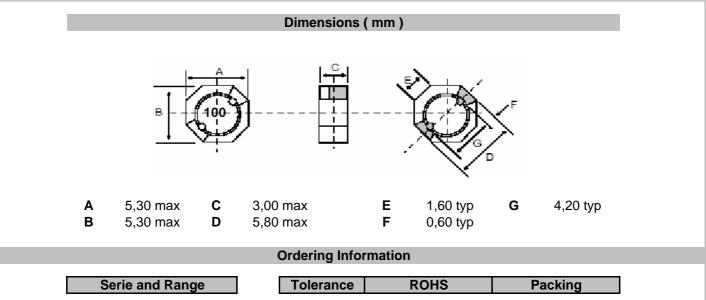
www.edcon-components.com

email: info@edcon-components.com






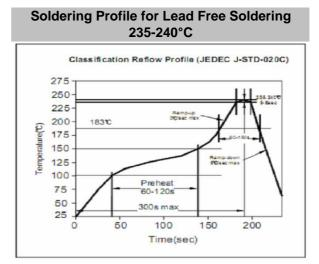
## **TECHNICAL INFORMATIONS**



М	R	TR		
<b>K</b> = 10%	<b>R =</b> ROHS	BU = Bulk Ware		
M = 20%	N = non ROHS	TR = Tape Reel		



S50004-3R3



<ol> <li>This electronic component is meant to be used in general electronic equipment. Before the incorporation of this component into any equipment with higher and more reliable requirements such as aviation, aerospace, submarine, nuclear control, transportation, transportation signal, disaster prevention, medical, public information network, etc. or if there is a possibility of injuries or damages to the human body, Edcon</li> </ol>						SMT SHIELDED POWER INDUCTORS		
-Components must be informed before the stage of design-in. Evaluation checks for safety have to be performed on each electronic components used in electrical circuits that require high safety and reliability					Part No.:	S50004-3R3		
functions.					Customer:			
DRW:	Chang	CHKD	Young	MATL:	Chu Chi	DATE	29.06.2009	
APPD:	Pong			FINISH	Vienna	Sheet	2 from 2	

www.edcon-components.com

Copyright by EDCON-COMPONENTS

email: info@edcon-components.com