







### DISCRIPTION

#### **FEATURES**

To be high saturation for surface mounting. Surface mount inductor with high current rating. Low resistance to keep power loss minimum.

#### **OPTIONS**

Tape & Reel is Standard Tolerance: M=20% is Standard, Tighter Tolerances Available

#### **APPLICATIONS**

Excellent for power line DC-DC conversion applications used in hard disk, notebook computers and other electronic equipment.

## PHYSICAL CHARACTERISTICS

- Inductance is measured by LCR-meter 4284A (HP) or equivalent.
- DC Resistance is measured by HP4338B Milliohms Meter or equivalent.
- Rated current is measured by LCR-meter 3260B (WK) & DC Bias 3265B(WK) at 1,0 KHz / 1,0V.
- Rated current: Value obtained when current flows and the temperature has risem to 30°C or when DC current flows and the initial value of inductance has fallen by 10%, whichever is smaller.
- Operating temperature -55°C ~ +125°C
- All test data is referenced to 25°C ambient

#### **ELECTRICAL SPECIFICATIONS**

Properties	Test conditions		Value	Unit	Tol.
Inductance		L	1,5	mH	see Site 2
Q factor		Q			min.
DC-resistance		DCR typ.		mΩ	typ.
DC-resistance		DCR max.	1730	mΩ	max.
Self-Res. Freq.		SRF		MHz	min.
Test-Freq.			1	KHz	
Rated Current		Irms	0,48	Α	max.
Saturation Current		Isat	0,29	Α	max.

1. This electronic component is meant to be used in general electronic equipment. Before the incorporation SMT POWER of this component into any equipment with higher and more reliable requirements such as aviation, **INDUCTOR** aerospace, submarine, nuclear control, transportation, transportation signal, disaster prevention, medical, public information network, etc. or if there is a possibility of injuries or damages to the human body, Edcon -Components must be informed before the stage of design-in. Evaluation checks for safety have to be Part No.: S49011-152 performed on each electronic components used in electrical circuits that require high safety and reliability functions. Customer: DRW: Chang CHKD MATL: Chu Chi DATE 29.06.2009 Young APPD: **FINISH** Pong Vienna Sheet 1 from 2



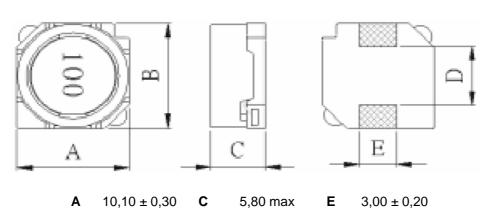






#### **TECHNICAL INFORMATIONS**

### Dimensions ( mm )



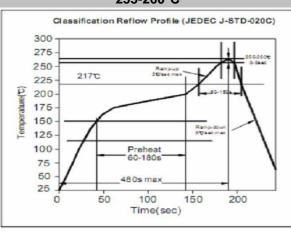
**A**  $10,10 \pm 0,30$  **C** 5,80 max **B**  $10,10 \pm 0,30$  **D** 8,60 typ

#### **Ordering Information**

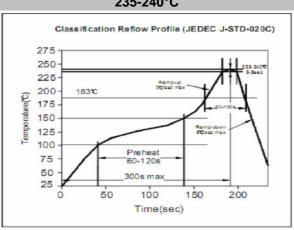
Serie and Range	Tolerance	ROHS	Packing
S49011-152	M	R	TR

<b>K</b> = 10%	R = ROHS	<b>BU</b> = Bulk Ware
<b>M</b> = 20%	N = non ROHS	TR = Tape Reel

# Soldering Profile for Lead Free Soldering 255-260°C



# Soldering Profile for Lead Free Soldering 235-240°C



1. This electronic component is meant to be used in general electronic equipment. Before the incorporation of this component into any equipment with higher and more reliable requirements such as aviation, aerospace, submarine, nuclear control, transportation, transportation signal, disaster prevention, medical, public information network, etc. or if there is a possibility of injuries or damages to the human body, Edcon —Components must be informed before the stage of design-in. Evaluation checks for safety have to be performed on each electronic components used in electrical circuits that require high safety and reliability

functions.

# SMT POWER INDUCTOR

Part No.: **\$49011-152** 

Customer:

DRW: Chang CHKD Young MATL: Chu Chi DATE 29.06.2009
APPD: Pong FINISH Vienna Sheet 2 from 2