



DISCRIPTION

FEATURES

To be high saturation for surface mounting. Surface mount inductor with high current rating. Low resistance to keep power loss minimum.

OPTIONS

Tape & Reel is Standard Tolerance: M=20% is Standard, Tighter Tolerances Available

APPLICATIONS

Excellent for power line DC-DC conversion applications used in hard disk, notebook computers and other electronic equipment.

PHYSICAL CHARACTERISTICS

- Inductance is measured by LCR-meter 4284A (HP) or equivalent.
- DC Resistance is measured by HP4338B Milliohms Meter or equivalent.
- Rated current is measured by LCR-meter 3260B (WK) & DC Bias 3265B(WK) at 1,0 KHz / 1,0V.
- Rated current : Value obtained when current flows and the temperature has risem to 30°C or when DC current flows and the initial value of inductance has fallen by 10%, whichever is smaller.
- Operating temperature -55°C ~ +125°C
- All test data is referenced to 25°C ambient

ELECTRICAL SPECIFICATIONS

Properties	Test conditions		Value	Unit	Tol.
Inductance		L	68	μH	see Site 2
Q factor		Q			min.
DC-resistance		DCR typ.		Ω	typ.
DC-resistance		DCR max.	0,348	Ω	max.
Self-Res. Freq.		SRF		MHz	min.
Test-Freq.			1	KHz	
Rated Current		Irms	0,78	Α	max.
Saturation Current		Isat	0,50	Α	max.

 This electronic component is meant to be used in general electronic equipment. Before the incorporation of this component into any equipment with higher and more reliable requirements such as aviation, aerospace, submarine, nuclear control, transportation, transportation signal, disaster prevention, medical, public information network, etc. or if there is a possibility of injuries or damages to the human body, Edcon 					SMT POWER INDUCTOR			
-Components must be informed before the stage of design-in. Evaluation checks for safety have to be performed on each electronic components used in electrical circuits that require high safety and reliability						Part No.:	S49002-680	
functions.						Customer:		
DRW:	Chang	CHKD	Young	MATL:	Chu Chi	DATE		29.06.2009
APPD:	Pong			FINISH	Vienna	Sheet		1 from 2
Copyright by EDCON-COMPONENTS								

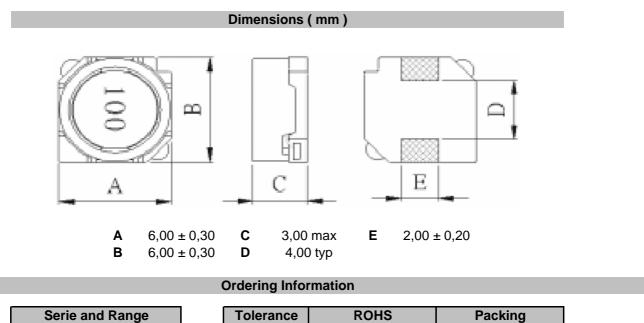
www.edcon-components.com

email: info@edcon-components.com

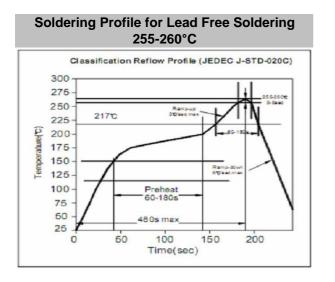


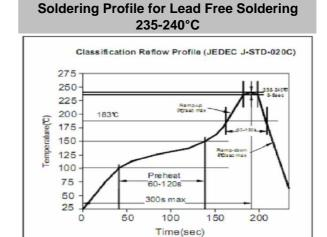


TECHNICAL INFORMATIONS



Serie and Range	[Tolerance	ROHS	OHS Packing		
	-					
S49002-680		М	R	TR		
		K = 10%	R = ROHS	BU = Bulk Ware		
		M = 20%	N = non ROHS	TR = Tape Reel		
	-					





 This electronic component is meant to be used in general electronic equipment. Before the incorporation of this component into any equipment with higher and more reliable requirements such as aviation, aerospace, submarine, nuclear control, transportation, transportation signal, disaster prevention, medical, public information network, etc. or if there is a possibility of injuries or damages to the human body, Edcon 						_	POWER UCTOR
-Components must be informed before the stage of design-in. Evaluation checks for safety have to be performed on each electronic components used in electrical circuits that require high safety and reliability					Part No.:	S49002-680	
functions.					Customer:		
DRW:	Chang	CHKD	Young	MATL:	Chu Chi	DATE	29.06.2009
APPD:	Pong			FINISH	Vienna	Sheet	2 from 2

www.edcon-components.com

Copyright by EDCON-COMPONENTS

email: info@edcon-components.com