







### DISCRIPTION

### **FEATURES**

Low resistance to keep power loss minimum.

#### **OPTIONS**

Tape & Reel is Standard Tolerance: M=20% is Standard, Tighter Tolerances Available

#### **APPLICATIONS**

Excellent as DC-DC Converter used in notebooks computers, PDA and mobile handphones, Step-up or step-down converters, flash memory

### PHYSICAL CHARACTERISTICS

- Inductance measured by LCR Meter HP 4284A
- DC Resistance measured by Milliohm meter HP4338B
- SRF measured by Network analyzer HP 4294/HP4291
- · SRF is for reference only
- △ Temperature = 40°C max at I rms
- △ L/L0A = 10% typical at I sat

### **ELECTRICAL SPECIFICATIONS**

Properties	Test conditions		Value	Unit	Tol.
Inductance		L	2,2	μH	see Site 2
Q factor		Q			min.
DC-resistance		DCR typ.		Ω	typ.
DC-resistance		DCR max.	0,04	Ω	max.
Self-Res. Freq.		SRF	75	MHz	min.
Test-Freq.				KHz	
Rated Current		Irms	2,5	Α	max.
Saturation Current		Isat	6,0	Α	max.

1. This electronic component is meant to be used in general electronic equipment. Before the incorporation of this component into any equipment with higher and more reliable requirements such as aviation, aerospace, submarine, nuclear control, transportation, transportation signal, disaster prevention, medical, public information network, etc. or if there is a possibility of injuries or damages to the human body, Edcon—Components must be informed before the stage of design-in. Evaluation checks for safety have to be performed on each electronic components used in electrical circuits that require high safety and reliability functions.

# SMT SHIELD POWER INDUCTORS

Part No.: **\$45001-2R2** 

Customer:

DRW: Chang CHKD Young MATL: Chu Chi DATE 26.06.2009
APPD: Pong FINISH Vienna Sheet 1 from 2



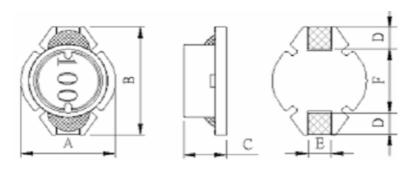






### **TECHNICAL INFORMATIONS**

### Dimensions (mm)



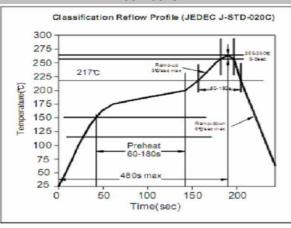
**A**  $8.0 \pm 0.2$  **C**  $5.0 \pm 0.3$  **E**  $2.0 \pm 0.2$  **B**  $10.5 \pm 0.2$  **D**  $2.1 \pm 0.2$  **F**  $6.0 \pm 0.3$ 

#### **Ordering Information**

Serie and Range	Tolerance	ROHS	
S45001-2R2	М	R	

<b>K</b> = 10%	R = ROHS	<b>BU</b> = Bulk Ware
M = 20%	N = non ROHS	TR = Tape Reel

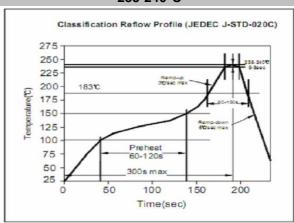
## Soldering Profile for Lead Free Soldering 255-260°C



## Soldering Profile for Lead Free Soldering 235-240°C

**Packing** 

TR



This electronic component is meant to be used in general electronic equipment. Before the incorporation of this component into any equipment with higher and more reliable requirements such as aviation, aerospace, submarine, nuclear control, transportation, transportation signal, disaster prevention, medical, public information network, etc. or if there is a possibility of injuries or damages to the human body, Edcon—Components must be informed before the stage of design-in. Evaluation checks for safety have to be performed on each electronic components used in electrical circuits that require high safety and reliability functions.

# SMT SHIELD POWER INDUCTORS

Part No.: **\$45001-2R2** 

Customer:

DRW: Chang CHKD Young MATL: Chu Chi DATE 26.06.2009
APPD: Pong FINISH Vienna Sheet 2 from 2