







DISCRIPTION

FEATURES

Low profile very effective in space-conscious applications.

Low resistance and high energy storage.

OPTIONS

Tape & Reel is Standard Tolerance: M=20% is Standard, Tighter Tolerances Available

APPLICATIONS

Excellent as DC-DC Converter used in notebooks computers, PDA and mobile hand-phones.

Step-down converters, flash memory.

PHYSICAL CHARACTERISTICS

- Inductance measured by LCR Meter HP 4284A
- DC Resistance measured by Milliohm meter HP4338B
- SRF measured by Network analyzer HP 4294/HP4291
- · SRF is for reference only
- Temperature rise = 40°C max at I rms
- △ _/L0A=10% typical at I sat

ELECTRICAL SPECIFICATIONS

Properties	Test conditions		Value	Unit	Tol.
Inductance		L	33	μH	see Site 2
Q factor		Q			min.
DC-resistance		DCR typ.		Ω	typ.
DC-resistance		DCR max.	0,066	Ω	max.
Self-Res. Freq.		SRF	11	MHz	min.
Test-Freq.			100	KHz	
Rated Current		Irms	3,0	Α	max.
Saturation Current		Isat	5,5	Α	max.

This electronic component is meant to be used in general electronic equipment. Before the incorporation of this component into any equipment with higher and more reliable requirements such as aviation, aerospace, submarine, nuclear control, transportation, transportation signal, disaster prevention, medical, public information network, etc. or if there is a possibility of injuries or damages to the human body, Edcon —Components must be informed before the stage of design-in. Evaluation checks for safety have to be performed on each electronic components used in electrical circuits that require high safety and reliability functions.

C

SMT UNSHIELDED POWER INDUCTORS

Part No.: **\$41005-330**

Customer:

DRW: Chang CHKD Young MATL: Chu Chi DATE 26.06.2009

APPD: Pong FINISH Vienna Sheet 1 from 2



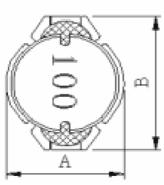


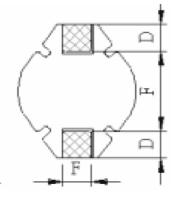




TECHNICAL INFORMATIONS

Dimensions (mm)





A $15,00 \pm 0,2$ **B** $18,40 \pm 0,2$

C $7,00 \pm 0,3$ **D** $2,40 \pm 0,2$

E $2,20 \pm 0,2$ *F* $13,30 \pm 0,3$

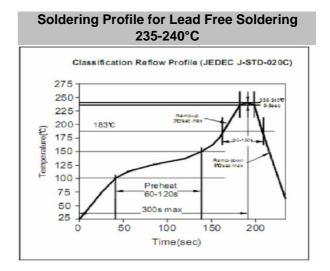
Ordering Information

Serie and Range		
S41005-330		

Tolerance	ROHS	Packing	
M	R	TR	

K = 10%	R = ROHS	BU = Bulk Ware
M = 20%	N = non ROHS	TR = Tape Reel

Soldering Profile for Lead Free Soldering 255-260°C Classification Reflow Profile (JEDEC J-STD-020C) 300 275 250 2170 225 Temperature(C) 200 175 150 125 100 75 50 25 100 200 50 150 Time(sec)



This electronic component is meant to be used in general electronic equipment. Before the incorporation of this component into any equipment with higher and more reliable requirements such as aviation, aerospace, submarine, nuclear control, transportation, transportation signal, disaster prevention, medical, public information network, etc. or if there is a possibility of injuries or damages to the human body, Edcon—Components must be informed before the stage of design-in. Evaluation checks for safety have to be performed on each electronic components used in electrical circuits that require high safety and reliability functions.

SMT UNSHIELDED POWER INDUCTORS

Part No.: **\$41005-330**

Customer:

DRW: Chang CHKD Young MATL: Chu Chi DATE 26.06.2009
APPD: Pong FINISH Vienna Sheet 2 from 2