



DISCRIPTION

FEATURES

Low profile very effective in space-conscious applications. Low resistance and high energy storage.

OPTIONS

Tape & Reel is Standard Tolerance: M=20% is Standard, Tighter Tolerances Available

APPLICATIONS

Excellent as DC-DC Converter used in notebooks computers, PDA and mobile hand-phones. Step-down converters, flash memory.

PHYSICAL CHARACTERISTICS

- Inductance measured by LCR Meter HP 4284A
- DC Resistance measured by Milliohm meter HP4338B
- SRF measured by Network analyzer HP 4294/HP4291
- SRF is for reference only
- Temperature rise = 40°C max at I rms
- △ _/L0A=10% typical at I sat

ELECTRICAL SPECIFICATIONS

| Properties | Test conditions | | Value | Unit | Tol. |
|--------------------|-----------------|----------|-------|------|------------|
| Inductance | | L | 15 | μH | see Site 2 |
| Q factor | | Q | | | min. |
| DC-resistance | | DCR typ. | | Ω | typ. |
| DC-resistance | | DCR max. | 0,05 | Ω | max. |
| Self-Res. Freq. | | SRF | 14 | MHz | min. |
| Test-Freq. | | | 100 | KHz | |
| Rated Current | | Irms | 3,20 | A | max. |
| Saturation Current | | Isat | 5,80 | Α | max. |

| This electronic component is meant to be used in general electronic equipment. Before the incorporation of this component into any equipment with higher and more reliable requirements such as aviation, aerospace, submarine, nuclear control, transportation, transportation signal, disaster prevention, medical, public information network, etc. or if there is a possibility of injuries or damages to the human body, Edcon | | | | | | POWER INDUCTORS | | |
|---------------------------------------------------------------------------------------------------------------------------------------------------------------------------------------------------------------------------------------------------------------------------------------------------------------------------------------------------------------------------------------------------------------------------------------------------------|-------|------|-------|--------|---------|-----------------|----|------------|
| -Components must be informed before the stage of design-in. Evaluation checks for safety have to be performed on each electronic components used in electrical circuits that require high safety and reliability | | | | | | Part No.: | S4 | 1004-150 |
| functions. | | | | | | Customer: | | |
| DRW: | Chang | CHKD | Young | MATL: | Chu Chi | DATE | | 26.06.2009 |
| APPD: | Pong | | | FINISH | Vienna | Sheet | | 1 from 2 |

Copyright by EDCON-COMPONENTS

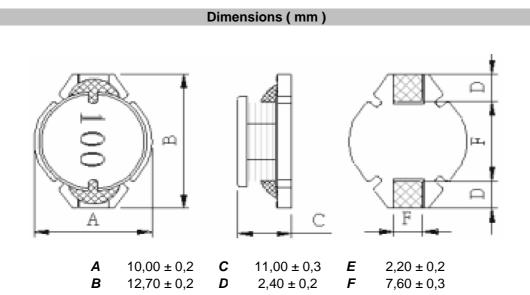
www.edcon-components.com

email: info@edcon-components.com





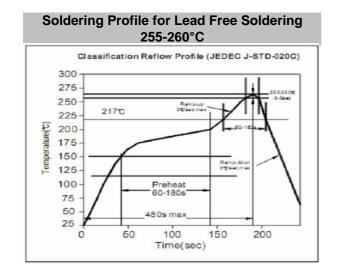
TECHNICAL INFORMATIONS

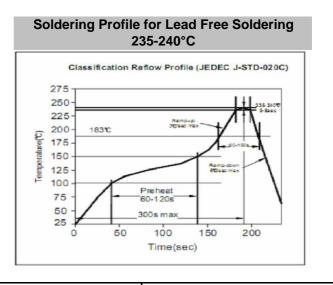


Ordering Information

Serie and Range S41004-150

| Tolerance | ROHS | Packing | | | |
|----------------|-----------------|----------------|--|--|--|
| | | | | | |
| М | R | TR | | | |
| | | | | | |
| K = 10% | R = ROHS | BU = Bulk Ware | | | |
| M = 20% | N = non ROHS | TR = Tape Reel | | | |





| This electronic component is meant to be used in general electronic equipment. Before the incorporation of this component into any equipment with higher and more reliable requirements such as aviation, aerospace, submarine, nuclear control, transportation, transportation signal, disaster prevention, medical, public information network, etc. or if there is a possibility of injuries or damages to the human body, Edcon | | | | | | SMT UNSHIELDED POWER INDUCTORS | | | |
|---------------------------------------------------------------------------------------------------------------------------------------------------------------------------------------------------------------------------------------------------------------------------------------------------------------------------------------------------------------------------------------------------------------------------------------------------------|-------|------|-------|--------|-----------|-----------------------------------|----------|------------|--|
| –Components must be informed before the stage of design-in. Evaluation checks for safety have to be performed on each electronic components used in electrical circuits that require high safety and reliability | | | | | Part No.: | S4 | 1004-150 | | |
| functions. | | | | | Customer: | | | | |
| DRW: | Chang | CHKD | Young | MATL: | Chu Chi | DATE | | 26.06.2009 | |
| APPD: | Pong | | | FINISH | Vienna | Sheet | | 2 from 2 | |

www.edcon-components.com

Copyright by EDCON-COMPONENTS

email: info@edcon-components.com