



## DISCRIPTION

# **FEATURES**

Low profile very effective in space-conscious applications. Low resistance and high energy storage.

# **OPTIONS**

Tape & Reel is Standard Tolerance: M=20% is Standard, Tighter Tolerances Available

### **APPLICATIONS**

Excellent as DC-DC Converter used in notebooks computers, PDA and mobile hand-phones. Step-down converters, flash memory.

#### PHYSICAL CHARACTERISTICS

- Inductance measured by LCR Meter HP 4284A
- DC Resistance measured by Milliohm meter HP4338B
- SRF measured by Network analyzer HP 4294/HP4291
- SRF is for reference only
- Temperature rise = 40°C max at I rms
- △ \_/L0A=10% typical at I sat

#### **ELECTRICAL SPECIFICATIONS**

Properties	Test conditions		Value	Unit	Tol.
Inductance		L	15	μH	see Site 2
Q factor		Q			min.
DC-resistance		DCR typ.		Ω	typ.
DC-resistance		DCR max.	0,08	Ω	max.
Self-Res. Freq.		SRF	20	MHz	min.
Test-Freq.			100	KHz	
Rated Current		Irms	2,1	Α	max.
Saturation Current		Isat	3,0	Α	max.

<ol> <li>This electronic component is meant to be used in general electronic equipment. Before the incorporation of this component into any equipment with higher and more reliable requirements such as aviation, aerospace, submarine, nuclear control, transportation, transportation signal, disaster prevention, medical, public information network, etc. or if there is a possibility of injuries or damages to the human body, Edcon</li> </ol>						SMT UNSHIELDED POWER INDUCTORS		
-Components must be informed before the stage of design-in. Evaluation checks for safety have to be performed on each electronic components used in electrical circuits that require high safety and reliability					Part No.:	S41001-150		
functions.						Customer:		
DRW:	Chang	CHKD	Young	MATL:	Chu Chi	DATE	26.06.2009	
APPD:	Pong			FINISH	Vienna	Sheet	1 from 2	

#### Copyright by EDCON-COMPONENTS

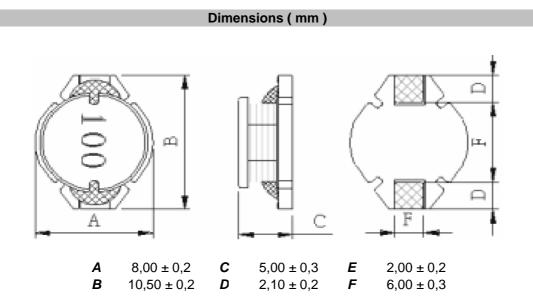
www.edcon-components.com

email: info@edcon-components.com






## **TECHNICAL INFORMATIONS**




**Ordering Information** 

Serie and Range S41001-150

Tolerance	ROHS	Packing		
М	R	TR		
<b>K</b> = 10%	<b>R =</b> ROHS	BU = Bulk Ware		
<b>M</b> = 20%	N = non ROHS	TR = Tape Reel		





performed on each electronic components used in electrical circuits that require high safety and reliability functions.       Tarrive       S4 1001-130         DRW:       Chang       CHKD       Young       MATL:       Chu Chi       DATE       26.06.2009	<ol> <li>This electronic component is meant to be used in general electronic equipment. Before the incorporation of this component into any equipment with higher and more reliable requirements such as aviation, aerospace, submarine, nuclear control, transportation, transportation signal, disaster prevention, medical, public information network, etc. or if there is a possibility of injuries or damages to the human body, Edcon –Components must be informed before the stage of design-in. Evaluation checks for safety have to be performed on each electronic components used in electrical circuits that require high safety and reliability</li> </ol>						POWER INDUCTORS		
functions.     Customer:       DRW:     Chang     CHKD     Young     MATL:     Chu Chi     DATE     26.06.2009							Part No.:	S41001-150	
						Customer:			
APPD: Pong FINISH Vienna Sheet 2 from 2	DRW:	Chang	CHKD	Young	MATL:	Chu Chi	DATE	26.06.2009	
	APPD:	Pong			FINISH	Vienna	Sheet	2 from 2	

www.edcon-components.com

Copyright by EDCON-COMPONENTS

email: info@edcon-components.com