



DISCRIPTION

FEATURES

To be high saturation for surface mounting. Surface mount inductor with high current rating. Low resistance to keep power loss minimum.

OPTIONS

Tape & Reel is Standard Tolerance: M=20% is Standard, Tighter Tolerances Available

APPLICATIONS

LCD driving circuits (DC-DC converters) such as notebook-sized personal computers, portable terminal equipment, game units.

PHYSICAL CHARACTERISTICS

- Inductance is measured by LCR-meter 4284A (HP) or equivalent.
- DC Resistance is measured by HP4338B Milliohms Meter or equivalent.
- Rated current is measured by LCR-meter 3260B (WK) & DC Bias 3265B(WK).
- Rated current : Value obtained when current flows and the temperature has risen to 40°C or when DC current flows and the initial value of insuctance has fallen by 35%, whichever is smaller.
- Operating temperature -55°C ~ +125°C
- All test data is referenced to 25°C ambient

ELECTRICAL SPECIFICATIONS

| Properties | Test conditions | | Value | Unit | Tol. |
|--------------------|-----------------|----------|-------|------|------------|
| Inductance | | L | 180 | μH | see Site 2 |
| Q factor | | Q | | | min. |
| DC-resistance | | DCR typ. | | Ω | typ. |
| DC-resistance | | DCR max. | 1,54 | Ω | max. |
| Self-Res. Freq. | | SRF | | MHz | min. |
| Test-Freq. | | | 100 | KHz | |
| Rated Current | | IDC | 0,22 | Α | max. |
| Saturation Current | | Isat | | Α | max. |

| of this compo aerospace, subn public informatio | component is mea onent into any equi narine, nuclear cor n network, etc. or i | POWER INDUCTOR | | | | | |
|---|--|----------------|-------|--------|---------|-----------|------------|
| -Components must be informed before the stage of design-in. Evaluation checks for safety have to be | | | | | | Part No.: | S26013-181 |
| performed on each electronic components used in electrical circuits that require high safety and reliability functions. | | | | | | Customer: | |
| DRW: | Chang | CHKD | Young | MATL: | Chu Chi | DATE | 29.06.2009 |
| APPD: | Pong | | | FINISH | Vienna | Sheet | 1 from 2 |

Copyright by EDCON-COMPONENTS

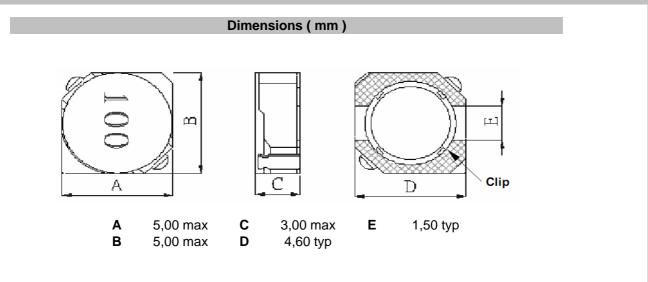
www.edcon-components.com

email: info@edcon-components.com





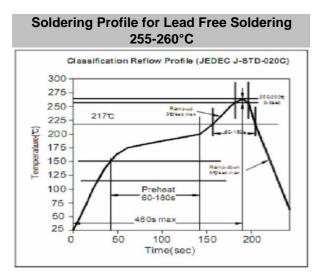
TECHNICAL INFORMATIONS

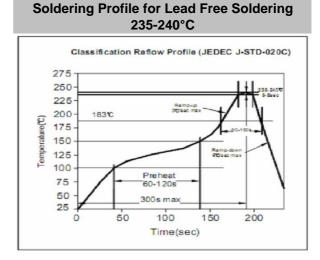


Ordering Information

| Serie and Range |
|-----------------|
| |
| S26013-181 |

| Tolerance | ROHS | Packing | | |
|----------------|-----------------|----------------|--|--|
| | | | | |
| М | R | TR | | |
| | | | | |
| K = 10% | R = ROHS | BU = Bulk Ware | | |
| M = 20% | N = non ROHS | TR = Tape Reel | | |





| This electronic component is meant to be used in general electronic equipment. Before the incorporation of this component into any equipment with higher and more reliable requirements such as aviation, aerospace, submarine, nuclear control, transportation, transportation signal, disaster prevention, medical, public information network, etc. or if there is a possibility of injuries or damages to the human body, Edcon –Components must be informed before the stage of design-in. Evaluation checks for safety have to be performed on each electronic components used in electrical circuits that require high safety and reliability | | | | | | SMT SHIELDED POWER INDUCTOR | | |
|--|-------|-------|------|-------|--------|--------------------------------|------------|------------|
| | | | | | | Part No.: | S26013-181 | |
| functions. | | | | | | Customer: | | |
| | DRW: | Chang | CHKD | Young | MATL: | Chu Chi | DATE | 29.06.2009 |
| | APPD: | Pong | | | FINISH | Vienna | Sheet | 2 from 2 |

www.edcon-components.con

Copyright by EDCON-COMPONENTS

email: info@edcon-components.com