







## DISCRIPTION

# **FEATURES**

To be high saturation for surface mounting.

Excellent solderability and high heat resistance.

Excellent terminal strength construction.

Packed in embossed carrier tape and can be used by automatic mounting.

### **OPTIONS**

Tape & Reel is Standard
Bulk Packing Available for smaller quantites
Tolerance: M=20% is Standard

### **APPLICATIONS**

VTR
OA equipment
LCD television sets
notebook PC
portable communication equipments
DC / DC converters

### PHYSICAL CHARACTERISTICS

- Inductance measured by LCR Meter HP4284A / HP4286A
- DC Resistance measured by Milliohm meter HP4338B
- Rated DC Current: This indicates the value of when the inductance is 20% lower than its initial value at DC superimopsition or DC current when at t=40°C, whichever is lower. (Ta=20°C), Test Condition: 1.0KHz/1.0V at WK3260B LCR Meter and WK3265B DC bias.

## **ELECTRICAL SPECIFICATIONS**

Properties	Test conditions		Value	Unit	Tol.
Inductance		L	8,2	μH	see Site 2
Q factor		Q			min.
DC-resistance		DCR typ.		Ω	typ.
DC-resistance		DCR max.	0,05	Ω	max.
Self-Res. Freq.		SRF	7,960	Mhz	min.
Test-Freq.				Mhz	
Rated Current		IDC	2,95	Α	max.
Saturation Current		Isat		Α	typ.

1. This electronic component is meant to be used in general electronic equipment. Before the incorporation SMT Unshielded of this component into any equipment with higher and more reliable requirements such as aviation, Power Inductor aerospace, submarine, nuclear control, transportation, transportation signal, disaster prevention, medical, public information network, etc. or if there is a possibility of injuries or damages to the human body, Edcon -Components must be informed before the stage of design-in. Evaluation checks for safety have to be Part No.: S19009-8R2 performed on each electronic components used in electrical circuits that require high safety and reliability functions. Customer: DRW: Chang CHKD Young MATL: Chu Chi DATE 17.06.2009 APPD: **FINISH** Vienna 1 from 2 Pong Sheet



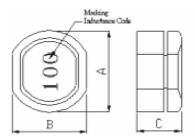


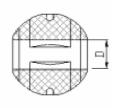




# **TECHNICAL INFORMATIONS**

### Dimensions ( mm )





**A**  $12,50 \pm 0,50$  **B**  $11,50 \pm 0,50$  **C** 5,90 max. **D** 4,00 typ.

## **Ordering Information**

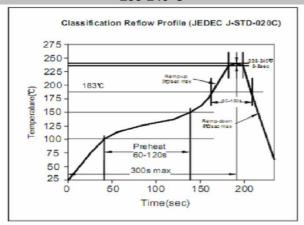
M = 20%

Serie and Range				
S19009-8R2				

Tolerance	ROHS	Packing		
M	R	TR		
<b>K</b> = 10%	R = ROHS	<b>BU</b> = Bulk Ware		

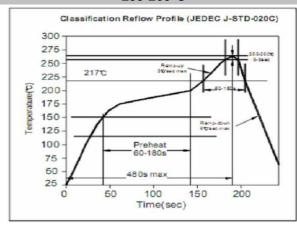
N = non ROHS

# Soldering Profile for Lead Free Soldering 235-240°C



# Soldering Profile for Lead Free Soldering 255-260°C

TR = Tape Reel



1. This electronic component is meant to be used in general electronic equipment. Before the incorporation of this component into any equipment with higher and more reliable requirements such as aviation, aerospace, submarine, nuclear control, transportation, transportation signal, disaster prevention, medical, public information network, etc. or if there is a possibility of injuries or damages to the human body, Edcon —Components must be informed before the stage of design-in. Evaluation checks for safety have to be performed on each electronic components used in electrical circuits that require high safety and reliability

functions.

Part No.:

S19009-8R2

Customer:

DRW: Chang CHKD Young MATL: Chu Chi DATE 17.06.2009
APPD: Pong FINISH Vienna Sheet 2 from 2

SMT Unshielded

**Power Inductor**