



## DISCRIPTION

# **FEATURES**

To be high saturation for surface mounting. Excellent solderability and high heat resistance. Excellent terminal strength construction. Packed in embossed carrier tape and can be used by automatic mounting.

# **OPTIONS**

Tape & Reel is Standard Bulk Packing Available for smaller quantites Tolerance: M=20% is Standard

## **APPLICATIONS**

VTR OA equipment LCD television sets notebook PC portable communication equipments DC / DC converters

## PHYSICAL CHARACTERISTICS

- Inductance measured by LCR Meter HP4284A / HP4286A
- DC Resistance measured by Milliohm meter HP4338B
- Rated DC Current : This indicates the value of when the inductance is 20% lower than its initial value at DC superimopsition or DC current when at t=40°C, whichever is lower. (Ta=20°C), Test Condition: 1.0KHz/1.0V at WK3260B LCR Meter and WK3265B DC bias.

## ELECTRICAL SPECIFICATIONS

Properties	Test conditions		Value	Unit	Tol.
Inductance		L	68	μH	see Site 2
Q factor		Q			min.
DC-resistance		DCR typ.		Ω	typ.
DC-resistance		DCR max.	0,21	Ω	max.
Self-Res. Freq.		SRF	2,520	Mhz	min.
Test-Freq.				Mhz	
Rated Current		IDC	0,85	Α	max.
Saturation Current		Isat		Α	typ.

<ol> <li>This electronic component is meant to be used in general electronic equipment. Before the incorporation of this component into any equipment with higher and more reliable requirements such as aviation, aerospace, submarine, nuclear control, transportation, transportation signal, disaster prevention, medical, public information network, etc. or if there is a possibility of injuries or damages to the human body, Edcon</li> </ol>					SMT Unshielded Power Inductor		
-Components must be informed before the stage of design-in. Evaluation checks for safety have to be performed on each electronic components used in electrical circuits that require high safety and reliability					Part No.:	S19008-680	
functions.					Customer:		
DRW:	Chang	CHKD	Young	MATL:	Chu Chi	DATE	17.06.2009
APPD:	Pong			FINISH	Vienna	Sheet	1 from 2
Copyright by EDCON-COMPONENTS							

email: info@edcon-components.com

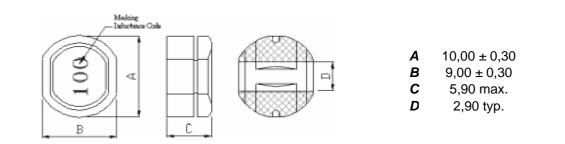
www.edcon-components.com





#### **TECHNICAL INFORMATIONS**

#### Dimensions (mm)

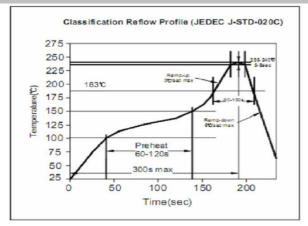


#### **Ordering Information**

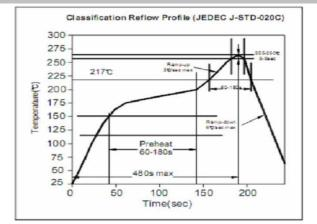
S19008-680

Tolerance	ROHS	Packing		
М	R	TR		
<b>K</b> = 10%	<b>R =</b> ROHS	BU = Bulk Ware		
<b>M</b> = 20%	N = non ROHS	<b>TR =</b> Tape Reel		

#### Soldering Profile for Lead Free Soldering 235-240°C



# Soldering Profile for Lead Free Soldering 255-260°C



<ol> <li>This electronic component is meant to be used in general electronic equipment. Before the incorporation of this component into any equipment with higher and more reliable requirements such as aviation, aerospace, submarine, nuclear control, transportation, transportation signal, disaster prevention, medical, public information network, etc. or if there is a possibility of injuries or damages to the human body, Edcon</li> </ol>					SMT Unshielded Power Inductor		
-Components must be informed before the stage of design-in. Evaluation checks for safety have to be performed on each electronic components used in electrical circuits that require high safety and reliability					Part No.:	S19008-680	
functions.					Customer:		
DRW:	Chang	CHKD	Young	MATL:	Chu Chi	DATE	17.06.2009
APPD:	Pong			FINISH	Vienna	Sheet	2 from 2
Copyright by EDCON-COMPONENTS							

www.edcon-components.com

email: info@edcon-components.com