



DISCRIPTION

FEATURES

To be high saturation for surface mounting. Excellent solderability and high heat resistance. Excellent terminal strength construction. Packed in embossed carrier tape and can be used by automatic mounting.

OPTIONS

Tape & Reel is Standard Bulk Packing Available for smaller quantites Tolerance: M=20% is Standard

APPLICATIONS

VTR OA equipment LCD television sets notebook PC portable communication equipments DC / DC converters

PHYSICAL CHARACTERISTICS

- Inductance measured by LCR Meter HP4284A / HP4286A
- DC Resistance measured by Milliohm meter HP4338B
- Rated DC Current : This indicates the value of when the inductance is 20% lower than its initial value at DC superimopsition or DC current when at t=40°C, whichever is lower. (Ta=20°C), Test Condition: 1.0KHz/1.0V at WK3260B LCR Meter and WK3265B DC bias.

ELECTRICAL SPECIFICATIONS

Properties	Test conditions		Value	Unit	Tol.
Inductance		L	10	μH	see Site 2
Q factor		Q			min.
DC-resistance		DCR typ.		Ω	typ.
DC-resistance		DCR max.	0,15	Ω	max.
Self-Res. Freq.		SRF	2,52	Mhz	min.
Test-Freq.				Mhz	
Rated Current		IDC	0,54	Α	max.
Saturation Current		Isat		Α	typ.

 This electronic component is meant to be used in general electronic equipment. Before the incorporation of this component into any equipment with higher and more reliable requirements such as aviation, aerospace, submarine, nuclear control, transportation, transportation signal, disaster prevention, medical, public information network, etc. or if there is a possibility of injuries or damages to the human body, Edcon 						SMT Unshielded Power Inductor		
-Components must be informed before the stage of design-in. Evaluation checks for safety have to be						Part No.:	S19005-10)0
performed on each electronic components used in electrical circuits that require high safety and reliability functions.						Customer:		
DRW:	Chang	CHKD	Young	MATL:	Chu Chi	DATE	17.06.2	009
APPD:	Pong			FINISH	Vienna	Sheet	1 from	۱2

Copyright by EDCON-COMPONENTS

www.edcon-components.com

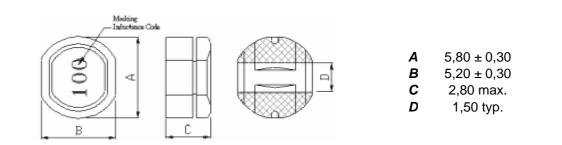
email: info@edcon-components.com





TECHNICAL INFORMATIONS

Dimensions (mm)

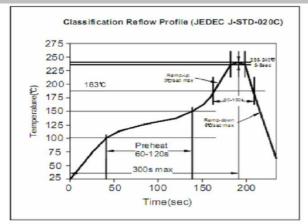


Ordering Information

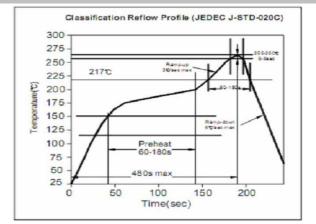
S19005-100

Tolerance	ROHS	Packing		
М	R	TR		
K = 10%	R = ROHS	BU = Bulk Ware		
M = 20%	N = non ROHS	TR = Tape Reel		

Soldering Profile for Lead Free Soldering 235-240°C



Soldering Profile for Lead Free Soldering 255-260°C



 This electronic component is meant to be used in general electronic equipment. Before the incorporation of this component into any equipment with higher and more reliable requirements such as aviation, aerospace, submarine, nuclear control, transportation, transportation signal, disaster prevention, medical, public information network, etc. or if there is a possibility of injuries or damages to the human body, Edcon 						SMT Unshielded Power Inductor		
-Components must be informed before the stage of design-in. Evaluation checks for safety have to be performed on each electronic components used in electrical circuits that require high safety and reliability					Part No.:	S19005-100		
functions.					Customer:			
DRW:	Chang	CHKD	Young	MATL:	Chu Chi	DATE	17.06.2009	
APPD:	Pong			FINISH	Vienna	Sheet	2 from 2	
Copyright by EDCON-COMPONENTS								

www.edcon-components.com

email: info@edcon-components.com