







# DISCRIPTION

#### **FEATURES**

Excellent solderability and high heat resistance.

Excellent terminal stregth construction.

Packed in embossed carrier tape and can be used by automatic mountic machine.

#### **OPTIONS**

Tape & Reel is Standard
Bulk Packing Available for smaller quantites
Tolerance: M=20% is Standard

#### **APPLICATIONS**

VCR
OA equipment
LCD televison set notebook
DC to DC converters
DC to AC inverters

# PHYSICAL CHARACTERISTICS

- Inductance is measured by LCR-meter 4284A/4286A (HP) or equivalent
- DC Resistance is measured by HP4338B Milliohms Meter or equivalent
- Rated current is measured by LCR-meter 3260B (WK) & DC Bias 3265B(WK) at 1.0KHz/1.0V
- Maximum allowable DC current is that which causes a 10% inductance reduction from the initial value, or coil temperature to rise by 40°C, whichever is smaller. (Reference ambient temperature 20°C).
- Operating temperature -55°C ~ +125°C
- · All test data is referenced to 25°C ambient

# **ELECTRICAL SPECIFICATIONS**

Properties	Test conditions		Value	Unit	Tol.
Inductance		L	470	μH	see Site 2
Q factor		Q			min.
DC-resistance		DCR typ.		Ω	typ.
DC-resistance		DCR max.	6,80	Ω	max.
Self-Res. Freq.		SRF		MHz	min.
Test-Freq.			0,001	MHz	
Rated Current		IDC	0,21	Α	max.
Saturation Current		Isat		Α	typ.

HIGH CURRENT 1. This electronic component is meant to be used in general electronic equipment. Before the incorporation SMT POWER of this component into any equipment with higher and more reliable requirements such as aviation, aerospace, submarine, nuclear control, transportation, transportation signal, disaster prevention, medical, **INDUCTOR** public information network, etc. or if there is a possibility of injuries or damages to the human body, Edcon -Components must be informed before the stage of design-in. Evaluation checks for safety have to be Part No .: S18015-471 performed on each electronic components used in electrical circuits that require high safety and reliability functions. Customer: DRW: Chang CHKD Young MATL: Chu Chi DATE 15.06.2009 APPD: **FINISH** Vienna 1 from 2 Pong Sheet



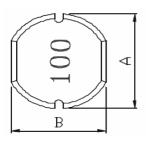


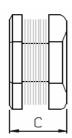


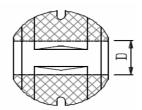


# **TECHNICAL INFORMATIONS**

### Dimensions ( mm )







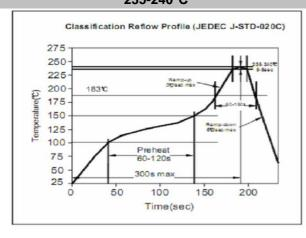
A  $4,5 \pm 0,3$ B  $4,0 \pm 0,3$ C  $3,2 \pm 0,3$ D 1,2 typ.

#### **Ordering Information**

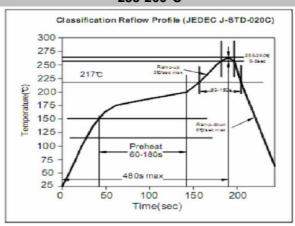
Serie and Range				
S18015-471				

Tolerance	ROHS	Packing	
M	R	TR	
<b>K</b> = 10%	R = ROHS	<b>BU</b> = Bulk Ware	
M = 20%	N = non ROHS	TR = Tape Reel	

# Soldering Profile for Lead Free Soldering 235-240°C



# Soldering Profile for Lead Free Soldering 255-260°C



1. This electronic component is meant to be used in general electronic equipment. Before the incorporation of this component into any equipment with higher and more reliable requirements such as aviation, aerospace, submarine, nuclear control, transportation, transportation signal, disaster prevention, medical, public information network, etc. or if there is a possibility of injuries or damages to the human body, Edcon—Components must be informed before the stage of design-in. Evaluation checks for safety have to be performed on each electronic components used in electrical circuits that require high safety and reliability

functions.

# HIGH CURRENT SMT POWER INDUCTOR

Part No.: **\$18015-471** 

Customer:

DRW: Chang CHKD Young MATL: Chu Chi DATE 15.06.2009

APPD: Pong FINISH Vienna Sheet 2 from 2