









DISCRIPTION

FEATURES

Low profile very effective in spaceconscious applications.

Low resistance and high energy storge.

Flat top for reliable surface mounting.

Robust temperature deflection
pervents damage during solder reflow.

OPTIONS

Tape & Reel is Standard
Bulk Packing Available for smaller quantites
Tolerance: M=20% is Standard

APPLICATIONS

DC-DC Converter
Notebook
PDA
Mobile Hand-Phone
Step-down Converters
Flash Memory

PHYSICAL CHARACTERISTICS

- Inductance tested at 100 kHz, 0,1 Vrms, 0 Adc at 4284A (HP) LCR meter or equivalent.
- Isat : DC current at which the inductance drops 10% (typ) from its value without current.
- Irms: Average current for 15°C temperature rise from 25°C ambient.
- Operating temperature range -40°C ~ +85°C.
- Electrical specifications at 25°C.

ELECTRICAL SPECIFICATIONS

Properties	Test conditions		Value	Unit	Tol.
Inductance		L	1,0	mH	see Site 2
Q factor		Q			min.
DC-resistance		DCR typ.		Ω	typ.
DC-resistance		DCR max.	1,8	Ω	max.
Self-Res. Freq.		SRF	2,0	Mhz	min.
Test-Freq.				Mhz	
Rated Current		Irms	0,56	mA	max.
Saturation Current		Isat	1,00	mA	typ.

1. This electronic component is meant to be used in general electronic equipment. Before the incorporation SMT Unshielded of this component into any equipment with higher and more reliable requirements such as aviation, **Power Inductor** aerospace, submarine, nuclear control, transportation, transportation signal, disaster prevention, medical, public information network, etc. or if there is a possibility of injuries or damages to the human body, Edcon -Components must be informed before the stage of design-in. Evaluation checks for safety have to be Part No.: S16007-102 performed on each electronic components used in electrical circuits that require high safety and reliability functions. Customer: DRW: Chang CHKD Young MATL: Chu Chi DATE 11.06.2009 APPD: **FINISH** Vienna Pong Sheet 1 from 2





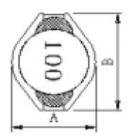


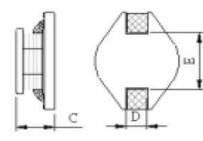




TECHNICAL INFORMATIONS

Dimensions (mm)





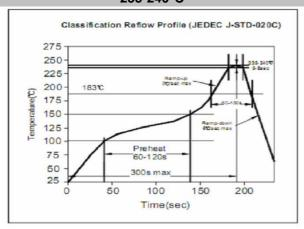
A 15,24 max
 B 18,54 max
 C 7,51 max
 D 2,54 ± 0,20
 E 12,7 ± 0,20

Ordering Information

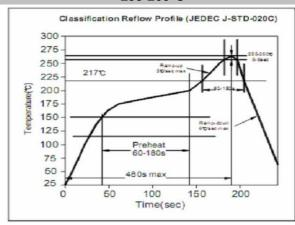
Serie and Range			
S16007-102			

Tolerance ROHS		Packing		
T	_			
M R		TR		
M = 20%	R = ROHS	BU = Bulk Ware		
	N = non ROHS	TR = Tape Reel		

Soldering Profile for Lead Free Soldering 235-240°C



Soldering Profile for Lead Free Soldering 255-260°C



1. This electronic component is meant to be used in general electronic equipment. Before the incorporation of this component into any equipment with higher and more reliable requirements such as aviation, aerospace, submarine, nuclear control, transportation, transportation signal, disaster prevention, medical, public information network, etc. or if there is a possibility of injuries or damages to the human body, Edcon —Components must be informed before the stage of design-in. Evaluation checks for safety have to be

performed on each electronic components used in electrical circuits that require high safety and reliability functions.

SMT Unshielded Power Inductor

Part No.: **\$16007-102**

Customer:

DRW:	Chang	CHKD	Young	MATL:	Chu Chi	DATE	11.06.2009
APPD:	Pong			FINISH	Vienna	Sheet	2 from 2